AFRICA TRAINING INSTITUTE

STEERING COMMITTEE REPORT FY23



MESSAGE FROM THE DIRECTOR



Sukhwinder Singh Director

In the decade since ATI opened in 2013, the Institute's training has grown rapidly to serve all countries across sub-Saharan Africa. ATI alumni exceed 7000 officials across the continent who have availed of over 230 courses in a wide and broadening range of macroeconomic and

financial topics. During this time, the Center has innovated with virtual and hybrid training delivery modalities, is able to deliver in the continent's three main languages and is moving into providing technical assistance on macroeconomic frameworks.

The context for the Center's work—reaffirming its critical relevance—was the most difficult macroeconomic situation for decades. Successive shocks—COVID, Russia's war in Ukraine and the resulting energy and food price shocks, and tightening financing conditions—have resulted in double digit inflation, high and sharply rising debt levels, the erosion of fiscal space, and large exchange rate depreciations in many countries. The cost-of-living crisis means a third of the population in Sub-Saharan Africa was living below the poverty line and 132 million people were acutely food insecure in 2022. Growth in FY23 is expected to slow for the second successive year to 3.6 percent. With financing and policy space severely constrained, consolidating public finances, strengthening public financial management, containing inflation, and sound exchange rate management—all areas of ATI capacity building—are key priorities.

In FY23, the Institute met the objectives set by its Steering Committee. As requested, it continued to scale up operations, including through extensive use of virtual and blended modalities which allowed it to reach wider audiences, bring in the required expertise from the IMF and beyond, and more delivery in the face of tight budget constraints. This year saw a rapid return of in- person training, so sought after by the membership. This was combined with virtual courses, webinars, peer-to-peer workshops and high-level conferences, which also covered key policy issues such as tackling inequality, women's economic empowerment, and strengthening governance. ATI deepened its engagement on priority topics for member countries and the IMF, in particular sharply scaling up its training on climate issues and digitalization (both of PFM and FINTECH). Finally, the Center's efforts to increase the diversity of trainees has been successful and consistent with continued improvements in learning gains.

As ATI enters the last year (FY24) of its Phase II, several challenges must be surmounted given the high and growing demand for its services. Paramount is the critical need for additional funding to ensure financial sustainability of Phase III. In the meantime, the Center faces a delicate balancing act between meeting increasing demands from its members—including in areas such as climate change—and constrained resources. This makes stark the trade-offs between in-person training and virtual training with respect to country preferences and cost. While the Center would like to continue supporting its membership at this critical juncture, binding budget constraints may force a scaling down of activities, starting in FY24. After a decade, and with a shift to more virtual delivery, ATI's facilities also need to be readied to face the challenge of building capacity for the next phase in the fastest growing demographic region in the world.

In this context, the Steering Committee is requested to endorse: (i) ATI's FY24 work program for courses, which is broadly maintained at the same level as FY23, and contingencies for funding shortfalls; (ii) a mid-year meeting to discuss (a) options and costs of revamping building and IT infrastructure to address existing shortcomings and modernize ATI, (b) the ATI program document for Phase III, and (c) findings of an ongoing external thematic evaluation of ATI; (iii) work to regionalize some course delivery and reduce costs by sharing facilities with some training partners; and (iv) further exploration of the blended learning modality to respond to excess demand for some of ATI courses.

ACRONYMS AND ABBREVIATIONS

AERC African Economic Research Consortium **AFE** AFRITAC East **AFR** African Department **AFS** AFRITAC South AML/CFT Anti-Money Laundering, Combating the Financing of Terrorism AUC African Union Commission **BCEAO** Central Bank of West African States **BEAC** Bank of Central African States **BO** Beneficial Ownership **CCCDS** ATI's Climate Change Capacity Development Strategy **CDD** Capacity Development Department **CDOT** Capacity Development Office in Thailand **CEF** Middle East Center for Economics and Finance **CEMAC** Central African Economic and Monetary Community **C-PIMA** Climate-Public Investment Management Assessment **CPAT** Carbon Pricing Assessment Tool **CSF** Corporate Services and Facilities **CSO** Civil Society Organization **DDT** Debt Dynamics Tool DIGNAD Debt, Investment, Growth, and Natural Disaster Tool **ECOWAS** Economic Community of West African States ETTIM Economic Development, Trade, Industry and Mining EU European Union FAD Fiscal Affairs Department FCDO Foreign, Commonwealth and Development Office FCS Fragile and Conflict States **FIN** Finance Department ICD Institute for Capacity Development **ITD** Information Technology Department **INTOSAI** International Organization of Supreme Audit Institutions **JICA** Japanese International Cooperation Agency JVI Joint Vienna Institute LG Learning Gain LTX Long-Term Expert LEG Legal Department MCM Monetary and Capital Markets Department **MOU** Memorandum of Understanding **ND-DDT** Natural Disasters and Debt Dynamics Tool **OV** Overall Value **P2PRS** Peer-to-Peer Series **PFM** Public Financial Management POSTQ Post-Course Quiz **PREQ** Pre-Course Quiz **RES** Research Department **RTACs** Regional Technical Assistance Centers **RTC** Regional Training Center **SADC** Southern African Development Community SARTTAC South Asia Regional Training and Technical Assistance Center **SPR** Strategy Policy and Review Department SSA Sub-Saharan Africa

TABLE OF CONTENTS

SECTION I. ACTIVITIES IN FISCAL YEAR 2023 (FY23)	_ 9
A. OVERVIEW OF REGIONAL COURSE DELIVERY IN FY23	_18
B. CONFERENCES, WEBINARS, PEER-TO-PEER RESEARCH SEMINARS, AND OUTREACH EVENTS	_29
OUTREACH EVENTS	_29
WEBINARS AND CONFERENCES	_31
PEER-TO-PEER RESEARCH SEMINARS	_33
C. ENGAGEMENT ON EMERGING FUND PRIORITIES, TRAINING-TA SYNERGIES, AND CD RELATED TO FUND SURVEILLANCE AND PROGRAMS	
EMERGING FUND PRIORITIES	_34
EXPLORING TRAINING-TA SYNERGIES AND BOOSTING ENGAGEMENT ON CD RELATED TO FUND SURVEILLANCE AND PROGRAMS	_41
D. COLLABORATION WITH TRAINING PARTNERS AND USE OF FACILITIES	_44
E. FUNDRAISING OUTREACH IN FY23	_46
SECTION II. PROGRAM FOR FY24	_49
A. TRAINING COURSES	_54
B. WEBINARS AND PEER-TO-PEER LEARNING	_59
C. COLLABORATION WITH AFRITACS AND OTHER TRAINING PARTNERS	_61
SECTION III. FUNDRAISING AND BUDGET	_ 64
APPENDIX I. ATI STAFF	_69
APPENDIX II. PROGRESSION TABLE: ICD TRAINING CURRICULUM	_70
APPENDIX III. DESCRIPTION OF COURSES PLANNED FOR FY24	_71

BOXES

1. Early Lessons from Blended Learning at ATI	_ 17
2. An Econometric Study of Learning Gains in ATI Courses	_ 27
3. ATI's Climate Change Capacity Development Strategy	_ 38
4. Mainstreaming Gender: The 2022 IMF Gender Strategy and ATI Initiatives	_ 39
5. Digital Currency Innovations in SSA: Balancing Opportunities with Risks through Capacity Building	_ 40
6. Scaling up ATI operations: What are the Constraints?	_ 52

FIGURES

Figure 1. Demand and Supply of ATI Training	11
Figure 2. Number of Courses at ATI	11
Figure 3. Average Number of Applicants and Participants in ATI Courses	11
Figure 4(a). Female Participation in ATI courses	14
Figure 4(b). Participants from Fragile States in ATI courses (%)	15
Figure 4(c). Distribution of Participants by Language	15
Figure 5. Courses by Workstream and Department	21
Figure 6. ATI Training Performance Indicators, FY15-23	24
Figure 7. ATI Administrative Capacity Utilization Simulations under Full Administrative Capacity and	
Counterfactual, FY19-24	52
Figure 8. Ratio of Applicants to Participants in ATI Courses, FY20-FY23	55

TABLES

Text Table 1(a). Diversity Benchmarks in ATI	15
Text Table 1(b). Share of Non-Anglophone Applicants and Participants in ATI Courses FY21-FY23	15
Text Table 2. Languages in ATI Courses, FY23	16
Text Table 3. Courses in FY23 per CDD	18
Text Table 4. ATI Coverage of ICD Courses	19
Table 1. ATI – Course Delivery in FY23	22
Table 2. ATI – Course Delivery, FY22: Participants by Country and Gender	26
Text Table 5. ATI Webinars, Peer-Learning, and Outreach Events in FY23	29
Table 3. ATI – Webinars, Virtual Conferences, Workshops and Peer-to-Peer Research Series in FY23	30
Table 4. Use of ATI Training Facilities by Partners, FY23	45
Text Table 6. ATI Courses in FY22-FY24	54
Table 5. ATI – Tentative Course Program for FY24	57
Text Table 7. ATI Webinars, Peer-Learning, and Outreach Events in FY21-FY24 per CDD Table 6. ATI – Virtual Conferences and Workshops in FY24	
Table 7. Use of ATI Training Facilities by Partners, FY24	62
Text Table 8. ATI Financial Situation and the FY24 Work Program	66
Table 8. ATI - Phase II (FY2020 – FY2024): Fundraising Status, as of April 30, 2023	67
Table 9. ATI - Phase II (FY2020 – FY2024): Budget Projections, as of April 30, 2023	

PAGE INTENTIONALLY LEFT BLANK

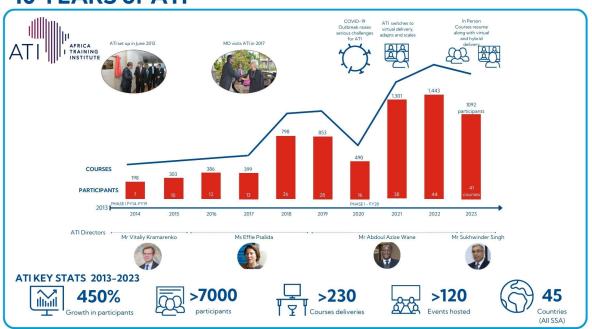
SECTION I

ACTIVITIES IN FISCAL YEAR 2023 (FY23)¹

¹ Refers to May 1, 2022 – April 30, 2023

SECTION I. Activities in Fiscal Year 2023 (FY23)

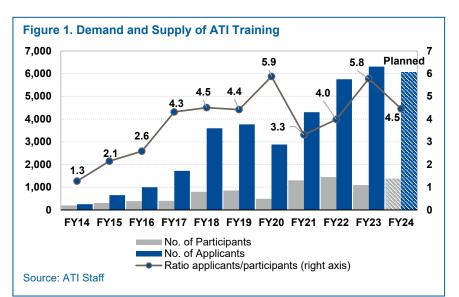
FY23 marked the ninth year of ATI's operations and the return of in-person training courses after a two-year hiatus imposed by the pandemic. Since its inception, ATI has undergone several transformations, adapted to change, and continues to innovate—with support from across the IMF, member countries, and development partners—to help serve the capacity development needs of the IMF's membership in sub-Saharan African (SSA).

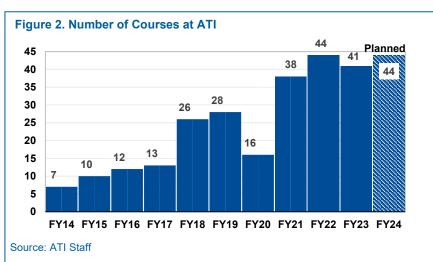


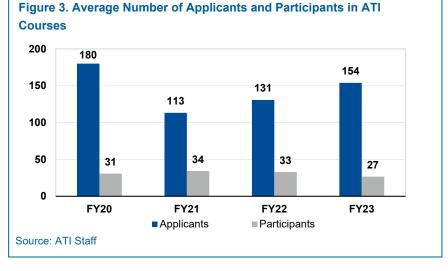
10 YEARS of ATI

In FY23, ATI deepened efforts to broaden training delivery modalities and, for the first time in its history, offered a mix of virtual, in-person and hybrid events. Virtual delivery of training, which started in FY21 in response to pandemic-related sanitary and travel restrictions, has now become an integral part of ATI's strategy to scale up its operations, in line with recommendations of the Steering Committee. In the fiscal year, almost half of ATI courses (18 out of 41) and all non-course events were delivered virtually. This allowed ATI to respond to SSA's expanding CD needs with high-quality services at relatively low financial cost. In addition, ATI has leveraged technology and experimented with hybrid courses to balance reaching more officials with the objectives of ensuring active engagement and peer-learning.

ATI's ability to sustain higher levels of activities and broaden delivery modalities to meet demand for training hinges critically on mobilizing adequate financial resources, including for essential infrastructure upgrades. ATI's current premises, which were chosen to accommodate the growing number of in-person participants during the early years of Phase I, are increasingly becoming unfit for purpose and unable to support the strategy of continued scaling up of activities. Substandard building quality-reflecting both design flaws and inadequate maintenance over the years-pose risks to health, well-being, and safety (due to insufficient ventilation, poor ergonomics, and flooding) and equipment (due to water leaks and frequent power outages). In addition, most of the IT infrastructure is reaching the end of its useful life-with some items already obsolete and impossible to serviceand there are recurrent network connectivity problems, which impede the smooth running of courses. Addressing the failings in building and IT infrastructure is thus a key priority ahead of the start of Phase III to avert the risks of prolonged disruptions to activities. ATI management is currently actively engaged in discussions with the IMF's Corporate Services and Facilities (CSF) and Information Technology (ITD) Departments to help identify options. It is proposed that these options and their attendant costs be discussed at an interim (mid-year) Steering Committee Meeting to be held in January 2024.







Over the past year, ATI CD activities have remained

largely focused on core areas of IMF expertise in macroeconomic and financial sector topics that have become even more important during the pandemic, but with continued efforts to align the

work program with new demands from member countries and institutional priorities. ATI significantly scaled up work on debt sustainability and debt management and emerging CD areas such as gender inequality, fintech and digitalization, and climate change. Serving other priorities continued, such as macroeconomics of pandemics, governance, and nowcasting. In these emerging areas, ATI delivered 18 training events in FY23.

In FY23, the number of courses, applicants, and participants increased with respect to prepandemic levels. ATI received more applicants (6311), selected more participants (1092), and offered significantly more courses (41) than the historical record in pre-pandemic years (27) and 4 more than originally planned for the fiscal year (Figures 1-3, Text Table 3). There was a modest scaling back from the 44 courses delivered in FY22 given budget constraints and the higher costs (and resource-intensity) of in-person training. Table 1 shows the list of all courses hosted by ATI in FY23.

ATI continued to promote greater customization of classroom training and integration with TA.

Post-course quantitative and qualitative evaluations of training by participants are used to continuously tailor course materials—which are developed with a common core across regions—to the SSA context. This includes using examples from the region and adding guest lectures. To promote greater integration of ATI training with IMF TA, ATI actively engages with the Regional Technical Assistance Centers (RTACs) across SSA to ensure ATI training is coordinated with their CD activities and supports joint training.

In FY23, ATI's training has continued to become more inclusive, along several dimensions. While female relative participation rates in FY23 were similar to FY22, it remains well above pre-pandemic levels (Figure 4(a)). The share of participants from Fragile and Conflict States (FCS) increased in FY23 with the resumption of in-person training, as connectivity and stretched capacity may have hindered their full participation in virtual courses (Figure 4(b)). In addition, the current strategy to reach more non-anglophone participants is paying off, with a significant increase in the share of this group to more than half of total participants (Figure 4(c)). Efforts to improve diversity among ATI participants will continue, including through the translation of course materials, simultaneous interpretation of classes into French and Portuguese, tailoring of course materials to Fragile and Conflict-Afflicted States (FCS) contexts, and further efforts to ensure ATI's gender, language, and FCS diversification goals are prominent in course selection decisions.

Overall, performance indicators of ATI training improved in FY23, largely due to the resumption of in-person deliveries which typically produce larger learning gains and overall participant satisfaction than in virtual courses. Initially, with the onset of the COVID-19 pandemic, ATI's shift to virtual training came at some cost along both these dimensions. Thanks to efforts on further adaptation of course materials and teaching methods to virtual delivery this trend was reversed in FY22 when both average learning gains and overall satisfaction with ATI courses increased. In FY23, the (non-statistically significant) drop in performance metrics for virtual training were outweighed by the higher learning gains and satisfaction observed for in-person training, explaining the overall increases (Figure 6).

In FY23, ATI maintained its delivery of non-course CD events. Virtual delivery has made these activities—webinars, conferences, peer-to-peer events—easier to organize, allowing the Fund to convene leading academics, policymakers from SSA and beyond, and IMF staff, including senior officials. These

events also allow ATI to expose a larger number of country officials to both timely policy discussions, sharing of experience, and the knowledge frontiers on several topics of relevance to the SSA region. For instance, ATI continued its partnership with AFR to organize the Peer-to-Peer Research Seminar (P2PRS) Series, with three papers presented by researchers from the BCEAO (Central Bank of West African States), the Central Bank of Cabo Verde, and the Ministry of Finance of Senegal, on topics of broader relevance to SSA countries (Table 3).

Administrative capacity was strengthened in FY23 to support the expansion of activities. The

Steering Committee approved the hiring of additional program officers in FY23 to better align administrative capacity with the required workload, as ATI continued to scale up operations. Recent hires along with productivity gains, as staff becomes more proficient with various training modalities, will allow ATI a buffer to further expand its core activities or accommodate intra-year requests for new activities.

Reducing the Demand Gap for ATI's Training

The highly competitive selection process for ATI courses targets participants who will effectively use the acquired skills to boost capacity in their countries. Demand is high for all ATI courses, which attests to expectations of a high-value learning experience. To ensure the best possible matching, the selection criteria include applicants' academic and professional backgrounds, their work histories, the relevance of the course content to their current jobs, their importance for ongoing engagement with Fund surveillance, lending, and technical assistance, and participants' performance and quality of engagement in previous IMF training. A second set of considerations includes ATI's commitment to gender, language, and country diversity—always with a view towards preserving the quality of the participants for effective delivery.

The demand for ATI training remains very strong and continues to increase. The strong demand reflects primarily the quality of courses offered at the center, embedded in (i) the fact that the Fund is a reputable specialist supplier; (ii) the increasing recruitment needs and high turnover in the organizations served by ATI; (iii) the positive feedback and recommendations to new staff from more senior government officials who were once participants in ATI courses (see alumni testimonials below); and (iv) the coverage of new topics of interest.

Excess demand for ATI training—measured by the ratio of applicants to participants in ATI courses—increased strongly in FY23, despite higher supply. The continued increase in applications to ATI courses outpaced the strong growth in the number of participants in FY23 (relative to pre-pandemic levels), boosting the overall oversubscription ratio from 4.0 in FY22 to 5.8. This pent-up demand for ATI training is particularly strong for in-person courses (this ratio was 3.7 for virtual courses and 7.5 for in-person courses). It also reflects that, with the return to in-person training, the number of people ATI could train was reduced because of COVID-19 health protocols relative to the fully virtual environment of the past two years. The number of applicants and oversubscription ratio are expected to resume their pre-pandemic historical trends in FY24 (Figure 1).


ATI is pursuing efforts to leverage technology to reduce costs of delivery and improve on quality and effectiveness of training through different modalities. For instance, in FY23, ATI pioneered the delivery of a two-week blended *Financial Development and Financial Inclusion* course, organized by ICD,

STEERING COMMITTEE REPORT FY23 | ATI – Africa Training Institute

with both a virtual component and a shorter in-person component (one-week) relative to the typical twoweek course. The course, offered in January 2023 comprised virtual asynchronous learning, followed by synchronous in-person engagement. This pilot experiment in blended learning, with excellent outcomes, fits in with ICD's CD Strategy that underlines the need for innovation and modernization of CD delivery, to make it more agile, flexible, and efficient as a potential way to reach larger audiences and close unmet demand for training (Box 1). ATI is also developing, with support from ICD, a pilot blended Monetary Policy course to be delivered virtually to larger audiences in SSA through a combination of synchronous and asynchronous learning. We request the Steering Committee's endorsement to explore the use of blended learning to reduce excess demand for some of our courses.

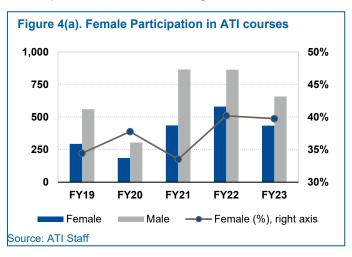
Diversity of ATI Participants

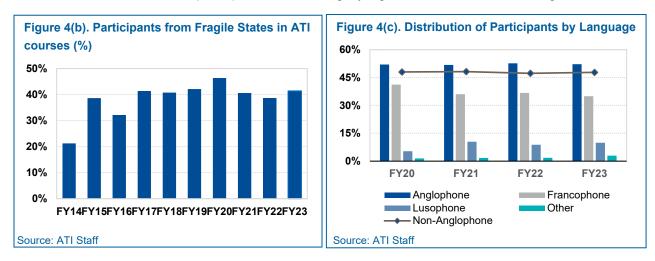
Gains in female participation rates in ATI courses were preserved in FY23 with the resumption of in-person courses. Following a reduction in FY21 and strong rebound in FY22, the increased female participation rate was maintained in FY23 at almost 40 percent of participants. Moreover, the absolute number of women in FY23 was higher than in the pre-pandemic period (Figure 4(a)).



Country participation at ATI courses by gender remains uneven. Some countries have generally over 50 percent representation of women (e.g., Botswana, Cape Verde, Lesotho, Madagascar, Mauritius,

Namibia, Sao Tome and Principe, Seychelles, South Africa, The Gambia, and Zimbabwe), while female participation from some francophone members is particularly low. The countries with the lowest female representation are Benin, Burundi, Central African Republic (CAR), Mali, and Togo. Focusing on FY23, Benin, Burkina Faso, CAR, Republic of Congo, Equatorial Guinea, Mali, Niger, and Togo had a particularly low representation, while Namibia, Mauritius, and Seychelles were on the opposite extreme (Table 2).





In FY23, the absolute number of participants from FCS increased with respect to pre-pandemic levels. The FCS share of total participants was also slightly higher in FY23 and is stabilizing around 40

percent. The resumption of in-person training should support FCS participation rates. The reduction observed during the pandemic could have been driven by poor internet connectivity and other capacity constraints, which particularly hampered FCS participation in virtual courses (Figure 4(b)).

In FY23, close to 50 percent of the participants were non-anglophone. This level is broadly in line with the non-anglophone population of the member countries (Text Tables 1(a)-(b) and Figure 4(c)) and

highlights the efforts of ATI in advertising all courses in the three languages—English, French, and Portuguese—and providing translation of course materials and simultaneous interpretation (Text Table 2).

Overall, diversity among ATI participants is improving and is justified by ATI analysis on learning gains (Box 2) but efforts need to continue. Benchmarks are set as equal distribution by gender, and by the population distribution in SSA countries by language and FCS, adjusted by the share of government in GDP. Against these, participant diversity is evolving well, particularly with respect to nonanglophone participants which reflects efforts to advertise and deliver in the three languages (Figures 4(a)–(c) and Text table 1(b)). In FY23, only a small share of total CD events was delivered in English only (Text Table 2). The slower progress on the inclusion of women and participants from FCS largely reflects their share in the pool of applicants.

	Development.	ATI	
	Benchmark	(% of Participants)	
Women	50%	39.6%	
Non-Anglophones			
% of	35% ¹	47 00/	
% of Countries	50% ²	47.8%	
FCS			
% of	47% ¹	41 70/	
% of Countries	49% ²	41.7%	

Text Table 1(a). Diversity Benchmarks in ATI

2 As percentage of countries in SSA Africa

Text Table 1(b). Share of Non-Anglophone Applicants and Participants in ATI Courses FY21-FY23

	Non-Anglophone						
Period	Applicants	Participants					
FY21	49.6%	48.2%					
FY22	52.7%	47.3%					
FY23	50.9%	47.8%					
Source: ATI s	taff						

Participation in ATI courses by country evolved unevenly. For most countries, participants decreased from FY22 given the overall decline in participants with the resumption of inperson courses. However, the largest increases in participation—both relative and absolute—came from Malawi, The Gambia, Equatorial Guinea, Tanzania, and Central African Republic. Relative to pre-pandemic (FY19) and reflecting

Language	Courses	Other Events	Total
English only	4	2	6
Other than Engllish	37	18	55
Only French	3	0	3
English/French	3	0	3
English/Portuguese	2	0	2
French/Portuguese	0	0	0
English/French/Portuguese	29	18	47
Total	41	20	61

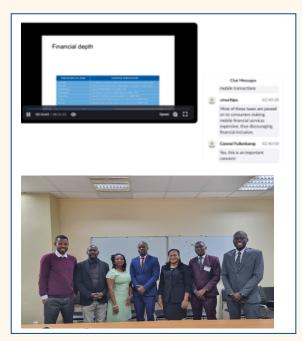
diversity goals, the biggest proportional and absolute increases were from Angola, Madagascar, and Cape Verde. Eswatini, Malawi, and Uganda experienced the largest drops in participants both in relative and absolute terms (Table 2).



Box 1. Early lessons from Blended Learning at ATI

ATI has continued to explore the use of new technologies to improve course outcomes in a cost-effective way. Costsavings in courses can allow the delivery of additional courses and help reduce the excess demand for training. As part of these efforts, the course on *Financial Development and Financial Inclusion* (FDFI), was delivered, for the first time, as a pilot blended course in January 2023. The blended format combines self-paced, asynchronous learning with instructor-led sessions.

The first week of the course consisted of virtual synchronous and asynchronous training. The focus was on theory, conceptual aspects, and discussions driven by participants' questions, which fostered meaningful exchanges of issues faced by their countries. Each day had two cycles of asynchronous and synchronous engagement. In the



asynchronous part, participants learned on their own for no more than an hour at a time, followed by the period of synchronous engagement of about the same duration. This configuration allowed participants to stay fresh and engaged. The 23 participants who successfully completed all the requirements were invited for the second one-week part of the course, which was delivered in-person, at ATI premises. The in-person part of the course focused on case studies and group presentations by participants on selected topics applied to their countries.

The course was very well-received. With an overall satisfaction of 4.5 out of 5, the course also showed significant learning gains (25 percentage points). In addition, participants found the course materials relevant and praised the lecturers for their knowledge and encouraging discussion. Participants also highlighted that the pace of the virtual delivery was more conducive to learning as it decreased fatigue. Participation was vastly improved relative to both the pure virtual and in-person deliveries. Faculty, including lecturers who participated in previous virtual and in-person deliveries, assessed that the blended delivery generated significantly more participant engagement than traditional virtual deliveries.

The in-person component of the blended course was also characterized by deeper and more widespread engagement of participants. They seem to have become comfortable with the lecturers and their peers by the time they met in-person, given the previous interactions during the week of virtual engagement. That facilitated the more active, informed, and timely participation. The sharing of country experiences and exchange of views among participants and lecturers was much richer, more frequent, and more widespread compared with previous deliveries of the FDFI course.

The experience proved this format to be a useful and viable alternative to bring quality training to larger audiences in SSA. The format allowed for flexibility and for more opportunities to address current issues and concerns of participants.

A. Overview of Regional Course Delivery in FY23

ATI resumed in-person training in FY23, as travel restrictions imposed by the COVID-19 pandemic eased. In anticipation of the 2023 Review of the Fund's CD Strategy, the training work program continued to be guided by the recommendations of the <u>2018 Review</u> and AFR's Regional Strategy for CD in SSA.² In that context, ATI training encompassed both traditional macroeconomic and financial topics, statistics, and issues arising following the pandemic. It also continued to expand to new priorities such as climate change, digitalization, and the macroeconomics of gender inequality, as well as to conjunctural demands in SSA, like debt sustainability.

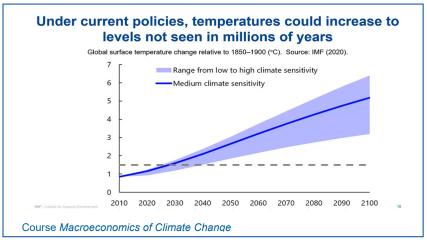
ATI delivered 41 courses in FY23, more than originally planned. ICD remained the most

Text Table 3.	Courses	in FY23 per	CDD
CD Department	FY22	FY23 planned	FY23 _{actual}
ICD /1	22	16	19
AFR	1	1	1
FAD	3	3	3
LEG ^{/2}	3	2	2
STA	6	7	8
мсм	6	6	6
FIN	1	1	1
SPR	2	0	1
RES	0	1	0
Total	44	37	41
Source: ATI Staff ^{/1} Includes two one-w Policies. ^{/2} LEG collaborated w Corruption In Africa''	ith FAD on the		

active CD department in ATI, followed by STA and MCM (Text Table 3). Table 1 features the complete list of courses delivered by ATI in FY23 along with relevant course information.

ATI training included 19 courses from the ICD curriculum. Five courses were in the areas of Financial Policies, two on Fiscal Policy, four on General Macroeconomic Analysis (GMA), six on Inclusive Growth

and Structural Policies (IGSP), and two on Monetary, Exchange Rate, and Capital Account (MERC) policies (see Text Table 4). Courses on GMA included the highly demanded courses *Financial Programming and Policies* (FPP), *Macroeconomic Diagnostics* (MDS), *Macroeconometric Forecasting and Analysis* (MFA), as well as the more advanced course on *Monetary*



and Fiscal Policy Analysis with DSGE Models (DSGE), delivered for the first time in ATI. On financial sector issues, ATI hosted two deliveries of *Financial Sector Policies* (FSP), and one of *Financial*

² Reviews of Fund CD Strategy are conducted on a quinquennial basis and the next one is expected at end-2023. The focus of the 2023 review of the Fund's CD Strategy is articulated in a <u>concept note</u> published in December 2022.

Development and Financial Inclusion (FDFI), both in high demand, and new courses on Fintech Market Development and Policy Implications (FTech) and Central Bank Digital Currencies (CBDC), both in the

priority digitalization workstream. Fiscal policy was covered by the *Fiscal Frameworks* (FF) and *Fiscal Sustainability* (FS) courses. MERC issues were covered in the *Monetary Policy* (MP) and *Nowcasting* (NWC) courses—the latter a new priority for SSA countries. Courses in the areas of IGSP also covered several emerging Fund priorities, including *Gender*



Deputy Governor of Bank of Botswana, Mr, Masalila Kealeboga, lecturing on the *Macroeconometric Forecasting and Analysis* course.

Inequality and Macroeconomics (GIM), Inclusive Growth (IG), Macroeconomics of Pandemics (MPAN), Macroeconomic Management in Resource-Rich Countries (MRC), and the inaugural delivery of Macroeconomics of Climate Change (MCC).

By FY23, ATI has covered the full ICD training curriculum. With the first delivery of the DSGE course, which follows recent first deliveries of some more technical courses—such as NWC and Model-Based Monetary Policy Analysis and Forecast in FY21, and MFA in FY22-and of the new courses on CBDC and FTech since FY22, all courses in ICD curriculum have now been delivered at least once at ATI (Text Table 4). These courses responded to clear demand in the region for more technical topics and received positive feedback from participants and faculty alike.

ICD Curriculum: Courses	EV20	FV21	FY22	EV22
Financial Sector Policies	FTZU	F121	FTZZ	FTZS
Financial Markets and Instruments (FMI)				
Financial Development and Financial Inclusion (FDFI)	х		х	х
Financial Sector Surveillance (FSS)	^	х	x	^
Financial Sector Policies (FSP)	х	x	x	х
Fintech Market Development and Regulatory Implications	^	^	x	x
Thinking through Central Bank Digital Currency (CBDC)			x	x
			^	^
Fiscal Policy				
Fiscal Policy Analysis (FPA)		Х	Х	
Fiscal Frameworks (FF)	Х	Х	Х	Х
Fiscal Sustainability (FS)		Х	Х	Х
General Macroeconomic Analysis				
Financial Programming and Policies (FPP)	Х	Х	Х	Х
Macroeconomic Diagnostics (MDS)	Х	Х	Х	Х
Monetary and Fiscal Policy Analysis with DSGE Models (DSGE)				Х
Macroeconometric Forecasting and Analysis (MFA)			Х	Х
Inclusive Growth and Structural Policies				
Inclusive Growth (IG)	Х	Х	Х	Х
Economic Issues in Regional Integration (ERI)	Х	Х	Х	Х
Gender Inequality and Macroeconomics (GM)			Х	Х
Macroeconomic Management in Resource-Rich Countries (MRC)	Х	Х	Х	Х
Macroeconomics of Pandemics in LICs and Ems (MPAN)			Х	Х
The Macroeconomics of Climate Change (MCC)			Х	Х
Monetary, Exchange Rate, and Capital Accounts Policies				
Monetary Policy (MP)		Х	Х	Х
Exchange Rate Policy (ERP)		Х	Х	
Managing Capital Flows: Macroeconomic Analysis and Policies (MCF)		Х	Х	
Nowcasting		Х	Х	х
Model-Based Monetary Policy Analysis and Forecasting (MPAF)		Х		
Source: ATI Staff				

Working with other IMF CD Departments (CDDs), on top of the ICD training, ATI delivered 22 courses in more specialized topics. The course offerings were guided by ATI's assessment of existing demand and the need to strengthen synergies with TA projects supporting IMF surveillance and IMF-supported programs. Some of these courses, as well as webinars (discussed in Section I.B), were delivered in collaboration with external partners such as the World Bank (WB) and leading academics. Table 1 and Figure



5 show the distribution of ATI courses by IMF departments and workstreams. MCM delivered courses on regulation and supervision, including of Fintech, CBDCs, monetary policy operations, while SPR and LEG delivered courses on debt issues and on the legal foundations of the IMF and other International Financial Institutions (IFIs). FAD's courses covered fiscal risks, governance and anti-corruption. FIN delivered a course on *Safeguards Assessments for Central Banks* (with participation from LEG). STA continued to be highly active at ATI, organizing eight courses in FY23. These covered *External Debt Statistics* and

National Accounts Statistics, Monetary and Financial Statistics (Introductory and Advanced), as well as the courses on Financial Soundness Indicators (FSI) and High Frequency Financial Indicators—a conjunctural demand of member countries, with a very large oversubscription ratio (8.0 while the mean for all courses in FY22 is 4.0)—using an innovative blended approach.



Group picture of the course *Selected Issues in Regulation and Supervision of Fintech*

ATI has continued its efforts to customize the courses to Sub-Saharan African audiences.

Materials are continuously tailored following evaluations, surveys, and priorities. In particular, participants are encouraged to share their experiences and lectures typically include country examples. During the *Nowcasting* course, for example, the National Bank of Botswana—which received Fund TA on the topic—shared their experience in a guest lecture delivered by a Deputy Governor. Similarly, the *Fiscal*

Sustainability, Financial Programming and Policies, and the *Monetary Policy* courses, among others, featured case studies and tools from the region to increase relevance. In addition, special lectures were added to the *Inclusive Growth* course and Technical Assistance (TA) advisors working across the region spoke about country examples on debt management in the *Fiscal Sustainability* course.

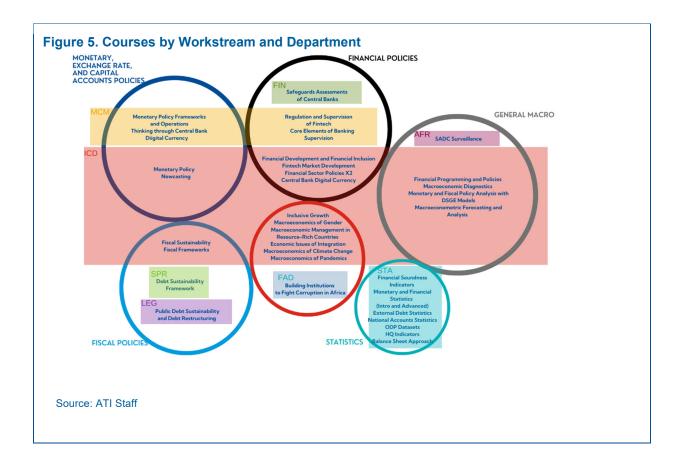


TABLE 1. ATI - COURSE DELIVERY IN FY23

Course	Dates	Language ¹	Number of Participants	o/w Women (in percent)	Number of Fragile States Participants	Overall Satisfaction ²	Learning Gains ³
Ins	titute for	Capacity I	Developme	nt (ICD)			
Fiscal Frameworks (V)	Jun. 13- 24,'22	E/F/P	28	43%	15	4.7	21.0
Macroeconomics of Pandemics in LICs and EMs (V)	Jun. 27- 05 Jul.,'22	E/F/P	20	45%	0	4.6	NA
Financial Programming and Policies	Jul. 04- 15,'22	E/F/P	21	62%	10	4.7	21.7
Macroeconomic Diagnostics	Jul. 25- 05 Aug,'22	E/F/P	22	46%	13	4.7	13.1
Macroeconometric Forecasting and Analysis	Sep. 05-16, '22	E/F/P	25	48%	9	4.8	24.0
Financial Sector Policies I (V)	Oct. 03- 07,'22	E/P	17	53%	0	NA	27.5
Financial Sector Policies II (V)	Oct. 10- 14,'22	E/F	14	14%	7	4.6	-8.4
Economic Issues in Regional Integration (V)	Oct. 31- 11 Nov.,'22	E/F/P	34	35%	12	4.5	11.5
Monetary Policy	Nov. 07- 18,'22	E/F/P	24	50%	10	4.8	22.3
Monetary and Fiscal Policy Analysis with DSGE Models	Nov. 14-25, '22	E/F/P	23	22%	12	4.7	45.8
Macroeconomics of Climate Change (V)	Nov. 28-09 Dec.,'22	E/F/P	24	46%	12	4.7	23.2
Financial Development and Financial Inclusion	Jan. 09- 27,'23	E/F	24	33%	11	4.5	NA
Nowcasting	Jan. 23- 27,'23	E/F/P	33	49%	19	4.5	20.3
Gender Inequality and Macroeconomics	Jan. 30- 03 Feb,'23	E/F/P	26	50%	15	4.7	13.3
Inclusive Growth	Feb. 06-17, '23	E/F/P	23	44%	7	NA	24.2
Fintech Market Development and Policy Implications (V)	Feb. 27-Mar 03, '23	E/F/P	27	59%	8	4.8	19.3
Macroeconomic Management in Resource Rich Countries	Feb. 27-Mar 10, '23	E/F/P	24	58%	11	4.5	17.1
Central Bank Digital Currency	Apr. 17- 21,'23	E/F/P	21	19%	9	4.7	12.7
Fiscal Sustainability	Apr. 24- May 05, '23	E/F/P	26	31%	12	4.7	15.6
	Leg	al Departm	nent (LEG)				
Public Debt Sustainability and Debt Restructuring (V)	Jan. 17- 20,'23	E/F/P	36	33%	12	4.5	12.1
Legal aspects of International Financial Institutions (V) - New	Apr. 10- 14, '23	E/F/P	23	65%	9	4.7	NA

TABLE 1. Continued

Course	Dates	Language ¹	Number of Participants	o/w Women (in percent)	Number of Fragile States Participants	Overall Satisfaction ²	Learning Gains ³		
Monetary and Capital Markets Department (MCM)									
Selected Issues in Regulation and Supervision of Fintech	Dec. 05- 09, '22	E/F/P	22	41%	7	4.8	NA		
Core Elements of Banking Supervision	Jan. 09- 20, '23	E/F/P	41	46%	18	4.8	15.4		
Monetary Policy Frameworks and Operations (V)	Jan. 30-03 Feb.,'23, Feb.13-17 '23	E/F/P	67	28%	24	4.5	11.6		
Thinking through Central Bank Digital Currency (V)	Feb. 21- 23,'23	E/F/P	35	40%	11	4.4	12.7		
Financial Market Infrastructures: Principles and Practices (V)	Mar. 20- 24,'23	E/F/P	17	18%	7	4.6	27.7		
Bank Restructuring and Resolution	Mar. 27- 31,'23	E/F/P	24	38%	11	4.7	15.7		
		Statistics	Departmen	t (STA)					
External Debt Statistics (V)	May 23- 27,'22	E/F/P	40	30%	26	4.7	10.0		
National Accounts Statistics (V)	Jul. 11- 22,'22	E	16	31%	5	4.5	15.0		
Workshop on ODP Datasets in African Countries	Oct. 31-04 Nov.,'22	F	17	12%	7	4.9	14.8		
Monetary and Financial Statistics - Introductory Course	Dec. 05- 16,'22	F	20	20%	14	4.8	28.2		
Monetary and Financial Statistics - Advanced (V)	Feb. 13- 17,'23	E/P	40	38%	12	4.8	8.4		
Financial Soundness Indicators	Feb. 20- 24,'23	E/F/P	26	58%	9	4.8	21.8		
Balance Sheet Approach (V)	Apr. 24- 28,'23	E/F	23	22%	8	4.5	4.3		
Blended HFI/QNA introductory course	Apr. 24- 28,'23	E/F/P	23	22%	9	4.9	22.7		
		iscal Affai	rs Departme	ent (FAD)					
Long Term Fiscal Sustainability and Climate Related Fiscal Risks	Oct. 17- 21.,'22	E	29	45%	10	4.8	20.0		
Fiscal Risk Management for Sovereign Guarantees	Nov. 14- 18.,'22	E	25	56%	11	NA	NA		
Building Institutions to Fight Corruption In Africa (V)	Mar. 13- 20,'23	E/F/P	31	42%	16	4.7	NA		
Finance Department (FI	N), Strateg	y, Policy, a	nd Review (AFR)	Departme	nt (SPR) and	d African Dep	artment		
Safeguards Assessments of Central Banks (FIN)	Feb. 20- 24,'23	E/F/P	26	54%	8	4.8	13.3		
Debt Sustainability Framework for Low-income Countries (V) - SPR	Sep. 26- 30,'22	F	29	38%	20	4.6	NA		
SADC Economic Peer Reviews (AFR)	Nov. 14- 18,'22	E/F/P	26	39%	6	NA	NA		

Source: ATI staff.

¹ E/F indicates courses delivered in English and French; E/P indicates courses delivered in English with interpretation into Portuguese; E indicates course delivered in English only; and F indicates course conducted in French only.


² The scores are measured on a scale from 0 to 5.

³ Improvement (in percentage points) in the mean score of a quiz before and after the course.

⁴V refers to Virtual Courses delivered in FY23

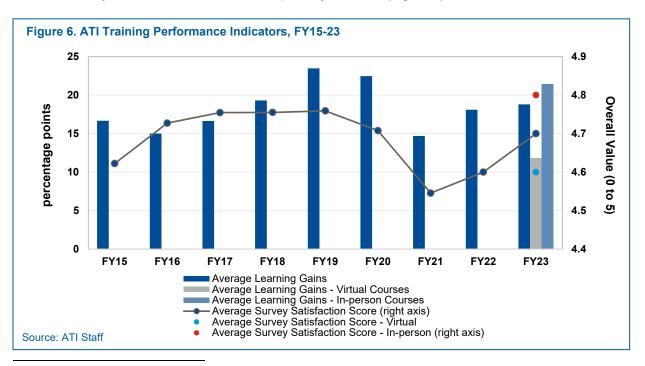
The African Department (AFR) supported the delivery of one course and seven non-course events (see Section I.B). For the fifth consecutive year, with support from the IMF Resident Representative's office in South Africa, ATI staff participated in a refresher course on macroeconomic diagnostics and surveillance for officials from countries in the Southern African Development Community (SADC) as part of the SADC Economic Reviews Refresher Course.

ATI Course Performance Metrics: Satisfaction and Learning Gains



Course satisfaction, as measured by the overall value score from post-course surveys, had fallen during the pandemic, rebounded in FY22, and continued to increase in FY23.³ Overall satisfaction is recovering to pre-pandemic average levels. This is observed despite the large share of ATI courses (44 percent) still being delivered virtually in FY23. Notably, overall satisfaction for in-person courses reached its highest level since ATI started operations in FY23 and was maintained for virtual courses.

Average learning gains increased in FY23. Figure 6 shows that Learning gains (LG) and the overall value (OV) satisfaction score from end-course surveys had been consistently increasing from FY15 to FY19. The pandemic and, consequently, the shift to virtual delivery, had a significant negative impact on both metrics. By FY22, this deterioration was partially reversed (Figure 6) and metrics continued to



³ Learning gains on the course tests are only one measure of course learning. Face to face learning generates large benefits from peer-to- peer learning and building of networks that are not easily captured in a quantitative metric.

improve in FY23. Figure 6 seems to suggest large differences in LG between virtual and in-person courses in FY23 and, also, that LG in virtual courses in FY23 are lower than in FY21 and FY22. However, a multivariate regression analysis (Box 2) shows that LG in virtual deliveries during FY23 were maintained when controlling for demographics, hinting that the learning gain loss for virtual courses in the fiscal year can be accounted for, at least partially, by the changing composition of participants, buttressing the importance of the selection criteria. Furthermore, post-course quiz scores for in-person courses during FY23 were higher than pre-pandemic, supporting the hypothesis that the selection of more prepared students (who also score higher in the pre-course quiz) may be driving the observed lower learning gains.

The regression analysis in Box 2 also supports ATI's recent strategic decisions on enhancing diversity. ATI's strategy to increase diversity can contribute to increasing learning gains, as women, participants from FCS, and non-Anglophone countries tend to experience higher or similar learning gains with respect to the non-underrepresented groups. These results support ATI's strategy of delivering all courses in the three languages with simultaneous interpretation.⁴ Finally, results indicate that having virtual courses as part of the mix of ATI training, is a cost-effective way of delivering capacity without significant losses in learning gains. Consider the following estimate of the cost of additional learning gains. A two-week in-person course costs US\$ 135,000 more than its virtual courterpart. On average, learning gains in in-person courses were 5.7 percentage points (pp) higher than in virtual courses during FY21-23. That implies that each additional pp in learning gains associated with in-person courses costs about US\$ 23,700 per course (or US\$ 790 per participant, considering 30 participants per course). This calculation should be considered as lower bound for the costs of reducing in-person training since there are intangible aspects to learning—such as networking and peer-learning—that likely underestimate the benefits of in-person delivery. As previously discussed, blended modes of delivery can also be explored to improve learning gains and overall satisfaction (Box 1).

⁴ A strategy of regionalized courses could enable the delivery of dedicated courses in French and Portuguese and significantly reduce costs associated air fares and translation of course materials into multiple languages and interpretation services. It may nevertheless entail a reduction in the breadth of the curriculum and in peer learning. ATI will explore that option in the context of the regionalized training for which it is seeking endorsement from the Steering Committee.

TABLE 2. ATI - COURSE DELIVERY, FY22: PARTICIPANTS BY COUNTRY AND GENDER

	FY19 (Pro	e-Pandemic)	FY2	2	FY23		
Country	Number of Participants	Of Which Women	Number of Participants	Of Which Women	Number of Participants (o/w in- person)	Of Which Women	
Angola	8	2	59	22	44 (17)	13	
Benin	12	0	26	3	12 (4)	0	
Botswana	24	19	41	20	37 (19)	23	
Burkina Faso	14	0	55	8	25 (10)	3	
Burundi	11	3	33	4	29 (17)	9	
Cameroon	31	11	49	16	47 (27)	17	
Cape Verde	2	1	19	9	25 (8)	14	
Central African Republic	8	2	6	0	9 (4)	1	
Chad	26	6	32	7	32 (18)	15	
Comoros	10	2	21	5	22 (13)	8	
Congo, Dem. Rep. of	22	2	39	7	34 (16)	6	
Congo, Rep. of	17	2	16	1	14 (7)	3	
Cote D'Ivoire	21	6	33	7	25 (12)	5	
Equatorial Guinea	4	0	3	1	7 (4)	1	
Eritrea	5	0	0	0	0 (0)	0	
Ethiopia	30	9	25	6	28 (15)	6	
Gabon	8	0	28	12	9 (5)	3	
Ghana	49	14	60	34	49 (19)	18	
Guinea	22	4	36	2	24 (13)	2	
Guinea- Bissau	5	1	11	5	. ,	2	
	14	9	23	11	6 (5)	9	
Kenya		7			19 (10)	-	
Lesotho	17	4	18	15	24 (18)	13	
Liberia	25		52	13	28 (17)	7	
Madagascar	16	7	42	25	44 (20)	28	
Malawi	39	18	8	6	28 (20)	13	
Mali	9	2	19	4	4 (2)	0	
Mauritius	38	23	94	60	37 (13)	25	
Mozambique	26	8	29	13	24 (13)	5	
Namibia	12	6	20	12	14 (7)	10	
Niger	18	1	20	1	13 (8)	0	
Nigeria	16	10	78	41	42 (23)	20	
Rwanda	12	1	9	2	14 (7)	5	
Sao Tome and Principe	3	3	9	6	9 (8)	6	
Senegal	19	4	44	25	22 (12)	4	
Seychelles	24	14	45	31	20 (10)	15	
Sierra Leone	17	4	38	20	26 (15)	10	
South Africa	22	14	50	30	24 (16)	13	
South Sudan	13	1	20	5	15 (8)	3	
Eswatini	23	13	32	12	10 (6)	4	
Tanzania	8	1	8	2	19 (13)	11	
The Gambia	23	10	16	5	29 (19)	14	
Тодо	14	1	28	3	10 (3)	0	
Uganda	47	25	34	15	39 (26)	21	
Zambia	28	7	44	24	29 (15)	14	
Zimbabwe	42	17	45	25	39 (21)	20	
Others			26	5	32 (8)	15	
Total	854	294	1,443	580	1092 (571)	434	

Source: ATI staff

Box 2. An Econometric Study of Learning Gains in ATI Courses

In this box we further explore the conditioning factors for Learning Gains in ATI courses, using data on participants' demographics and delivery modality. We use the following specification

 $y_{it} = \alpha_1 + \alpha_2 Gender_{it} + \alpha_3 Education_{it} + \alpha_4 Language_{it} + \alpha_7 Fragile_{it} + \alpha_8 (Fragile_{it}XVirtual_{it}) + \alpha_9 ICD_{it} + \alpha_{10} VirtualFY21 + \alpha_{11} VirtualFY22 + \alpha_{12} VirtualFY23 + \alpha_{13} FY23 + \epsilon_{it},$

where y_{it} is the dependent variable, which is either Learning Gains (LG), the Pre-Course Quiz (PreQ) or the Post-Course Quiz (PostQ) scores. Gender and Education are binary variables that take the value 1 if the participant is female and has an advanced degree (Masters or PhD), respectively, or 0 otherwise. Language is a set of categorical variables, either Francophone, Lusophone or Other-with the baseline category being Anglophone. *Virtual* is a set of binary variables for virtual courses in each of the fiscal years that ATI provided virtual training. Fragile is a binary variable that takes the value 1 if the participant is from a Fragile and Conflict State (FCS), or zero otherwise. We also include an interaction between Fragile and Virtual (1 if the participant is from an FCS and the course is virtual). This term allows us to explore whether LG from participants from FCS are more affected by virtual courses (e.g., due to bad connectivity). We also include an ICD Department indicator, given the differences in the approach to preparing the guizzes.

VARIABLES	LG	PreQ	PostQ
Gender	3.99***	-0.16	0.14
	(0.91)	(0.16)	(0.17)
Education	0.014	0.67***	0.52***
	(0.94)	(0.17)	(0.18)
Francophone	3.69***	-0.68***	-0.24
	(0.94)	(0.17)	(0.18)
Lusophone	5.61***	-0.99***	-0.44
	(1.67)	(0.31)	(0.32)
Other Language	2.61	-0.64	-0.64
	(24.30)	(4.71)	(4.85)
Fragile State	0.51	-0.22	-0.29
	(1.29)	(0.25)	(0.24)
Fragile x Virtual	-3.67**	-0.041	-0.47
	(1.86)	(0.34)	(0.35)
ICD	2.15**	-2.07***	-1.52***
	(1.00)	(0.18)	(0.18)
Virtual FY21	-4.54***	-0.39	-0.67**
	(1.39)	(0.25)	(0.26)
Virtual FY22	8.22***	3.47***	4.37***
	(1.31)	(0.24)	(0.25)
Virtual FY23	-2.19	0.60	0.12
	(2.46)	(0.45)	(0.46)
FY 23	0.75	-0.95***	-0.38
	(1.88)	(0.36)	(0.35)
Constant	13.17***	6.44***	7.51***
	(1.36)	(0.25)	(0.26)
Observations	3,168	3,517	3,483
R-squared	0.04	0.15	0.16

*** p<0.01, ** p<0.05, * p<0.1. Standard errors in parenthesis.

Women start the course less prepared but catch up with men to achieve higher learning gains. The results show that women have statistically higher LG than men, on average.¹ Women score lower on average than men in the PreQ but do slightly better in the PostQ (although not statistically significant).

Learning gains are kept across education levels. Participants with a master's degree or Ph.D. have the same LG, on average, as participants with a bachelor's degree or lower. This is because more highly educated participants, despite ending with higher scores than less educated participants, also start with a higher score on the PreQ, such that LG is similar between the two groups.

¹ For example, when controlling for education, language, and country-specific variables, the regression estimates indicate that women obtain learning gains that are about 4 percentage points higher than men, on average. In addition, note that the sample average learning gains is 18 percentage points.

Box 2 continued

Simultaneous interpretation and translation of course materials do not seem to interfere with learning gains. Francophones and Lusophones both have statistically higher learning gains than Anglophones. They both start and end with lower scores relative to Anglophones but show a larger increase in scores between the PreQ and PostQ, which reduces the gap in knowledge between the groups by the end of courses.

Participants from FCS show the same learning gains as those from other countries but start from a lower pre-course quiz score. Moreover, participants from FCS show even further lower learning gains relative to others in virtual courses, as indicated by the negative coefficient of the interaction term for FCS participants in virtual courses. This result suggests that, moving forward, ATI should bias the admission of participants from FCS towards in-person courses.

The virtual modality decreased learning gains in FY21, there was an improvement in FY22, and these gains are not statistically different from those for in-person courses in FY23. The sudden move to virtual delivery in FY21 is reflected in lower statistically significant LG across participants. This was reversed in FY22, as ATI and participants adapted to the use of new technologies. In FY23, LG in virtual courses is not statistically different than the LG for in-person courses, even after screen fatigue has taken a toll. This can be due to a mix between screen fatigue and selection, either self-selection or ATI's selection of more motivated students for in-person courses.

B. Conferences, Webinars, Peer-to-Peer Research Seminars, and Outreach Events

ATI partnered with IMF CDDs to host 11 webinars, three Peer-to-Peer Research Seminar Series (P2PRS), and six outreach events in FY23 (Text Table 5). Some of these non-course events, were co-

organized with other RCDCs, and featured leading academics, former and current policy makers, and members of external partners such as United Nations (UN) and the World Bank. Table 3 lists all the ATI non-course CD events in FY23.

Outreach events

AFR conducted two outreach events—a Presentation and Press Conference on the Article IV Report for Mauritius and the 2022 Regional Economic Outlook (REO) for SSA. The Article IV Report for Mauritius was presented in hybrid form in May 2022. In December 2022, AFR's REO Report for Sub-Saharan Africa, entitled "Living on the Edge", was presented to 250 ATI Alumni and over 120 more people participated in the sessions in webinar format. The SSA REO highlighted four key policy challenges facing SSA: (i) addressing food insecurity, (ii) managing the shift in monetary policies, (iii)

CD Department	FY21	FY22	FY23
CD	5	7	4
FR	14	10	7
AD	1	1	2
.EG	1	0	3
ТА	3	2	0
ИСМ	0	3	1
IN	0	0	0
PR	0	0	1
ES	0	2	2
otal	24	25	20
f which:			
Vebinar	11	14	11
eer-to-Peer	10	6	3
Dutreach	3	5	6

consolidating public finances amid tighter financial conditions and (iv) setting the stage for sustainable and greener growth.

In September 2022, ATI collaborated with AFRITAC South (AFS) and ICD to present its Climate Strategy.

Representatives from the EU, France, Japan, US, and UK in Mauritius attended and welcomed the



Presentation of the Fund's Climate Strategy at ATI

comprehensive and timely range of work underway at the Fund and ATI's plans to roll out this climate CD in the region.

TABLE 3. ATI – WEBINARS, VIRTUAL CONFERENCES, WORKSHOPS, PEER-TO-PEER RESEARCH SERIES, and OUTREACH IN FY23

Department	Event	Dates
	ATI Steering Committee - Ghana	Jun. 08, '22
Institute for Capacity Development (ICD)	Virtual Conference on Macroeconomics of Pandemics	Jul. 06, '22
	Outreach Meeting with Ambassadors to discuss ATI/AFS work on climate change	Sep. 26, '22
	Joint Webinar - Fintech and Financial Inclusion and The Case of Bangladesh	Sep. 28, '22
African Department (AFR)	Outreach: Article IV (Mauritius) - Presentation and Pres Conference	May 10, '22
	HLC on Promotion of Good Governance - Botswana	Jun. 13-14, '22
	IMF – AFR High Level Policy Dialogue on Inequality: Developments and Policy Challenges in the Post-COVID environment	Sep. 20-21, '22
	Outreach: Regional Economic Outlook for Sub-Saharan Africa	Dec. 09, '22
Final Affairs Department (FAD)	How to Achieve Inclusive Growth - Launch Book	Jun. 22, '22
Fiscal Affairs Department (FAD)	Policy Responses to High Energy and Food Prices	Jan. 26, '23
	Transparency of Beneficial Ownership Regional Webinar - IMF/EUGF Event	Jul. 13-14, '22
Legal Department (LEG)	AML/CFT Training Seminar on VA and VASPs	Dec. 12-15, '22
	Addressing Gender Inequalities through Fiscal Law Design	Mar. 22, '23
Monetary and Capital Markets Department (MCM)	FX Reserves Risk Management webinar	Mar. 28-30, '23
	Outreach: Spring 2022 WEO - Chapter 2 - Private Sector Debt and the Global Recovery	May 11, '22
Research Department (RES)	Outreach: Fall 2022 WEO - Analytical Chapters	Dec. 01, '22
Strategy and Policy Review Department (SPR)	Gender mainstreaming strategy outreach	Jan. 30, '23
Country	Peer to Peer Research Series Event	Dates
BEAC	Introducing a macroeconomic model for a small open monetary union of oil-exporting developing countries (Presenter - Mr. Essiane Nelson; Moderator/Chairperson - Mr Carlos De Resende; Discussants - Mr. Valeriu Nalban, Mr. Diego Rodríguez Guzmán; Number of Attendees - 617)	Oct. 19, '22
Cape Verde	A Single Currency for the Economic Community of West Africa (Presenter - Mr Ari Aisen; Moderator/Chairperson - Mr Carlos De Resende; Discussants - Ms. Priscilla Muthoora, Mr Evaldo Baptista; Number of Attendees - 454)	Feb. 28, '23
WAEMU and ECOWAS	Governance and Economic Growth (Presenter - Mr Idrissa Diagne, Ms Mariama Cisse; Moderator/Chairperson - Mr Sukhwinder Singh; Discussants - Mr Arsene Kaho, Mr Marcel Nshimiyimana; Number of Attendees – 228)	Mar. 31, '23

Source: ATI Staff

The IMF's Research Department (RES) collaborated with ATI on two outreach events: the

presentation of the Spring and the Fall World Economic Outlook (WEO) reports. The Fall WEO attracted almost 200 participants and included presentations by RES staff on chapter 2 (wage dynamics post–COVID-19, with particular emphasis on avoiding wage-price spiral risks) and chapter 3 (labor market implications of the green economic transition). The Spring 2022 WEO presentation was also well attended, with 345 participants. The presentation focused on the analytical chapter about the nexus between private sector debt, particularly after COVID-19, and the global recovery.

ATI worked with SPR's Inclusion and Gender Unit on a presentation of the 2022 IMF Gender Strategy. The



Presentation of the Fund's Gender Strategy in ATI

presentation kicked off a course on *Gender Inequality and*

Macroeconomics and covered the main objectives of the strategy, including by discussing examples of how the gender dimension is being incorporated in IMF surveillance, lending, and CD activities.

Webinars and Conferences

ATI hosted 11 webinars and conferences with the support from ICD, AFR, FAD, and LEG. These covered both conjunctural policy questions (i.e., responses to pandemics and rising food and fuel prices) as well as emerging priority topics in Fund work such as digitalization, gender and inclusion and governance. All events on these priorities, as well as those that were held in collaboration with other capacity development centers, are further described in Section I.C.

Three events were organized under the umbrella of ICD. The first was a webinar on *Fintech and Financial Inclusion: The Case of Bangladesh*, jointly organized with the IMF's Singapore Regional Training Institute (STI) and South Asia Regional Training and Technical Assistance Center (SARTTAC). Section I.D provides more details. A second event was the online Conference on *Macroeconomic of Pandemics*, highly pertinent for the post-COVID era and attended by 403 participants.



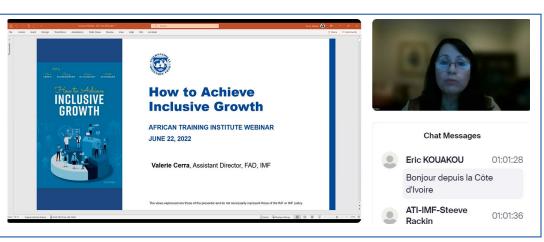
Steering Committee FY22 in Accra, Ghana

In FY23, ICD also co-organized the FY22 Steering Committee Meeting in Accra, Ghana, which was chaired by the Deputy Minister of Finance of the Republic of Sierra Leone. The meeting was attended by 78 officials from 12 member countries, along with representatives from contributing partners such as the European Investment Bank, the People's Bank of China, South African Reserve Bank, and Germany's Federal Ministry of Finance. Steering Committee members and observers commended ATI for its swift response to the COVID-19 pandemic. and adaptation to the virtual environment. The Committee recommended continued implementation of the endorsements from the 2019 Steering Committee Meeting including scaling up operations, increasing engagement with new priorities, and adopting new modalities of delivery moving forward to reach a wider audience at lower marginal cost. Overall, ICD's participation in the meeting helped reinforce the importance of ATI's mission supporting its member countries' responses to multiple economic shocks.

AFR collaborated on two webinars and conferences. A High-Level Conference on Governance and Anti-Corruption co-organized with AFR, the Government of Botswana, and the African Union took place in June 2022. In September 2022, ATI and AFR also collaborated on a webinar entitled *Inequality: Developments and Policy Challenges in the Post-COVID Environment*, which provided a platform for policymakers, academics, Civil Society Organizations (CSOs), the World Bank, and IMF management to exchange views on the topic of inequality in Sub-Saharan Africa and Latin America.

The IMF's Fiscal Affairs Department also leveraged ATI for two events highly relevant for SSA. The first webinar was for the launch of the book "How to Achieve Inclusive Growth" in June 2022 by Valerie

Cerra, one of the book's editors. Attendance of over 200 participants reflected large interest in the topic (which is mirrored in



the demand for ATI's Inclusive Growth course). The presentation discussed an inclusive growth framework for policy design along which the book is structured and highlighted findings, including the role of fiscal policy and macroeconomic stability for inclusive growth, private sector inputs, the impact of globalization, climate change, and management of resource-based wealth. The second webinar was on the impact and policy responses to high energy prices following Russia's invasion of Ukraine.

FY23 also witnessed continued strong engagement with the IMF's Legal Department. Working with the EU-funded Global Facility project for Anti-Money Laundering and Combating the Financing of Terrorism (AML/CFT), LEG organized a well-attended regional webinar on Transparency of Beneficial Ownership (BO). Topics discussed included the BO technical requirements, sources of BO information, establishment of a BO disclosure system, and practical implementation of centralized BO registries. LEG also collaborated on a four-day webinar entitled *Virtual Assets and Virtual Assets Service Providers and Central Bank Digital Currencies* in December 2022 where attendance exceeded 500 participants at times. Finally, as part of the Fund's work on gender, LEG presented its work at ATI on *Addressing Gender Inequality through Fiscal Law Design.*

Demonstrating the Fund's ability to convene across the globe, MCM collaborated with ATI on a three-day webinar on *FX Reserves Risk Management*. This webinar brought together practitioners in

foreign exchange (FX) reserves management from the Bank of Israel and the Bank of Brazil alongside MCM experts (Section I.C).

Peer-to-Peer Research Seminars

Since 2021, AFR and ATI have partnered on the Peer-to-Peer Research Seminar (P2PRS) series. The series aims to broaden regional research networks and foster discussions and learning around relevant policy issues in SSA. Government officials can use this platform to showcase their analytical

work and discuss and collect feedback from peers from different countries, academics, IMF staff, and other relevant parties. Papers are nominated by a

INTROD Comment définir la liquidité globale ? - Concept multidimensionnel (BR, 2011) sans définition consequelle dans la		I.	60	
Intérature. = Point commun: son développement associé au sentiment de « global ease offnancing ». = Pourquoi cette thématique ? = Son développement est source d'instabilité tant dans les pays émergents, que dans les pays	0- 0- 10- 10- 8-	Nady RAPEL	Chat Messages	01:08:33
e principal de l'article ret analyser les conséquences évolution sur les pays ts destinataires, notamment	60 - et er er da 66 60 et el ego 11 1 2 1 14 Eguers 1: Clobal liquidty inficiator based on monetary aggregates (SCOP)		Good afternoon all, from ⁻ Gambia	The
du point de vue de la politique monétaire.			Monique Newiak IMF	01:08:54
			Good afternoon from Sier	raleone

selection committee and translated into English, French and Portuguese, and presented virtually with simultaneous interpretation in the three languages. Since its inception, 16 seminars have been held, three of them in FY23.

Staff from the Bank of Central African States (BEAC) presented a paper on "Introducing a macroeconomic model for a small open monetary union of oil-exporting developing countries". The paper proposed a semi-structural, multi-country New Keynesian model for the countries in the Central African Economic and Monetary Community (CEMAC). The model, which incorporates several key aspects of the CEMAC institutional and economic setup—such as the importance of the oil sector for countries in the monetary union, macro-financial linkages, debt stabilization as a goal for fiscal policy, central bank liquidity injections, and a fixed exchange rate regime—provided insights on how the central bank could respond to various shocks, while accounting for the asymmetric effects across the different countries in the monetary union. Attendance was outstanding, both in the number of participants (617) as in the lively exchanges on the implications of such a model. Working as discussants, IMF staff provided suggestions and highlighted the potential of the model in for policy analysis forecasts for the CEMAC region.

An economist from the Central Bank of Cabo Verde presented his research paper "A Single Currency for the Economic Community of West Africa". The IMF Resident Representative for Nigeria and ATI staff served as discussants. The paper used the literature on optimal currency areas to assess the extent of business cycle synchronization and convergence of inflation rate in ECOWAS countries, and the potential inclusion of more countries into the economic area. Over 400 participants joined the seminar and engaged with questions and comments.

Two staff from Senegal's Ministry of Economy, Cooperation and Planning and the Directorate-General of Planning and Economic policies, presented research on governance and economic growth focusing on WAEMU and the Economic Community of West African States (ECOWAS). The speakers assessed the impact of selected governance variables on growth using a generalized method of moments in panel data. The main findings suggest that governance indicators have a positive effect on growth, including government effectiveness and control of corruption. Moreover, the negative impact of corruption on growth is more pronounced in resource rich countries. Chaired by ATI's Director, staff members from AFR's Governance Group acted as discussants and highlighted the contribution of the research to the literature and provided suggestions to improve the work and its scope. The seminar was attended by 228 participants.

C. Engagement on Emerging Fund Priorities, Training-TA Synergies, and CD Related to Fund Surveillance and Programs

Emerging Fund Priorities

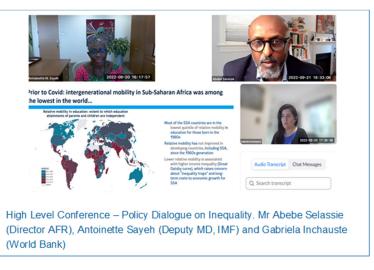
ATI's FY23 workplan placed emphasis on CD activities related to climate, gender, digitalization, and governance. Eight courses, five non-course events, and one high-level conference were organized on these topics. In addition, other priorities for ATI membership, such as pandemics and nowcasting were also discussed.



Pandemics

ATI delivered several events on the challenges of the post-covid world.

The webinar entitled *Inequality: Developments and Policy Challenges in the Post-COVID Environment,* which was held in September 2022, was a collaboration with AFR. The exchange between Latin American and African policymakers, academics, CSOs, the World Bank, and IMF management attracted huge interest (over 6000 followers across social media) and highlighted two key takeaways. First, it is critical to act now to prevent widening inequalities within and between countries and continents. Prolonged inequality can have long-lasting negative consequences for economic, social, and political stability. Second, recent shocks have reinforced the importance of strengthening countries' social protection systems. Targeted support for the most vulnerable groups is the most effective way to reduce inequality. During the webinar, several SSA countries, including Senegal, Rwanda, Mozambique, and Togo, showcased their progress in strengthening social



protection systems, leveraging technologies and digitalization to facilitate their implementation. The event was attended by senior IMF officials (including Deputy Managing Director, Ms. Antoinette Sayeh), Professors Francisco H.G. Ferreira (London School of Economics), Robert Darko Osei (Institute of Statistical, Social and Economic Research at the University of Ghana), and Merike Blofield (German Institute for Global Area Studies), as well as representatives from as the World Bank and Oxfam International.

Finally, ATI continued to deliver the highly demanded course on the *Macroeconomic of Pandemics* followed by a virtual conference on the same topic. The course covered epidemiology concepts and models and tools that can be integrated into macroeconomic frameworks to help understand the transmission mechanisms of a pandemic shock and the appropriate policy responses. The course was attended by 23 participants from 11 SSA countries, and the lectures were presented by leading academics—Professors Mathias Trabandt (Göethe University), Sergio Rebelo, and Martin Eichenbaum (both Northwestern University)—along with ICD staff and the ATI Deputy Director. The conference was attended by over 400 participants and also featured prominent academics such as Per Krussel (Stockholm University) and Nicholas Bloom (Stanford).



Virtual Conference on *Macroeconomics of Pandemics*, featuring discussions between Per Krussel (Stockholm University), Nicholas Bloom (Stanford), Sergio Rebelo (Northwestern University, Martin Eichenbaum (Northwestern University), Aysegul Sahin (UoT Austin), Alberto Cavallo (PriceStats) and Diego Rodriguez (World Bank)

Governance and Anticorruption

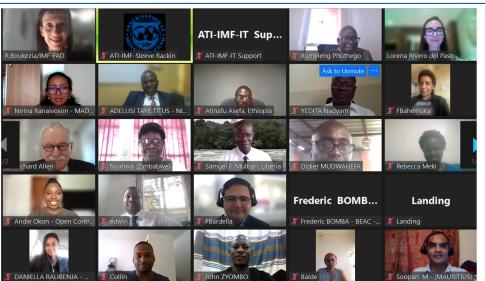
ATI hosted one high level conference and one course on Governance and Accountability. In June 2022, the High-Level Conference on the Promotion of Good Governance and Fight Against Corruption webinar was jointly organized by ATI, AFR and the Department of the Economic Development, Trade, Industry and Mining (ETTIM) of the African Union Commission (AUC), in Gaborone, Botswana. This high-level, two-day event on one of the Fund's priority topics for the SSA region, provided



High-Level Conference: Promotion of Good Governance and Fight Against Corruption, Gaborone, Botswana.

a platform for officials from the IMF, AUC, African countries' governance and anti-corruption agencies, and policymakers, representatives of other international organizations—e.g., Transparency International and International Organization of Supreme Audit Institutions (INTOSAI)—as well as from the private sector and academia, to discuss the macro-critical impacts of poor governance and corruption. The conference also discussed the benefits derived from good governance and improving anti-corruption frameworks to promote economic growth, job creation, and poverty reduction, in line with the UN's Sustainable Development Goals and the AUC's Agenda 2063. In addition, the conference discussed capacity development needs, in the SSA region, on governance and corruption issues and the newly released IMF book—*Good Governance in Sub-Saharan Africa: Opportunities and Lessons*, co-edited by former ATI Director, M. Abdoul Wane. The event included Botswana's Secretary for Development and Budget, Mr. Olesitse Masimega, IMF Deputy Managing Director, Ms. Antoinette Sayeh and Bank of Botswana' Governor, Mr Moses Pelaelo. The event was attended by over 200 participants, both in person and virtually.

The training course on "Building Institutions to Fight Corruption in Sub-Saharan Africa (SSA)" focused on fiscal governance and was delivered by FAD to 40 officials from 20 SSA countries in March 2023. The course is built around the IMF's 2018 Enhanced



Framework for Governance and focused on revenue and expenditure management, state owned enterprises, extractive industries, and fiscal issues of emergency financing. A module on the role of digitalization in curbing corruption closed the session and was of keen interest given the challenges most countries are facing when it comes to digitizing public finances. The course included specialized contributions by 17 staff and experts from FAD, LEG, and FIN. The workshop welcomed seven external speakers, including a representative of the Global Fiscal Transparency Initiative, the director of the Open Contract Partnership in Africa, the Deputy Auditor General of Mali, INTOSAI Development Initiative (IDI) members, and the Acting Director of Treasury of South Africa. The event triggered extensive discussions and confirmed the importance of the course and the increasing interest in anti-corruption and governance reforms in SSA.

Box 3. ATI's Climate Change Capacity Development Strategy (CCCDS)

Sub-Saharan African countries are among the most vulnerable to climate change. Vulnerabilities reflect high reliance on rain-fed agriculture, limited access to insurance and other financial constraints, elevated levels of poverty, and limited adaptation

Following the appointment of a Long-Term Expert (LTX) on the nexus between Macroeconomics and Climate, ATI has developed its Climate Change CD Strategy (CCCDS). The CCCDS aims to help countries integrate climate considerations in their policy frameworks and implement policies that support resilience building. It is informed by the Fund's Climate Strategy, designed in close consultation with ICD, and reflects critical inputs from country authorities and external partners, including the EU and the Foreign, Commonwealth and Development Office (FCDO). Staff from ATI and AFS have been collaborating with colleagues from IMF headquarters (HQ) to support the deployment of the CCCDS.

The CCCDS includes a combination of training, jointly delivered with HQ staff, seminars/webinars, and peer-to-peer events. It consists of 5 pillars:

- (1) **Training:** Coordinated by CDDs, courses cover general macroeconomics of climate issues, and more specialized topics (e.g., fiscal risks).
- (2) **Workshops:** Combine some of the training material with hands-on introduction to climate-related models and tools being developed at the Fund, such as the Climate-Public Investment Management Assessment (C-PIMA) and green Public Financial Management (PFM).
- (3) Peer-to-peer events: Mostly virtual events that bring together Fund staff and country officials to exchange views on issues of practical relevance, promote knowledge sharing, and discuss research conducted by SSA officials.
- (4) **Climate Seminar Series**: The series will introduce critical climate-related issues to a general audience through presentations by both academics and practitioners.
- (5) **Technical assistance**: TA will rely on in-country ICD missions to promote capacity building and the use of tools that can enable country authorities build know-how related to the integration of climate in macroeconomic frameworks and enhance their interaction with Fund teams on climate-related issues.

With the support from ATI's LTX for climate, several courses on the topic have been delivered in FY23 at ATI, AFS and other locations in SSA. These include the *Macroeconomics of Climate Change* (ATI), *Fiscal Risks and Climate Change (AFS)*, and a joint ATI-AFE innovative workshop to seven AFE countries on *Climate Change and Macro-Financial Policies* that brought together staff from ICD, RES, MCM, and FAD, as well as donors (EU and FCDO). Region-wide webinars were organized jointly with MCM on *Climate Change and Financial Sector Risks*, and one country-level webinar was organized for the staff of the South Africa Reserve Bank.

ATI will continue to strengthen its CCCDS strategy in FY24. The implications of the CCCDS for the FY24 work program are discussed in Section II.A.

Box 4. Mainstreaming Gender: The 2022 IMF Gender Strategy and ATI Initiatives

The IMF's Executive Board approved the Fund's first gender strategy in July 2022. The strategy aims to mainstream gender issues into the IMF's core operations, including surveillance, lending, and CD. It builds on four pillars: (i) data and modeling tools for policy analysis; (ii) an enabling governance framework, including a supportive internal structure, for evenhanded implementation; (iii) external collaboration, and (iv) efficient utilization of resources and opportunities for exploiting economies of scale.

There is large potential to mainstream gender into capacity development. The vision is to (i) integrate CD on gender with surveillance and lending, as it is the case with all CD streams; (ii) provide more country-specific TA and training, and (iii) add gender-disaggregated analysis to existing CD products (e.g., TA on public financial management or the financial sector surveillance review).

ATI has been an early adopter of gender in CD. Even before the approval of the Fund's strategy, given increasing demand by its membership for training on macroeconomic and gender and gender-responsive budgeting, ATI has proactively delivered training and offered peer-learning opportunities, including:

- **Peer-learning workshops, organized jointly with UN Women,** with Francophone and Lusophone participants to discuss gendered policy solutions at the onset of the pandemic (February 2020).
- Collaboration with AFR and FAD to pilot a five-day training on **gender-responsive budgeting** (January 2021).
- Collaboration with UN Women, AFR, and ICD, to deliver the first IMF training **on Gender and Macroeconomics** (February 2022).
- The first in-person delivery of the new ICD external curriculum course **Gender Inequality and Macroeconomics**—the development of which was informed by the Gender and Macroeconomics course piloted at ATI (January 2023).
- Collaboration with LEG on a webinar on Addressing Gender Inequalities through Fiscal Law Design (March 2023).

Interest in gender issues in sub-Saharan Africa is strong. Outreach on the IMF's gender strategy in the context of the most recent offering of the course on *Gender Inequality and Macroeconomics* confirmed strong interest in the topic in Sub-Saharan Africa (SSA). ATI's future work programs, under the guidance of its Steering Committee and with the financial support and collaboration of external development partners, will continue to offer various CD events to build knowledge and provide tools for gender analysis from a macroeconomic perspective and learn from the experiences of SSA countries.

Box 5. Digital Currency Innovations in SSA: Balancing Opportunities with Risks through Capacity Building

Digital currencies are rapidly gaining ground in SSA. Mobile money transactions in SSA amounted to USD 698 billion; Nigeria's central bank has introduced the e-naira and 11 other national central banks are considering adopting central bank digital currencies (CBDCs); and Nigeria and Kenya were among the top twenty adopters of cryptocurrencies globally in 2021 (October 2022 Regional Economic Outlook for SSA).

Digital currency innovations promise to improve financial inclusion at relatively low costs but also carry risks. Electronic money (mobile money, CBDCs, and cryptocurrencies) eliminates the need for the physical transfer of cash. It can thus help countries meet financial inclusion goals, especially where bank account ownership remains limited. Moreover, by enabling faster and cheaper transactions, it can significantly reduce the cost of sending remittances—a significant source of income for many households in SSA. Electronic money nevertheless carries risks to macroeconomic and financial stability since they can be used for speculative purposes and to circumvent capital controls. Moreover, in the case of cryptocurrencies, limited traceability of transactions creates opportunities for illicit activities.

The IMF's 2021 Digital Money Strategy recognizes the key role of the Fund in helping its membership reap full benefits of digital currencies while managing risks. The widespread adoption of digital money raises a range of policy questions relating to consumer protection, financial integrity, interactions with macroeconomic and financial policies, and implications for the International Monetary System (IMS), which the Fund is mandated to oversee. The Digital Money Strategy highlights the importance of the Fund's CD, especially in low-income countries, in helping navigate these complex challenges by strengthening regulatory and supervisory frameworks and boosting the technical capabilities of central banks.

In line with this strategy, ATI has hosted a growing number of CD events on Fintech and CBDCs to help build capacity in SSA. ICD's financial sector policies workstream covers Fintech in several courses, including *Financial Development and Financial Inclusion*, *Central Bank Digital Currencies*, and *Fintech Market Development and Regulatory Implications* (FMDRI). MCM's training has focused on CBDCs and on the regulation and supervision of Fintech. ATI also collaborated with LEG in FY23 to offer a webinar on *Virtual Assets (VAs) and Virtual Assets Service Providers (VASPs) and Central Bank Digital Currencies*. This webinar is part of a broader project by LEG which also includes targeted engagement with the Fund's Training Institutes to assist with legal drafting; and, understanding of money laundering/terrorism financing (ML/TF) risk and effective AML/CFT supervision.

ATI's workplan for FY24 provides for continued engagement on Fintech with its membership. ICD will provide training on FMDRI and CBDC (ICD), while MCM will offer courses on *Thinking Through Central Bank Digital Currencies* and *Selected Issues in the Regulation and Supervision of Fintech*. In addition, non-course CD events will also explore interactions between Fintech and other megatrends/emerging priority areas of the Fund such as Govtech, governance, and gender.

Exploring Training-TA Synergies and Boosting Engagement on CD Related to Fund Surveillance and Programs

To strengthen TA-Training synergies, courses were prioritized by the demand of member countries and in coordination with Regional Capacity Development Centers (RCDCs) and country representatives. This section highlights specific events that particularly boosted these synergies. In addition to these, ATI started discussions with country authorities and/or IMF CDDs to explore the needs and scope for TA on macroeconomics frameworks for Angola and Zimbabwe.

Building on ATI's Climate Strategy (Box 3), the Institute collaborated with AFRITAC East and ICD to organize a workshop on Climate Change and Macro-Financial Policies at the Kenya School of Monetary Studies, Nairobi (March 2023). Following from the MCC course, this was the first workshop to bring together staff of ICD, FAD, MCM, and RES to showcase the Fund's analysis and tools on climate change. As part of the ATI CCCDS, activities like this aim at supporting future engagements of countries in the region with the Fund in the context of financing under the new Resilience and Sustainability Trust (RST). Twenty-five participants from Ethiopia, Kenya, Malawi, Rwanda, South Sudan, Tanzania, and Uganda were exposed to a wide range of topics, including climate risks and vulnerabilities, mitigation policies, building resilience through adaptation policies, and managing fiscal and financial sector risks. Participants were also introduced to several tools that the IMF has been developing to integrate climate change and natural disasters into policy frameworks, including the: Carbon Pricing Assessment Tool (CPAT); Debt, Investment, Growth, and Natural Disaster Tool (DIGNAD); Natural Disasters and Debt Dynamics Tool (ND-DDT); Fiscal Risks Toolkit; and C-PIMA. Several donors participated virtually in the workshop, and staff from the U.K.'s Foreign, Commonwealth & Development Office delivered an overview of the work of the U.K. Taskforce on Climate Finance. This broad focus enabled participants to better identify the various macro-financial linkages associated with climate change, refine their policy priorities, and understand how the Fund can help member countries respond to climate change. They applied the tools and concepts to deliver presentations connecting climate-change vulnerabilities in the region, adaptation and mitigation policies, priorities, and financing options, Participants also appreciated the peer-learning aspect of the workshop, noting that it would allow them to better integrate climate considerations into their policy documents. Several of them remarked that this was the first time they had been exposed to the macroeconomic and financial dimensions of climate issues in such a structured



ATI and IMF staff with the Governor of the Central Bank of Kenya (left), and with (right)

manner and expressed enthusiasm for follow-on country-level training and technical assistance to promote knowledge dissemination on climate-related issues.

A four-day webinar on Virtual Assets and Virtual Assets Service Providers, and Central Bank Digital Currencies, was held during December 12th-15th, 2022 with the collaboration of LEG and participation from LEG's AML/CFT regional advisor for Africa. This webinar attracted a very attentive audience of more than 500 participants, many of whom from countries where these areas are still in the early stages. The workshop examined the key concepts of Virtual Assets (VAs) and Virtual Assets Service Providers (VASPs) and the ways in which risks related to VAs can be assessed, along with the elements required for an



effective AML/CFT legal framework. Licensing/registration, preventative measures and supervision were covered, with particular emphasis on how they apply to the VASP sector. The way in which VAs might change how financial intelligence is processed and financial crimes are investigated and prosecuted were also discussed along with the challenges posed by VAs for asset confiscation. The workshop also covered CBDCs with a specific focus on understanding the financial integrity risks linked with their implementation and use.

The webinar *Managing Multiple Crises: Commodity Price Shocks and Food Insecurity* was held on January 26th, to discuss policy options in the face of high food and oil prices, which are of particular importance in SSA due to climate change but exacerbated with Russia's invasion of Ukraine. The first session was focused on Fiscal Responses to Food and Energy Crisis and included presentations by IMF staff from FAD and policymakers from Senegal. The second session was focused on Climate Change and Chronic Food Insecurity and included presentations from members of AFR, RES, SPR and the World Food Program, WFP. A total of 180 participants attended.

ATI increased its engagement on debt issues to respond to growing concerns about debt levels in SSA in the post-COVID environment. In addition to courses by FAD, LEG and SPR covering debt sustainability— including the IMF Framework for Low-Income Countries (LICs)—and debt restructuring, ICD's *Fiscal Sustainability* course, delivered in April 2023, examined the links between fiscal sustainability, macroeconomic stability, and inclusive long-term growth. It also discussed fiscal risks, long-term fiscal pressures as well as debt management strategies. The course featured ICD's *Debt Dynamics Tool* (DDT), a simple tool developed especially for data and capacity-constrained environments to illustrate public debt dynamics and analyze the impact of various shocks on public debt trajectories.

Course participants had the opportunity to customize the tool with their countries' data and projections, present their results, and discuss the usefulness of the tool for their work.

The Webinar on FX Reserves Risk Management discussed the application of the Enterprise Risk Management (ERM) strategy to the management of FX reserves. This webinar is another example of ATI's efforts to support Fund TA and to gauge interest in a topic that has not been covered in ATI's

curriculum to date. The Fund has provided considerable TA on foreign exchange and foreign reserves management over the past years to 12 countries in SSA. This topic is of great relevance for the region given limited reserves buffers. Moreover, many SSA countries rely on pegging the exchange rate for their nominal anchor and price stability, in a context of structural current account and fiscal deficits. Others are reforming their monetary policy



Speakers in the FX Reserves Management Webinar from IMF, Bank of Israel, and the Central Bank of Brazil.

frameworks towards more flexible exchange rate regimes, in a context of enhanced insertion in international capital markets. Although these issues are discussed in several ATI courses (e.g., ERP, MP, FPP) from a policy viewpoint, this topic had not yet been covered by ATI from a practical operational perspective. Experts from the Central Bank of Brazil (the Head of the Sustainability and International Portfolio Investors Unit and a Senior Consultant from the Corporate Risk Department), and the Bank of Israel (the Deputy Governor, the Head of Strategic Management, and the Head of Risk Management), and MCM staff shared their insights with over 200 participants, including country authorities and officials from all over SSA. The discussions were moderated by the Director of ATI, Sukhwinder Singh.

D. Collaboration with Training Partners and Use of Facilities

ATI maintained its partnerships with other institutions during FY23, indicating its commitment to collaboration and cooperation in delivering CD in SSA. In addition to partnering with other IMF CDDs, ATI jointly organized CD events, took steps to deepen cooperation with SSA research bodies and collaborated in the delivery of training with the Southern Africa Development Commission (SADC), on a refresher course on *Macroeconomic Diagnostics and Surveillance*, and the World Bank, on a conference on inequality and governance.

ATI and the Africa Economic Research Consortium (AERC) have also agreed on a Memorandum of Understanding (MOU) to increase collaboration between the two institutions, building on the existing AFR-AERC engagement. With both institutions involved in providing CD in Africa, albeit focusing on different recipients, the MOU explores opportunities for collaboration on research about relevant policy topics for the region—e.g., poverty and inequality, economic integration, finance mobilization.

ATI supported TA and training by other AFRITACs. As per usual practice, ATI FY23 workplan was designed with a view to providing general training to support TA projects led by AFRITACs in more specialized topics and, also, to complement (not compete with) their delivery of training. The goal is to continue deepening collaboration with AFRITACs to create synergies between training and TA, and coordinate the training provided at ATI with the workstreams for the TA projects. For Instance, ATI staff collaborated in the delivery of Financial Programming Policies and Nowcasting in AFW2 and AFS, respectively. In addition, AFS has used ATI's physical and virtual training facilities, along with IT and



ATI Deputy Director and participants from Cabo Verde in AFW2 during the FPP course in Ghana

interpretation resources, in over 20 events (Table 4). AFS advisors also participated in the delivery of ATI courses (e.g., *Monetary Policy Frameworks and Operations, Fiscal Sustainability,* and *Financial Market Infrastructures: Principles and Practices*).

ATI has also engaged in cross-center collaboration. ATI staff collaborated in deliveries of the course *Exchange Rate Policy* course in CEF (Kuwait) and CDOT (Thailand). Efforts with others RTCs are on a collaborative and reciprocity basis, and ATI expects resources from these centers to be used in training for SSA in the future.

Jointly with SPR and the World Bank, ATI hosted a course on *Debt Sustainability Analysis and Debt Sustainability Framework for Low Income Countries.* This week-long virtual course was delivered in French and was financed by ATI and the IMF-WB Debt Management Facility. The course was led by staff from the IMF and World Bank and was completed by 29 participants. The workshop presented the tools available for debt sustainability analysis and provided hands on training on how to use them as well as case studies.

Course	Partner	Dates	Language ¹	Number of Participants	% of Women
Fundamentals of Sound Central Bank Communication	AFS/AFE/AFW2	Jun. 13-15, '22	E	6	0
Corporate Governance	ATI/AFW/AFW2/A FC/AFE	Jun. 13-14 Jun., '22	E/F/P	105	17
Modernizing Central Bank Communication	AFS/AFE/AFW2	Jun. 20-22, '22	E	7	14
Workshop on "Prudential Supervision of Cybersecurity – Off and On-site Assessments".	MCM	Jun. 27-01 Jul., '22	E	45	44
Development of PPI-Services	STA	Jun. 27-01 Jul., '22	E/F/P	35	51
Nowcasting	ATI	Sep. 19-30, '22	E/F/P	44	32
International Financial Reporting Standards 17 (IFRS 17)	МСМ	Sep. 26-30, '22	E/F/P	43	49
Climate Risk and Financial Stability	MCM	Oct. 03, '22	E/F/P	63	37
Long Term Fiscal Sustainability and Climate Related Fiscal Risk	AFS/AFE/ATI	Oct. 17-21, '22	E/F/P	31	39
Digital Money: Balancing Innovation and Regulation for a new Frontier	AFE/AFW2	Oct. 24-28, '22	E/F/P	88	55
International Financial Reporting Standards 17 (IFRS 17)	МСМ	Oct. 24-04 Nov., '22	E/F/P	51	69
Central Bank Digital Currencies (CBDC)	ICD	Nov. 07-11, '22	E/F/P	21	57
Basic and advanced Market Development	AFS/AFE/AFW2	Nov. 14-18, '22	E/F/P	68	34
Fiscal Risks and Debt Sustainability	AFS/AFE/ATI	Nov. 14-18, '22	E/F/P	39	59
Real Sector - National Accounts	STA	Nov. 21-25, '22	E/F/P	24	46
Business Continuity and Disaster Recovery Planning	CCCDI Program	Dec. 05-08, '22	E/F/P	42	31
Induction training for new staff	MOFED[Mauritius]	Dec. 12-16, '22	E	27	78
Price Statistics Fundamentals	STA	Feb. 27-03 Mar '23	E/F/P	29	52%
Improving Transparency and Accountability in the public sector through adopting International Public Sector Accounting Standards (IPSAS)	FAD	Mar. 07-10, '23	E/F/P	49	47%
Workshop on Managing Sovereign Debt Portfolios in Adverse Market Conditions	AFS/AFE	Mar. 13-17, '23	E/F/P	Postponed	
Application of GovTech solutions to improve public financial	FAD	Apr. 10-14, '23	E/F/P	29	59%
Repo Market Development	AFS/AFE/AFW2	Apr. 11-14, '23	E/F/P	87	48%
Cross Border Payments in digital era	МСМ	Apr. 17-21, '23	E/F/P	Postponed	
Cyber Security – Examination Manual drafting	MCM	Apr. 24-28, '23	E	14	36%
Financial Development and Financial Inclusion	ICD	Apr. 24-05 May, '23	E/F/P	24	63%

Table 4. USE OF ATI TRAINING FACILITIES BY PARTNERS, FY23

Source: AFRITAC South staff

1E/F/P denotes courses delivered in English with French and Portuguese interpretation.

ATI and ICD collaborated with The Singapore Regional Training Institute (STI), IMF–South Asia Regional Training and Technical Assistance Center (SARTTAC) to deliver a webinar on digitalization. The webinar focused on the role of fintech to foster financial inclusion and its application in practice, featuring the case of Bangladesh as example. This peer-learning event, which highlighted two of the most pressing Fund's priorities—inclusion and digitalization—reached almost 500 participants from both Asia and SSA. The IMF Deputy Managing Director, Ms. Antoinette Sayeh delivered opening

remarks, while the Governors of the Bank of Korea and Central Bank of Kenya shared the experiences of their countries with digital money. The event also featured the Governor of the Bangladesh Central Bank, other government officials and private sector



representatives from that country, and IMF senior management and staff.

E. Fundraising Outreach in FY23

ATI stepped up its engagement in fundraising and outreach missions in FY23 to support the continued scaling up of its activities across different modalities. These missions consisted of visits to the Ministries of Finance and/or Central Banks of member countries to present ATI, and discussed services provided to countries visited, with a view to supporting the fundraising effort and assessing avenues for collaboration between ATI and these countries. Following up on letters sent in 2019 jointly signed by ICD and AFR Directors to ATI's membership that aimed at sensitizing ATI's membership on their need to financially contribute to the organization, several missions were organized in FY22 and FY23. These missions aimed to widen the list of contributing member countries by submitting country-tailored financial contribution requests to the 40 ATI member countries which had not yet contributed to ATI since the beginning of its Phase II.

In FY23, ATI reached out to many members for contributions and engaged with 14 of them in missions. Following three missions in late FY22 to Angola, Lesotho, and Mozambique, ATI's management had missions in FY23 to the Republic of Congo, Democratic Republic of Congo, Senegal, Côte D'Ivoire, Benin, Togo, Cabo Verde, Guinea Bissau, São Tomé and Príncipe, Kenya, Ethiopia, Uganda, Tanzania, and Seychelles.

These efforts are paying off, with new signed contributions from nine countries totaling US\$ 2.25 million, out of which US\$ 1 million have been fully paid.⁵ ATI is at different stages of negotiation with

the remaining countries visited in FY22 and FY23. It is worth mentioning that ATI received financial support from previous commitments over FY23, both from partners (China, Germany, and the European Investment Bank) and members (South Africa, Guinea, Malawi, Nigeria, Sierra Leone, Zimbabwe and the host country, Mauritius).

The Global Partnerships division in ICD (ICDGP), in parallel to ATI's own efforts to reach member countries, also reached out to external donors and development partners. Among these, are the European Union (EU) and the Japanese International Cooperation Agency (JICA). Following these efforts, ATI received the EU ambassador, Mr. Vincent Degert, and presented the current workstreams in areas of mutual interest: climate, gender, and governance. ATI also hosted a mission from the EU which examined on specific aspects of an EU-IMF umbrella agreement that has been negotiated and is now close to being completed. The



agreement will involve significant financial contributions from the EU to ATI for the first time. A new MOU is also currently being prepared with JICA regarding in-kind contributions.

Despite the progress, ATI's financial situation is still challenging and constrains both the scale and modality of operations. The proposed work program for FY24, which includes 44 courses and 33 non-course events, is currently not fully funded, reflecting shortfalls in financing mobilized to date relative to the budget included in the Program document for Phase II (Section III on Budget and Fundraising). Notwithstanding the first-time contribution to ATI by the EU expected in FY24, the persistence of a significant funding gap relative to the Phase II program document, will necessitate intra-year adjustments to the work program to reduce the number of in-person courses or even the total number of courses. The reprioritization of courses will depend to a large extent on when financing materializes, which is subject to uncertainty, but will remain guided by the same criteria used in the design of the FY24 work program, including the perceived unmet demand. Looking ahead to Phase III, together with financial support from development partners, contributions from member countries will play an important role towards the center's long-term financial sustainability.

⁵ These countries are Benin, Democratic Republic of Congo, Kenya, Mozambique, Senegal, and Togo, as well as Zambia, Madagascar, and Ghana.

PAGE INTENTIONALLY LEFT BLANK

SECTION II

PROGRAM FOR FY24

SECTION II. Program for FY24 The FY24 Work Program

ATI will continue to increase its training activities in FY24, building on experience and emerging lessons with post-COVID training modalities. Comprehensive health protocols, implemented with the resumption of in-person training in FY23 helped safeguard the health and welfare of staff and participants. Caps on the number of participants, guidelines on vaccination and mask-wearing, and weekly testing of staff and participants have enabled timely detection of COVID-19 and limited the positivity rate to less than 1 percent for all in-person ATI courses in FY23. Health protocols continue to be closely monitored and adapted to the evolution of the pandemic. In this context, mirroring broader trends towards a normalization of activities elsewhere, the target number of participants hosted on ATI premises will be increased to pre-pandemic levels (30, on average, per course), starting in FY24. In addition, the delivery of new IT equipment in FY24 will allow the center to host hybrid in-person/virtual events more effectively and reach larger audiences.

The FY24 workplan envisages a total of 44 courses across a range of delivery modes. Specifically, there will be 20 classroom courses in full virtual mode, 3 in blended format (of which two with an inperson component), 20 fully in-person, and 1 hybrid virtual/in-person. The work program reflects both the institutional priorities for CD and the evolving demand from ATI's membership and is aligned with the strong demand for training in the IMF's core areas of expertise (macroeconomics and finance) and growing requests for courses in the areas of climate change, digitalization, and gender.

The mix of virtual and in-person/hybrid courses balances the need to scale up ATI's operation with its budgetary constraints and may require further intra-year adjustments in the event of probable funding shortfalls in FY24. Switching delivery modes from virtual to in-person/hybrid more than triples costs on account of air fares and other associated expenses, including staff time.⁶ Thus, ATI plans to continue leveraging remote delivery technology, including for language interpretation, to increase operations at lowest marginal cost per participant while freeing resources for courses that are less suited for virtual engagement to avoid significant losses in learning gains. Typically, these tend to be courses which are highly technical and/or require more hands-on support for effective learning. In designing the FY24 work program, the calibration of the mix of virtual and in-person courses prioritized courses that registered the largest drops in learning gains between FY18-19 and FY20-23 to be held in-person. Notwithstanding three in-person courses financed by IMF CDDs and third parties, the work program is currently not fully financed, and ATI staff's estimates show that a funding gap of around \$ 1.6 million under conservative donor financing assumptions (Box 6 and Section III). Discussions are currently ongoing with IMF CDDs on the number of courses which may need to be delivered virtually or cancelled if intra-year adjustments to the work program are needed.

⁶ The ratio of costs of in-person to virtual courses is similar (around 3.4) for one-week and two-week courses.

ATI's FY24 workplan also contains 33 non-course CD events, including a high-level conference planned in early 2024 to mark ATI's tenth-year anniversary and a new seminar series on climate change. The non-course CD program of events aims to complement ATI's training and bring together leading experts, academics, as well as authorities in SSA—including members of ATI's steering committee, and ATI Alumni—to discuss both conjunctural and longer-term economic challenges for the region and policy solutions to address them. These non-course CD events help strengthen the links between IMF surveillance, lending and capacity development and foster collaboration with external development partners.

Non-courses events in FY24 will remain demand-driven, focusing on key policy priorities in the region. Scheduled webinars and the ATI's tenth anniversary conference, for example, will examine topics such as debt sustainability and debt management, anti-corruption, women's financial inclusion, and trade integration in a context of geoeconomic fragmentation. The new Climate Seminar Series will be one of the pillars of ATI's Climate Strategy to respond to increasing calls from its membership for capacity development in this area (see Box 3). The seminar series, planned as a monthly event (see Table 6), by shedding light on policy questions faced by the membership and showcasing the latest academic research on climate change, will provide valuable insights for further tailoring of the Fund's climate CD activities to meet the needs of SSA countries.

While administrative and physical capacity will not impose binding restrictions to ATI's activities in FY24, conservative budget projections for the next fiscal year suggest that the continued scaling up of ATI's operations will be difficult to sustain. The hiring of additional program officers (POs) in FY23—as approved by the Steering Committee in 2022—combined with a review of work processes to improve efficiency have helped eased administrative capacity constraints. A buffer in administrative capacity could theoretically be used to absorb shocks to the operations in FY24 and to further increase the number of CD events. Plans to recruit an additional IT administrator, as approved on a lapse-of-time basis by the Steering Committee, should also help. The occupancy rate for ATI conference rooms—which averaged around 40 percent in FY20, the last year before ATI switched delivery modes from in-person to fully virtual,⁷ and FY23—also suggests that there is scope to increase the number of in-person courses. The most binding constraint however is financial. Increasing the number of in-person courses delivered, entails additional costs.

For FY24, current budget projections and plausible assumptions about course costs point to the risk that the work program may not be fully funded. In the absence of additional financial resources to increase the resource envelope, this would require reprioritization of in-person courses and switch to more virtual offerings (Box 6). ATI is proactively engaging with departments to prepare contingency plans in the event of such a scenario, which could involve the same criteria for prioritization of courses used in the design of the FY24 work program. It will also explore options to reduce course costs, including

⁷ In FY20, 33 in-person courses were delivered until March 2020, when COVID-19 related restrictions were put in place. Nine courses were cancelled.

regionalizing course delivery through deeper collaboration with RTACs and the use of training and accommodation facilities offered by some CD agencies on the continent.

Box 6. Scaling up ATI operations: What are the Constraints?

ATI has been scaling up its operations since its inception and especially after FY18, when explicitly requested by its Steering Committee, adopting new delivery modes for training since 2020. ATI's FY24 work program envisages 77 CD events, of which 44 courses across an increasingly diverse range of topics. This threefold increase over the level of activities in FY19 (which consisted of 28 in-person courses) has occurred in a relatively short amount of time, given the disruptions to training in FY20 and much of FY21 due to the pandemic.

Administrative capacity, which had become stretched with increased activities, has been strengthened with the hiring of additional Program Officers. ATI's steering committee approved the hiring of additional Program Officers (POs) in FY23. The complement of 6 POs and an additional Research Analyst (RA) in FY24 is projected to generate productivity gains by freeing up the Chief Administrative Officer's (CAO) time for more strategic and managerial functions, including a full review of work processes. Thus, the average workload per POs is estimated at 36.9 weeks based on the proposed FY24 work program (see Table 5), below the full capacity estimate of 47 weeks.¹ Theoretically, this buffer could be used to offer an additional 13 in-person courses, 17 virtual courses, or 76 additional non-course events.

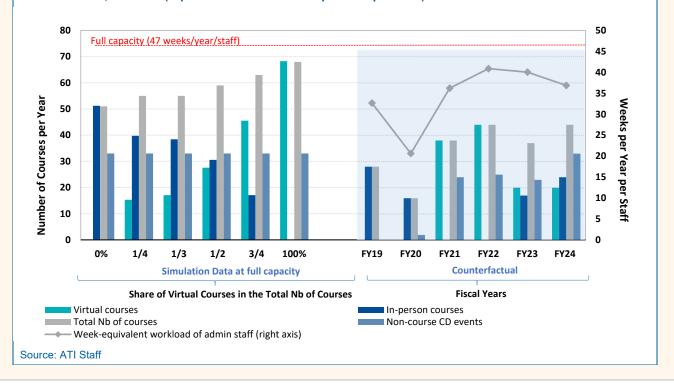
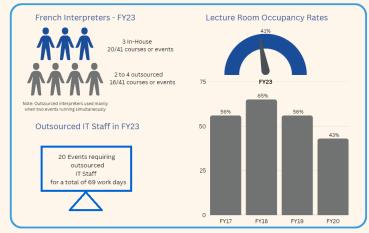


Figure 7: ATI Administrative Capacity Utilization Simulations under Full Administrative Capacity and Counterfactual, FY19-24. (Equivalent Weeks of Work per Year per Staff)

Box 6 continued

The strategy of continued scaling-up of operations will require additional resources. Higher levels of activities imply additional resource needs beyond administrative capacity. These include the availability of physical facilities (conference rooms), IT and audiovisual and communications (AVC) equipment and support, and language interpretation services. Data on these metrics up to FY23 suggest that there is scope for increasing the occupancy rates of ATI's conference rooms. However, the existing AVC equipment will require upgrades (scheduled for FY24) to sustain significantly higher levels of usage. In-house IT support and language interpretation services were already fully utilized. In FY23, backup support was needed for 16 out of 41 events for French language interpretation and 20 events for IT support.

Capacity Utilization at ATI



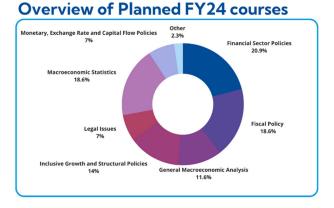
The main constraint to further increases in ATI's activities remains financial. The budget envelope and the costs of delivering courses (virtual or in-person) define something akin to a 'feasibility frontier' for ATI operations. Staff estimates suggest that the cost of switching from virtual to in-person delivery increases costs by a factor of about 3.4—this is similar for both one- or two-week courses—with the bulk of the additional costs accounted for by participants' travel and accommodation expenses. Considering (i) a total of 44 courses planned in the FY24 work program, of which 20 fully in-person, (ii) conservative assumptions about financing that can be mobilized in FY24 for training, (iii) an increase in average number of participants to 30 for in-person courses, and (iv) the effects of inflation, the in-person-virtual course feasibility frontier given the budget constraint allows a theoretical maximum of 41 virtual courses (with no in-person courses) or a maximum of 9 in-person courses (alongside 35 virtual courses). The cost of the FY24 program thus exceeds current conservative budget estimates, implying a financial gap of about US\$ 1.6 million (Section III). In the absence of additional funding, the work program may thus require intra-year reassessment and adjustments.

¹Counterfactual simulations on actual events data for FY19-22 show that ATI *would have been* operating below capacity with 6 POs and similar productivity gains over that period and that the increase in the number of events between FY22 and FY23 would have implied a 20 percent increase in workload of POs.

A. Training Courses

ATI's FY24 work program envisages a total of

44 classroom courses in FY24. Of these, 20 are expected to be delivered in full virtual mode and 24 in hybrid virtual/in-person, fully in-person, or blended modes (Text Table 6). This represents an increase in the total number of courses relative to FY23 (41). The number of in-person courses would remain broadly unchanged from FY23 while virtual offerings would account for most of the entire increase in training activities (Table 5 and Text Table 6). Considering the



average number of applicants (138) and participants (31) per course observed in previous years, around 1360 participants are expected in ATI courses in FY24, with an oversubscription ratio of 4.5, which is in line with the over subscription ratio observed before onset of the pandemic in FY20 (See Figure 1).

Demand from the membership and institutional priorities continued to be the main criteria

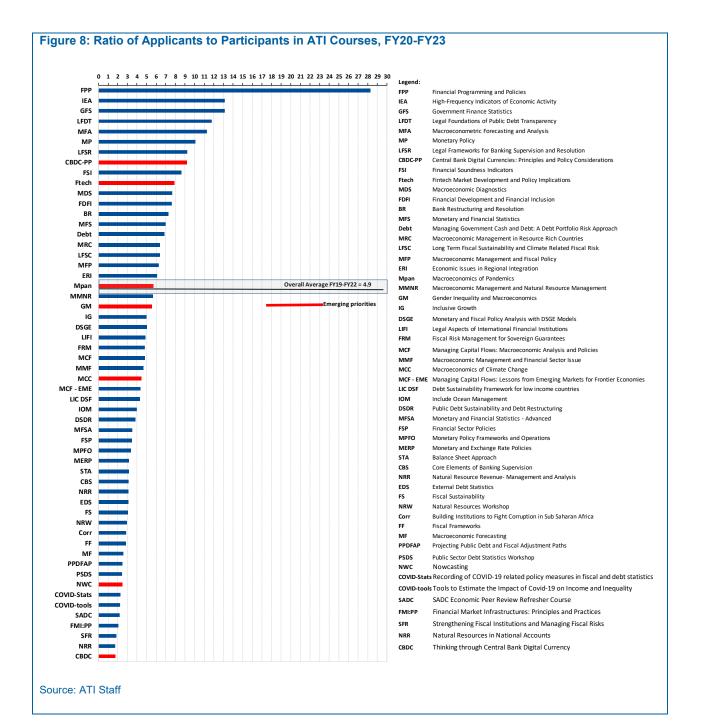
informing the course selection. In line with ATI's ongoing efforts to reduce excess demand, courses with larger oversubscription ratios (a proxy for unmet demand over FY20-FY23 (Figure 8) and registering at least 4.5 (out of 5) on overall satisfaction were prioritized. The training work program is also aligned with the CD work program of CDDs and RTACs in SSA-another important indicator of demand or policy priorities in member countries. Institutional priorities, articulated in the IMF's comprehensive surveillance review and AFR's Regional Strategy Note (RSN) for CD in FY24-26, were also key

CD Department				FY24 (Planned)			
	FY21	FY22	FY23	Total	Virtual	Blended	In-person ^{/2}
ICD	23	22	17	19	8	1	10
AFR	2	1	1	1	0	0	1
FAD	2	3	3	5	3	0	2
LEG	2	3	2	3	2	0	1
STA	6	6	7	8	4	1	3
мсм	2	6	6	6	3	1	2
FIN	0	1	1	1	0	0	1
SPR	1	2	1	1	0	0	1
RES	0	0	0	0	0	0	0
Total	38	44	38	44	20	3	21

decision factors along with recent *Regional Economic Outlooks* for SSA.⁸ As a result of this multi-faceted demand-driven strategy, ATI's FY24 training work program will include a diverse set of course offerings across core and new CD growth areas. Topics covered reflect current policy imperatives relating to fiscal

⁸ See Sub-Saharan Africa (imf.org).

consolidation and monetary policy normalization in the context of the Big Funding Squeeze (SSA REO, April 2023), digitalization, and reforms for greener and inclusive growth.



The choice of courses for delivery in hybrid virtual/in-person mode balances budget imperatives with considerations of effectiveness. The mix of virtual and hybrid/in-person courses was calibrated to ensure that the total number of courses remains within the budget envelope specified in ATI's program document with virtual training and the closer and more effective engagement of in-person training. The flexibility and cost-effectiveness of the new CD modalities critically facilitated the scaling up of ATI's

operations over the past few years and will continue to be leveraged alongside in-person courses to meet the significant demand for training in the region. Specifically, courses with large reductions in learning gains between FY18-19 and FY20-23 were selected for delivery modes that feature an in-person component, including hybrid, blended, and fully in-person courses.

As in FY23, ICD, STA, and MCM will remain the most active CD Departments (CDD) at ATI in FY24. There is strong complementarity between some of the courses offered by these three departments, notably in the areas of forecasting, digitalization, and climate change (See Text Table 5).

ICD will offer 19 courses across six broad categories: fiscal policy, financial sector policies, macroeconomics, monetary and exchange rate policies, quantitative methods, and structural policies issues. The Fiscal and Inclusive Growth and Structural Policies workstreams will account for the bulk of ICD courses, with the courses on emerging topics such as *Gender Inequality and Macroeconomics* and *Macroeconomics of Climate Change* covered under the latter category. ICD will repeat the offering of three relatively new courses which have been well-received and are in high demand. Two are under the heading of financial sector policies (*Central Bank Digital Currencies, Fintech Market Development and Regulatory Implications*) and the other under quantitative methods (*Nowcasting*).

STA will offer eight courses, including a new course on *Macro-relevant Environment and Climate Change Statistics (Introductory)*, which will be additional to existing courses on *Monetary and Financial Statistics* (Advanced), *High-Frequency Indicators*, *National Accounts Statistics*, *External Debt Statistics*, *Financial Soundness Indicators*, *Balance Sheet Approach*, and *Compilation of Balance of Payments Statistics*.

MCM will offer six courses on monetary policy and financial sector issues. Two courses will be on digitalization (as in FY23)—*Thinking through Central Bank Digital Currencies* (with participation from LEG) and *Selected Issues in Regulation and Supervision of Fintech* and a new course on *How to incorporate Climate Risks in the Regulatory and Supervisory Framework*. The *Monetary Policy Framework and Operations* course, for which there is significant excess demand, will for the second time be offered in fully virtual blended learning mode, with both a self-paced asynchronous learning component (1 week) and a virtual synchronous component (also 1 week). The week in between will be used for reflecting on the material learned in the first week of the course and preparation of presentations and questions for the final week of engagement.

FAD and LEG will deliver a combined eight courses at ATI. As in FY23, governance and anticorruption will be highlighted with FAD-led courses on *Building Institutions to Fight Corruption in Africa* and on *Strengthening Fiscal institutions and Managing Fiscal Risks*, as well as a new LEG-led course on *Legal, Organizational, and Strategic Approaches to Confronting Corruption*. FAD will additionally offer a course on *Tax Policy and Tax Administration: Theory and Practice* and two courses on issues in expenditure policy (*Subsidy Reform* and *Social Safety Nets*). LEG will again offer courses on *Legal aspects of International Financial Institutions*—jointly with the World Bank and the African Development Bank (AfDB)—and *Debt Sustainability and Debt Restructuring*.

SPR, FIN, and AFR will each deliver one course at ATI. The courses—*Debt Sustainability Framework for Low-Income Countries* (SPR), *Safeguards Assessments for Central Banks* (FIN with participation from LEG), and the *Refresher Surveillance Course for the SADC* (AFR)—were also offered in FY23. They provide analytical and conceptual foundations which can usefully support the Fund's CD, surveillance, and lending in SSA. **ATI's Climate Strategy will be deepened in FY24.** The CCCDS, described in Box 3, will be accelerated in FY24, as capacity increases at HQ and various projects on the development of analytical tools reach completion. The courses *Macroeconomics of Climate Change* and *Fiscal Risks and Climate Change* will be delivered again in FY24 (with an additional delivery of the MCC to AFS). With support from HQ, the delivery of the *Climate Change and Macro-Financial Policies* workshop would be expanded to other RTACs, starting with AFS in June 2023. Other deliverables include (i) two peer-to-peer webinars featuring policymakers from South Africa and Cameroon and (ii) a webinar with MCM on Climate risks in FSAPs, and (iii) another one from LEG on Central Banks and Climate Change. Additional webinars would feature climate tools and, also, a high-level conference bringing together central bank governors, finance ministers, and Fund staff to promote an exchange on climate challenges and policy responses to build resilience, possibly as part of ATI's 10th Anniversary Conference (Section II.B).

Courses	Tentative dates	Language	In Person/ Virtual
Institute for Capacity Deve	lopment (ICD)		
Financial Programming and Policies (FPP)	May 15-26, '23	E/F/P	In-person
Central Bank Digital Currencies (CBDC)	Jun. 26-30, '23	E/F/P	Virtual
Inclusive Growth (IG)	Jun. 26-07 Jul, '23	E/F/P	In-person
Macroeconomic Diagnostics (MDS)	Jul. 3-14, '23	E/F/P	In-person
Macroeconomics of Climate Change (MCC)	Jul. 24-04, '23	E/F/P	In-person
Fiscal Policy Analysis (FPA)	Jul. 31-11 Aug, '23	E/F/P	Virtual
Monetary Policy (MP)	Jul. 31-11 Aug, '23	E/F/P	In-person
Fiscal Frameworks (FF)	Sep. 04-15, '23	E/F/P	Virtual
Economic Issues in Regional Integration (ERI)	Oct. 09-20, '23	E/F/P	Virtual
Financial Sector Policies (FSP)	Oct. 09-20, '23	E/F/P	Virtual
Fintech Market Development and Regulatory Implications	Dec. 04-08, '23	E/F/P	In-person
Gender Inequality and Macroeconomics (GM)	Jan. 29-02 Feb, '24	E/F/P	Virtual
Macroeconomic Management in Resource Rich Countries (MRC)	Feb. 12-23, '24	E/F/P	In-person
Financial Development and Financial Inclusion (FDFI)	Feb. 19-01 Mar, '24	E/F/P	Blended
Fiscal Sustainability (FS)	Feb. 19-01 Mar, '24	E/F/P	In-person
Exchange Rate Policy (ERP)	Mar. 18-24, '24	E/F/P	Virtual
Macroeconomic Forecasting and Analysis (MFA)	Mar. 25-05 Apr, '24	E/F/P	In-person
Projecting Public Debt and Fiscal Adjustment Paths (DDT tool) (PPDFAP)	Apr. 01-12, '24	E/F/P	Virtual
Nowcasting (NWC)	Apr. 08-19, '24	E/F/P	In-person
African Department (AFR), Finance Department (FIN) And	Strategy and Policy Review	Department (SPR)	
SADC Economic Peer Reviews - refresher surveillance course (AFR) (SADC)	Oct 16-20, '23	E/F/P	Hybrid
Safeguards Assessments for Central Banks (FIN) (SACB)	Feb. 19-23, '24	E/F/P	In-person
Debt Sustainability Framework for Low-Income Countries (SPR) (LIC DSF)	Sep. 11-15, '23	E/F/P	In-person
Fiscal Affairs Departm	ent (FAD)		
Issues in Expenditure Policy: Energy Subsidy Reforms	Jul. 10-14, '23	E/F/P	Virtual
Strengthening Fiscal Institutions and Managing Fiscal Risks (SFR)	Sep. 04-08, '23	E/F/P	In-person
Tax Policy and Administration: Theory and Practice (TPAT)	Nov. 27-01 Dec., '23	E/F/P	Virtual
Building Institutions to Fight Corruption In Africa (CORR)	Mar. 11-15, '24	E/F/P	In-person
Issues in Expenditure Policy: Social Safety Nets	TBD	E/F/P	Virtual
Legal Department	(LEG)		
Debt Sustainability and Debt Restructuring (DSDR)	Jan. 29-02 Feb., '24	E/F/P	In-person
Legal aspects of International Financial Institutions (LIFI)	Feb. 26-01 Mar, '24	E/F/P	Virtual
Legal, Organizational, and Strategic Approaches to Confronting Corruption	TBD	E/F/P	Virtual

Table 5. ATI – TENTATIVE COURSE PROGRAM FOR FY24

TABLE 5. Continued

STA) Jul. 17-21, '23		
Jul. 17-21, '23		
	E/F/P	In-person
Oct. 02-06, '23	E/F/P	Virtual
Nov. 27-01 Dec., '23	E/F/P	Blended
Jan. 22-02 Feb, '24	E/F	Virtual
Feb. 05-09, '24	E/F/P	Virtual
Mar. 04-08, '24	E/F/P	In-person
Mar. 18-22, '24	E/F/P	Virtual
Apr. 08-19, '24	E/F/P	In-person
partment (MCM)		
Oct. 30-02 Nov., '23	E/F/P	In-person
Dec. 11-15, '23	E/F/P	Virtual
Jan. 22-09 Feb., '24	E/F/P	Blended
Feb. 12-16, '24	E/F/P	Virtual
Mar. 11-15, '24	E/F/P	Virtual
Mar. 11-22, '24	E/F/P	In-person
J; Dai	ov. 27-01 Dec., '23 an. 22-02 Feb, '24 Feb. 05-09, '24 Mar. 04-08, '24 Mar. 18-22, '24 Apr. 08-19, '24 rtment (MCM) tct. 30-02 Nov., '23 Dec. 11-15, '23 an. 22-09 Feb., '24 Feb. 12-16, '24 Mar. 11-15, '24	ov. 27-01 Dec., '23 E/F/P an. 22-02 Feb, '24 E/F Feb. 05-09, '24 E/F/P Mar. 04-08, '24 E/F/P Mar. 18-22, '24 E/F/P Apr. 08-19, '24 E/F/P rtment (MCM) Ct. 30-02 Nov., '23 Dec. 11-15, '23 E/F/P Feb. 12-16, '24 E/F/P Mar. 11-15, '24 E/F/P

ATI is planning to gradually increase its engagement with member countries to have a more indepth coverage of climate issues, depending on country priorities, and identify countries for the integration of climate in macro-frameworks. The countries would be identified in consultation with the African Department and ICD, and TA would be aligned with ICD departmental expertise and institutional priorities. Collaboration with development partners, including the FCDO and EU, would be further leveraged.

B. Webinars and Peer-to-Peer Learning

ATI will continue to leverage virtual communication technology to deliver webinars, virtual conferences and workshops, outreach, and peer-learning events. These non-course events provide an effective way for ATI to diversify its modalities of CD delivery, reach larger audiences in specific topics, gauge demand for future training, complement and support the delivery of training and TA, and draw on world renowned experts and academics who are not always available inperson or for extended periods. Table 6 shows the complete list of planned noncourse CD events in FY23.

In FY24, ATI plans to host 33 noncourse CD events. The sharp increase over FY23 is entirely driven by the addition of 9 webinars in the new Climate Seminar Series (Text Table 7). Noncourse CD events also comprise 17 other

Text Table 7.	Text Table 7. ATI Webinars, Peer-Learning, and						
Outreach	Events i	n FY21-F	Y24 per	CDD			
CD Department	FY21	FY22	FY23	FY24			
ICD	5	7	3	12			
AFR	14	10	10	14			
FAD	1	1	2	1			
LEG	1	0	3	2			
STA	3	2	1	0			
МСМ	0	3	1	0			
FIN	0	0	0	0			
SPR	0	0	1	2			
RES	0	2	2	2			
Total	24	25	23	33			
of which:							
Webinars	11	14	11	26			
Peer-to-Peer	10	6	6	11			
Climate Series	-	-	-	9			
Workshop	-	-	-	1			
Conferences	-	-	-	3			
Outreach	3	5	5	3			
Source: ATI Staff							

webinars, including 11 under the Peer-to-Peer Research Seminar (P2PRS) series, 3 conferences, 3 outreach events—on the Sub-Saharan Africa REO and the WEO—and one workshop on the tools and models used in the *Macroeconomics of Climate Change* course.

AFR and ICD will continue their strong participation in ATI's non-course CD events. As in FY23, AFR will present the SSA REO and collaborate with ATI on the delivery of most of the P2PRS events, while ICD will backstop ATI's Steering Committee Meeting.

RES will deliver two outreach sessions for the dissemination of WEO, with a focus on the analytical chapters. Presentations on the April 2023 WEO will include the findings of the analytical chapters *How to Tackle Soaring Debt* and *Geoeconomic Fragmentation and Foreign Direct Investment*.

LEG will support two non-course CD events on governance issues. It will focus on the role of Supreme Audit Institutions (SAIs) in identifying risks, strengthening accountability, and confronting corruption.

ATI also plans to collaborate with AFR, MCD and SPR to offer a webinar on *Trade Integration and Economic Fragmentation*, leveraging on the recent work by these departments. The webinar will help inform a scheduled curriculum and contents review for the course on *Economic Issues in Regional Integration* and help further tailor it to needs of member countries.

Department	Event	Dates
	ATI FY23 Steering committee Meeting	Jun. 15, '23
	Climate Change Webinar Series (8 additional webinars)	May 09, '23
Institute for Capacity Development (ICD)	Workshop on Macroeconomics of Climate Change – Models and Analytical Tools	Jan. 15-19, '24
	High-level Conference on Climate Change in Sub-Saharan Africa	TBD
	Peer-to-Peer Research Seminar Series (10 additional P2P Events)	May 02, '23
	Regional Economic Outlook — SSA	June 07, '23
Africa Department (AFR)	Event on Accelerating Trade Integration in SSA and Risks from Economic Fragmentation	TBD
	10-Year Anniversary	TBD
Research Department (RES)	Spring 2023 WEO	June 12, '23
	Fall 2023 WEO	TBD
Fiscal Affairs Department (FAD)	Webinar on Digital Public Finances	TBD
Strategy and Deliny Deviny Department (ODD)	Webinar on Economic Diversification	TBD
Strategy and Policy Review Department (SPR)	Women and Financial Inclusion	TBD
Legal Department (LEG)	Climate Change and Central Banks	TBD
	Webinar on Anti-Corruption	TBD

TABLE 6. ATI – VIRTUAL CONFERENCES AND WORKSHOPS IN FY24

Source: ATI Staff

ATI's will seek to deepen engagement with fragile states in the context of the normalization of its operations. ATI has consistently aimed for having balanced representation of countries at its courses. The switch to virtual delivery of training because of the pandemic has nevertheless reduced participation from fragile states. With the normalization of operations, ATI will seek to increase its inperson engagement with and tailor its CD delivery (for both training and other events) to fragile states, to ensure greater representation and help mitigate loss of learning gains in virtual courses for this group of participants (Box 2).

C. Collaboration with AFRITACs and Other Training Partners

As in previous years, ATI will explore opportunities for partnership with AFRITACs and other training partners inside and outside the IMF. ATI will continue to seek collaboration with the Joint Vienna Institute (JVI), the Middle East Center for Economics and Finance (CEF), the Singapore Training Institute (STI), SARTTAC and other IMF regional training centers (RTCs). ATI will continue to invite AFS advisors to participate in ATI courses and seek participation of external partners such as the European Union, South African Reserve Bank, AfDB, WB, and UN in CD events. Moreover, ATI economists will seek participation in AFRITAC South missions—on training and TA—and will be ready to participate in ICD courses delivered in other AFRITACs.

ATI will work closely with IMF departments on emerging priorities. The medium-term CD strategy to mainstream nowcasting and the use of high-frequency indicators will continue to require collaboration with AFR, ICD, ITD, and STA. ATI will also continue to approach LEG for the development of CD materials on governance and corruption and on debt sustainability and restructuring. Collaboration with AFR on the P2PRS will also continue in FY24. In addition, ATI will continue consulting IMF Capacity Development Departments (CDDs), to collaborate on course delivery.

ATI's virtual and physical facilities will be used by training partners to better integrate training with technical assistance. Table 7 summarizes the delivery of courses, seminars, and workshops planned at ATI training facilities by partners. This collaboration will include use of ATI's premises, IT software for videoconferencing, and support on logistics—including IT, interpretation services, and administration.

Beyond FY24, ATI will continue to expand the range of its CD activities and tap into various delivery modalities while balancing budget imperatives. In addition to CD in macroeconomic and financial policies, the center will increase work on emerging CD priorities related to climate change and health risks, gender and income inequality, digitalization, and governance. In addition, following the guidance from the Steering Committee, the center will continue to use a combination of in-person, virtual, and blended modalities to both expand its operations and preserve the learning and peer networking benefits of in-person engagement. Fundraising for Phase III of ATI operations (Section III), including for upgrades to facilities to sustain increased activity levels across multiple delivery modalities, will thus be critical to ensure that the center is able to follow through on these plans.

TABLE 7. USE OF ATI TRAINING FACILITIES BY PARTNERS, FY24

Course	Partner	Dates	Language ¹
Effective Policies for Crypto Assets	МСМ	Jul. 24, '23	E/F/P
Fiscal Risks Management	ATI/AFS/FAD/AFE/AFW2	Oct. 23-27, '23	E/F/P
Fiscal Sustainability	TBC	Jul. 17-28, '23	E/F/P
Managing Sovereign Debt in Adverse Market Conditions	AFE/AFS	May 15-17, '23	E/F/P
Policy and Regulatory matters for Central Bank Digital Currencies	MCM/AFE/AFW2	Oct. 23-26, '23	E/F/P
Potential Risk of Stablecoin Arrangements	MCM	Aug. 23, '23	E/F/P
Working with the Basel Core Principles, covering broad content and methodology of the BCPs	SADC	Jul. 10-14, '23	E/F/P
Medium Term Fiscal Frameworks	TBC	Feb. 19-23, '23	E/F/P
Fiscal Data Governance	AFS/FAD	Aug. 27-30, '23	E/F/P
International Survey on Revenue Administration (ISORA)	FAD	Aug. 14-18, '23	E/F/P
Compliance Risk Management	ТВС	Oct. 09-13, '23	E/F/P
Debt Reporting and Investor Relations	AFE/AFS	Oct. 23-27, '23	E/F/P
Governance	ТВС	Jul. 24-28, '23	E/F/P
Liquidity Risk, IRRBB and Climate Risk Supervision	TBC	Nov. 06-10, '23	E/F/P
GDP Rebasing - Practical aspects/issues	STA	Dec. 04-08, '23	E/F/P
Macro Fiscal Units	TBC	Dec. 11-15, '23	E/F/P
Fiscal Risks (Lusophone / Francophone)	Joint ATI/AFS/FAD	Sep. 18-22, '23	E/F/P
African Continental Free Trade Area	FADR2 via the JSA funded project	Nov. 20-22, '23	E/F/P
Debt Sustainability Analysis for Market Access Countries	AFE/AFS	Mar. 25-27, '23	E/F/P
Local Currency Bond Market Development	AFE/AFS	Apr. 22-27, '23	E/F/P
VA and VASPs	TBC	Feb. 05-09, '23	E/F/P
Principles for Financial Market Infrastructures - Building a Risk Perspective	ATI	Mar. 25-30, '23	E/F/P
Modernization of Payment System Infrastructure	МСМ	Apr. 22-27, '23	E/F/P
Enhancing the Consumer Price Index	STA	Feb. 12-16, '23	E/F/P
Digitalization – Integrating Risk Management and Compliance into PFM Digital Solutions	AFS/FAD	Feb. 19-23, '23	E/F/P
Project Management or PCA or Intelligence	SACU/SADC	Feb. 19-23, '23	E/F/P
Terrorists Financing	TBC		E/F/P
Emergency Liquidity Assistance/Collateral management	AFS/AFE/AFW2	Oct. 23-25, '23	E/F/P
Foreign Exchange Operations and Interventions	AFE/AFS/AFW2	Jul. 10-14, '23	E/F/P
Liquidity Forecasting and Management	AFS/AFE/AFW2	Nov. 06-10, '23	E/F/P
Monetary and Fiscal Policy Analysis with DSGE Models	TBC	Nov. 13-24, '23	E/F/P
Financial Sector Surveillance	TBC		E/F/P
Macroeconomics of Climate Change	ТВС	Nov. 06-17, '23	E/F/P

Source: AFRITAC South staff

 $\ensuremath{\,^{1}\text{E/F/P}}$ denotes courses delivered in English with French and Portuguese interpretation.

PAGE INTENTIONALLY LEFT BLANK

SECTION III

FUNDRAISING AND BUDGET

SECTION III. Fundraising and Budget

For Phase II. against a budget of US\$ 34.7 million originally agreed in ATI's Program Document, only US\$ 31.8 million is currently projected to be raised from member countries and development partners. This budget represents a significant increase relative to Phase I and reflects ATI's ambitious strategy, endorsed by the Steering Committee, of scaling up operations to reduce the unmet demand gap for training in SSA countries. The effective implementation of that strategy and budget will require renewed efforts to encourage financial support from member countries which is, in turn, critical to catalyze additional funding by donors. Fundraising missions by the Director and Deputy Director in FY23 will continue in FY24, albeit with less ambitious goals given the currently deteriorating fiscal and financial conditions of ATI member countries in SSA. Currently, US\$ 20.8 million have been already mobilized (Table 8). Significant contributors to the Phase II include the host country Mauritius (US\$ 8 million), China (US\$ 5.9 million) and Germany (US\$ 5.6 million). With the downward revised working budget, considering cumulated expenses up to FY23, and the projected expenses in FY24 (Table 9), the liquidity gap for Phase II is US\$ 4.5 million that should be covered in case all contribution agreements under negotiation signed and disbursed (for reference, see Table 8). Increased efforts by ATI and IMF staff across the AFR region in FY23 have led to several new contribution agreements (see Section I.E). Some of these, amounting to about US\$ 2.3 million, are still under negotiations and the ATI is also following up with member countries with signed agreements but overdue contributions. ATI will also benefit from financial support in the order of EUR 4 million from the EU in the context of an umbrella funding agreement with RCDCs in SSA expected to be signed during FY24.

Under Phase II, expenses for FY23, covering May 2022 – April 2023, amounted to US\$ 6.7 million. Given the US\$ 9.1 million working budget for the fiscal year that brings the budget execution rate of 73 percent (Table 9).

The scaling up of operations for ATI Phase II, initiated in FY21, is projected to continue into FY24 but at higher costs. The resumption of in-person engagement during FY23 has resulted in a significant increase in costs, due to more expensive airfares and accommodation of participants. The FY24 budget (Table 9) is estimated at US\$ 10.5 million. This amount includes capital expenditure on account of the planned upgrade of IT equipment as part of a phased approach to address existing shortcomings.⁹ To put the financial situation of ATI into perspective in the face of the existing unmet demand gap, staff calculations show that the additional cost of completely

⁹ Members of ATI Steering Committee (SC) requested a more granular disaggregation of ATI's budget items. With the implementation of the Fund's new CD management and administration program/system (CDMAP), the budget structure of CD activities has evolved from disaggregating by activity to by project type (Direct Delivery, Management and Administration, and Analytics and Development). The figures mentioned here are ATI estimates.

eliminating the excess demand for ATI courses would be about US\$ 10.1 million if only virtual courses were used or more than 3 times that if exclusively carried out with in-person courses.¹⁰

Risks to ATI's planned activities remain mainly financial. Around US\$ 4.5 million or 14 percent of the required funding for Phase II has not yet been secured (Table 8). To minimize risks of disruptions to its operations in FY24, ATI has prepared a contingency plan, which includes cutbacks to in-person courses—from 20 up to 9, which would be fully funded under the most conservative scenario—and non-course events, and even a scale back of total operational risks from equipment failure and substandard building infrastructure, which could be mitigated with the use of part of new financial contributions to capital expenditures. Multiple options are being explored with assistance from CSF, ITD, and HSD, such as improvements to existing facilities and equipment or relocation. ATI intends to discuss these options with the Steering Committee (SC) at the proposed mid-year SC Meeting.

Text Table 8. ATI Financial Situation and the FY24 Work Program (44 courses, of which 20 in-person, and 33 non-course CD Events)							
Available Funds		001	Max number of in-person courses with no financial gap				
11,233,929.46	\$	764,175.53	24				
9,853,929.46	\$	(615,824.47)	16				
8,853,929.46	\$	(1,615,824.47)	9				
,	Available Funds 11,233,929.46 9,853,929.46	Fu	Funding gap if 20 Available Funds in-person courses 11,233,929.46 \$ 764,175.53 9,853,929.46 \$ (615,824.47)				

Conservative projections by ATI staff of available funds and estimated delivery costs suggest a financing gap of around US\$ 1.6 million for the FY24 work program. Given the opening account balance of US\$ 2.6 million at the start of FY24, US\$ 225,000 in contributions already materialized in early FY24, and expected contributions from Mauritius (US\$ 1.6 million) and the EU (US\$ 4.4 million), available resources for FY24 are projected at US\$ 8.9 million. With non-course costs—staff salaries, facilities, and other related expenses, projected at US\$ 5.2 million, this would leave a balance of US\$ 3.7 million available for financing training courses. Considering that 3 planned in-person courses will be financed by other CD partners and average costs of around US\$ 64,000 for virtual courses and US\$ 221,000 for inperson courses, the expected total cost for the remaining 17 fully in-person, and 24 fully virtual, hybrid, or and blended courses in the FY24 work program is projected at US\$ 5.3 million. The gap of around US\$ 1.6 million between funding and cost projections under this conservative scenario is entirely explained by the funding shortfall for Phase II relative to the Program Document. Under more optimistic assumptions about funding mobilization in FY24 (i.e., progressively assuming additional materialized

¹⁰ These figures reflect estimated average costs of about US\$ 64,000 and US\$ 221,000 per virtual or in-person (two-week) course, respectively, and are based on ATI staff projections of 6,072 applicants for FY24 and 30 participants per course on average, which would require about 202 courses to accommodate, or 158 additional courses relative to the FY24 work program.

financial contributions), ATI could afford up to 24 of the planned 44 courses to be delivered in-person without producing a financial gap in FY24 (Text Table 8).

TABLE 8. ATI - PHASE II (FY2020 – FY2024): FUNDRAISING STATUS, as of April 30, 2023 (Millions of U.S. Dollars)

Ag	greement/Amend	ment Informa	tion		Contributi	on Received	Contribution Ex	pected (U.S. Dollars)
					Agreement			
Partners/Members	Signed Date 1/	Currency	Amount	U.S.Dollars	Currency	U.S.Dollars	Requested	Future Contributions 2/
Partners				8.9		8.9	-	-
China	13-Jul-18	USD	3.3	3.3	3.3	3.3	-	-
Germany	22-Apr-19	EUR	5.0	5.6	5.0	5.6	-	-
Members				3.8		2.1	0.8	1.0
Benin	14-Mar-23	USD	0.3	0.3	-	-	-	0.3
Congo, Democratic Republic Of	4-Oct-22	USD	0.3	0.3	-	-	0.1	0.2
Ghana	17-Aug-22	USD	0.2	0.2	0.2	0.2	-	-
Guinea	28-Aug-19	USD	0.2	0.2	-	-	0.2	-
Kenya	7-Feb-23	USD	0.5	0.5	0.3	0.3	-	0.3
Madagascar	22-Aug-22	USD	0.2	0.2	0.1	0.1	0.0	0.0
Malawi	31-May-19	USD	0.2	0.2	0.0	0.0	-	0.1
Mozambique, Republic Of	15-Dec-22	USD	0.3	0.3	0.3	0.3	-	-
Nigeria	29-Oct-19	USD	0.5	0.5	0.5	0.5	-	0.0
Senegal	13-Dec-22	USD	0.3	0.3	-	-	0.3	-
Sierra Leone	3-Jun-19	USD	0.1	0.1	-	-	0.1	-
South Africa	23-Apr-20	USD	0.5	0.5	0.4	0.4	0.1	-
Тодо	28-Mar-23	USD	0.2	0.2	_	_	· · · ·	0.2
Zambia	14-Jun-22		0.3	0.3	0.3	0.3	-	-
Zimbabw e	31-May-19		0.2	0.2	0.2	0.2	-	-
Partners and Members Total				12.7		11.0	0.8	1.0
Internal Transfers 3/				12.7		11.0	0.0	1.0
China				2.6		2.6		
COVID 19 Initiative				0.6	-	0.6		
European Investment Bank				0.2	-	0.2		
Mauritius				0.0	-	0.0		
Internal Transfers Total				3.4		3.4		
Under Negotiation								
Angola		USD	0.5	0.5				
Cape Verde		USD	0.3	0.3				
Cote d'ivoire		USD	0.5	0.5				
Congo Rep. of		USD	0.3	0.3				
Eswatini		USD	0.2	0.2				
Guinea-Bissau		USD	0.2	0.2				
Sao Tome and Principe		USD	0.2	0.2				
Seychelles		USD	0.5	0.5				
European Commission		EUR	4.0	0.5 4.4				
		EUK	4.0	6.8				
Under Negotiation Total Host Country and IMF				6.8				
Host Country								
Cash		USD	8.0	8.0		6.4		1.6
Lash In Kind		030	0.0	0.0		0.4	-	1.0
IMF				0.8				
				0.8 8.8		6.4		
Host Country and IMF Total				8.8		6.4		1.6
Grand Total				31.8		20.8	0.8	2.6
				51.8		20.8	0.8	2.6
Source: ICDGP								

1/ May also refer to agreements that are under negotiation and approval date for Capacity Development Partners agreements (i.e. flexible/umbrella agreements) 2/ The future contributions amount is set to zero for completed instalments

3/Refers to transfers from one program phase to another (e.g. phase rollovers)

Source: ICDGP

Phase III of ATI starts in FY25, and efforts are already underway to secure funding. The

Government of Mauritius has pledged US\$ 16 million for Phase III, close to the contributed amount as for Phase I but a doubling over Phase II. ATI management and IMF staff will continue to proactively engage with SSA beneficiary countries to request additional financial support, while remaining cognizant of their difficult economic conjuncture they face from the recent succession of economic shocks, and work with ICD Global Partnerships Division (ICDGP) to reach out to new donors and external development partners for financial contributions. Staff will also explore the possibility of fundraising from new partners, especially for new CD priorities such as climate change where there may be greater scope for collaboration.

A program document for ATI's Phase III (2024-2028) is under preparation. This will take stock of achievements over Phase II, priority areas of demand in traditional and new macro-critical topics, as well as strategic issues such as leveraging new technologies to meet excess demand, the financing plan, and deepening partnerships with other CD partners. The design of Phase III will take on board the recommendations from the ATI external evaluation which is currently underway. To ensure adequate consultation on both these documents, it is proposed they also be discussed, at the interim (mid-year) ATI Steering Committee.

Table 9. ATI - PHASE II (FY2020 – FY2024): BUDGET PROJECTIONS, as of April 30, 2023 (Thousands of U.S. Dollars)

	PI	hase Summary			FY2023		FY2024
Project	Program Budget	Working Budget	Expenses	Working Budget	Expenses	Execution (%)	Working Budget ^{1/}
Customized Training	1,596	175	25	75	-	-	7
Fraining project	29,651	29,166	17,209	8,101	6,063	75%	9,34
Governance and Evaluation (including RBM							
advisor/backstopping)	385	256	15	200	15	7%	5
Sub Total	31,631	29,597	17,249	8,376	6,078	73%	9,48
Frust Fund Management	2,214	2,072	1,207	586	425		66
Total	33,845	31,669	18,456	8,963	6,504	73%	10,14
MF Expenses 2/	847	997	709	173	193	112%	32
Host Country In-kind	-	-	-	-	-	-	
Fotal	34,692	32,666	19,165	9,135	6,696	73%	10,47

Source: ICDGP

Appendix I. ATI staff



DIRECTOR Sukhwinder Singh



DEPUTY DIRECTOR Carlos De Resende



ECONOMIST Nicolas Aragon

Kanand Gooly



CHIEF OF ADMINISTRATION



PROGRAM OFFICER
Deena Veerapen

PROGRAM OFFICER Diksha Ramdawa



JUNIOR PROGRAM OFFICER Mokshada Raumnauth



IT ADMINISTRATOR Shamneez Mohamudbucus



INTERPRETER Ramarajen Sawmy



ECONOMIST Vimal Thakoor

ECONOMIST Priscilla Muthoora



ECONOMIC ANALYST Nadeem Jeetun



PROGRAM OFFICER Marie Wenda Francesca Morin



PROGRAM OFFICER Anna Joorun-Somna





IT TECHNICIAN Steeve Rackin



INTERPRETER Olivier Fléchais



INTERPRETER Dagmawi Asrat

Appendix II. Progression Table: ICD Training Curriculum

The table lists courses by main topic that are offered as part of the revamped ICD curriculum. It illustrates a path that country official attending ICD courses might take to progress from introductory offerings to the advanced courses for each topic. It also suggests which courses should be taken first as a foundation for topics discussed in the intermediate and advanced levels. Courses offered exclusively online are indicated with an "x" in the course abbreviation. The progression table applies only to ICD courses. Other IMF training departments should be contacted directly for suggestions on progression paths for their courses.

Торіс	Introductory	Intermediate	Advanced
Financial Sector Policies	 Online Course on Financial Market Analysis (FMAx) 	 Financial Markets and Instruments (FMI) Financial Development and Financial Inclusion (FDFI) Financial Sector Surveillance (FSS) 	• Financial Sector Policies (FSP)
Fiscal Policy	 Fiscal Policy Analysis (FPA) 	Fiscal Frameworks (FF)	
	 Online Course on Debt Sustainability Analysis (DSAx) 	• Fiscal Sustainability (FS)	
General Macroeconomic Analysis	 Financial Programming and Policies (FPP) Online Course on Financial Programming and Policies, Part 1: Macroeconomic Accounts and Analysis (FPP.1x) Online Course on Financial Programming and Policies, Part 2: Program Design (FPP.2x) Online Course on Macroeconometric Forecasting (MFx) Online Course on Macroeconomic Diagnostics (MDSx) 	Macroeconomic Diagnostics (MDS)	 Macroeconometric Forecasting and Analysis (MFA) Monetary and Fiscal Policy Analysis with DSGE Models (DSGE)
Monetary, Exchange Rate, and Capital Account Policies		 Monetary Policy (MP) Exchange Rate Policy (ERP) Managing Capital Flows: Macroeconomic Analysis and Policies (MCF) 	 Model-Based Monetary Policy Analysis and Forecasting (MPAF)
Special Topics	 Online Course on Energy Subsidy Reform (ESRx) Online Course on Macroeconowmic Management in Resource-Rich Countries (MRCx) 	 Inclusive Growth (IG) Economic Issues in Regional Integration (ERI) Macroeconomic Management in Resource- Rich Countries (MRC) 	 Vulnerability Diagnostics (VDS)

AFRICA TRAINING INSTITUTE (ATI)



APPENDIX III

Description of courses planned for FY24⁵



⁵ FY23 refers to May 1, 2022 – April 30, 2023

Delivered (FY23): May 23-27, 2022 (English/French/Portuguese)

Expected (FY24) Jul. 17-21, 2023

Language: English/French/Portuguese **Target Audience:** Officials whose main responsibility is the compilation of external debt and/or international investment position (IIP) statistics.

Qualifications: Participants are expected to have a degree in economics, statistics, or equivalent experience; have basic knowledge of international accounts concepts; and have a minimum of one year of experience in compiling external debt statistics (EDS) or IIP statistics.

Course Description: This course, presented by the Statistics Department, is intended to provide participants with a thorough understanding of the international standards for the compilation of EDS presented in the 2013 EDS Guide for Compilers and Users (EDS Guide). It also offers practical compilation guidance on data sources and techniques for compiling EDS, as well as on analysis of these data, taking into account the relevant developments in the global financial market. It comprises a series of lectures, practical exercises, and case studies that cover: recent developments in the global financial market (e.g., process of disintermediation, moving away from traditional cross-border investment vehicles, etc.) and their effect on EDS compilation; implementation of the 2013 EDS Guide and ensuring consistency and comparability among external debt statistics and other macroeconomic statistics, namely balance of payments, IIP, government finance statistics, and national accounts; debt management systems and practical guidance on the compilation of EDS for the public and private sectors; data validation and assessment of the quality of EDS applying the IMFs Data Quality Assessment Framework for EDS; data dissemination and requirements of the World Bank Quarterly External Debt Statistics (QEDS) database; debt sustainability analysis, analytical tools.

Course Objectives: Upon completion of this course, participants should be able to: (i) Describe recent developments that affect EDS; (ii) Apply the conceptual framework for the compilation of EDS following the 2013 EDS Guide; (iii) Identify data gaps and set up a strategy for improving the EDS compilation; and (iv) Describe linkages of EDS with other macroeconomic datasets. Describe the analytical uses of EDS.

Delivered (FY23):

Jun. 13–24, 2022 (English/French/Portuguese)

Expected (FY24) Sep. 04-15, 2024

Language: English/French/Portuguese **Target Audience:** Junior to mid-level government officials in ministries of economy, planning, and finance, treasuries, central banks, independent fiscal agencies, and other agencies involved in the analysis, design, conduct, and assessment of fiscal policy.

Qualifications: Participants are expected to have a degree in economics or finance or equivalent work experience, good quantitative skills, and proficiency in the use of computers to analyze data. It is strongly recommended that applicants have completed the Financial Programming and Policies (FPP) and the Fiscal Policy Analysis (FPA) course before enrolling in this course. Familiarity with Microsoft Excel is essential as many workshops are conducted in Excel.

Course Description: This course, presented by the Institute for Capacity Development, starts by reviewing the role of government and the objectives of fiscal policy; revisits essential macrofiscal tools and methodologies; and identifies a country's fiscal framework as the set of institutions that design and conduct fiscal policy. The course stresses the need for high-quality information, transparency, and responsibility in order to hold governments accountable for their medium- to longterm fiscal objectives. The course concludes with thematic presentations by participants.

Course Objectives: Upon completion of this course, participants should be able to: (i) Describe recently introduced institutions to enhance fiscal policy effectiveness; (ii) Critically assess the quality of data for fiscal policy; (iii) Design fiscal rules for specific national problems; (iv) Use an in-year tool to monitor fiscal performance, and; (v) Contribute to building a medium-term budget (for consolidation or stimulus) while limiting recession risks and respecting sustainability.

Macroeconomics of Pandemics in LICs and EMs

Delivered (FY23): Jun. 27–Jul. 05, 2022 (English/French/Portuguese)

Not planned to be delivered in FY24

Target Audience: Officials from ministries of finance, economy, and planning and central banks who advise on or help implement macroeconomic and financial policies.

Qualifications: Participants are expected to have a degree in economics or equivalent experience, good quantitative skills, and be comfortable using Microsoft Excel and Excel-based applications. Knowledge of MATLAB is also desirable. It is strongly recommended that applicants have completed the Financial Programming and Policies and Macroeconomic Diagnostics courses, while previous participation in the courses on DSGE, Monetary Policy, or Monetary Policy Analysis and Forecasting is highly desirable.

Course Description: The course will cover basic epidemiology models and macroeconomic models of epidemics. It will discuss the role of testing and quarantining, the effects of non-pharmaceutical interventions (e.g. social

distancing), and fiscal and monetary policies during pandemics. Hands-on workshops will feature quantitative tools and applications on epidemics, fiscal policy, and monetary policy.

Course Objectives: Upon completion of this course, participants should be able to: (i) Use quantitative tools and models to assess the impact of pandemics on the macroeconomy; and (ii) Discuss the effectiveness of policies to respond to pandemics.

Financial Programming and Policies

Delivered (FY23): Jul. 04–15, 2022 (English/French/ Portuguese)

Expected (FY24) May 15-26, 2023

Language: English/French/Portuguese **Target Audience:** Officials from ministries of finance, economy, and planning and central banks who advise on or help implement macroeconomic and financial policies.

Qualifications: Participants are expected to have a degree in economics or equivalent experience and be proficient in the use of spreadsheets. It is strongly recommended that applicants complete the online FPP courses (FPP.1x and FFP.2x) before enrolling in this course. However, prerequisites may depend on the region-specific version of the FPP course being offered.

Course Description: This course, presented by the IMF Institute for Capacity Development, explains how to diagnose macroeconomic imbalances, and correct them through a coordinated set of adjustment policies. It covers the principal features of the four main macroeconomic sectors (real, fiscal, external, and monetary) and their interlinkages, highlighting both accounting and behavioral relationships and using data from a country case study.

Course Objectives: Upon completion of this course, participants should be able to: (i) Analyze economic and financial developments of a country in the region using historical data and a hands-on, Excel-based framework; (ii) Create consistent oneyear macroeconomic projections on the assumption that policies do not change; (iii) Identify economic vulnerabilities and risks in a baseline scenario and policy measures to address them; (iv) Prepare an adjustment scenario that reflects the policy measures and their macroeconomic impact, and; (v) Identify further policy goals and measures beyond the one-year horizon that will be incorporated into a medium-term framework. Delivered (FY23): Jul. 11-22, 2022(English)

Expected (FY24) Jan. 22-Feb. 02, 2024

Language: English/French/Portuguese **Target Audience:** Compilers of national accounts statistics employed by agencies responsible for official national accounts statistics.

Qualifications: Participants are expected to have a degree in economics/statistics or equivalent experience.

Course Description: This course, presented by the IMF Statistics Department, covers theoretical and practical aspects in the compilation of national accounts statistics based on the conceptual framework of the System of National Accounts 2008 (2008 SNA). The course consists of lectures covering methodological and compilation issues of the 2008 SNA and workshops consisting of practical exercises in compiling the accounts. The main aim of the course is to train participants in the compilation of annual gross domestic product both at current prices and in volume terms using the production and expenditure approaches, in support of better policy-making and surveillance. The course starts with an overview of the system of national accounts, presenting the sequence of accounts for transactions and other flows as well as balance sheets, with a focus on the framework of the 2008 SNA. It covers the main concepts involving transactions, other economic flows, stocks, institutional units, classifications, and main macroeconomic aggregates measured by the system. The main lectures and workshops include: (i) sessions on the production account covering the definition and measurement of output, intermediate consumption, and value added; valuation issues; and the treatment of particular industries; (ii) source data and issues in the compilation of GDP by production and expenditure approaches; (iii) deflators and derivation of volume measures of GDP; and (iv) specific issues related to goods and services transactions, including supply and use framework, inventory valuation adjustment, consumption of fixed capital, nonobserved and informal economy, global supply chains, and the digital economy. Emphasis is also placed on sharing country experiences among the participants.

Course Objectives: Upon completion of this course, participants should be able to: (i) Understand the main concepts and definitions of the 2008 SNA; (ii) Describe the compilation of GDP using production, expenditure, and income approaches; (iii) Discuss the importance of price and volume measures in the national accounts; and (iv) Explain the value of high-quality national accounts statistics to policy makers and business decision-makers.

Delivered (FY23): Jul. 25– Aug. 05, 2022 (English/French/Portuguese)

Expected (FY24) Jul. 03-14, 2023

Language: English/French/Portuguese **Target Audience:** Mid-level to senior officials in central banks and ministries of finance or economy who are directly involved in diagnosing the state of the macroeconomy and making projections.

Qualifications: Participants are expected to have an advanced degree in economics or equivalent experience, good quantitative skills, and proficiency in the use of Microsoft Excel. It is strongly recommended that applicants have completed the online Financial Programming and Policies, Part 1: Macroeconomic Accounts and Analysis (FPP.1x) or the online Macroeconomic Diagnostics (MDSx) course.

Course Description: This course, presented by the Institute for Capacity Development, is designed to strengthen participants' ability to comprehensively assess a country's macroeconomic situation, including the current state of the economy; the stance of fiscal and monetary policy; financial stability; exchange rate misalignments; vulnerabilities in the different sectors; and the medium-term outlook, especially the sustainability of public and external debt. The course emphasizes practical tools for use in day-to-day macroeconomic analysis and relies on case studies relevant to the region where the course is given to illustrate how these tools are applied and how they can contribute to the policymaking process.

Course Objectives: Upon completion of this course, participants should be able to: (i) Analyze potential output, calculate output gaps, and diagnose the outlook for the economy; (ii) Assess the stance of current fiscal, monetary, exchange rate, and financial policies; (iii) Assess macro-financial linkages, including through the analysis of financial sector soundness indicators; (iv) Assess the medium-term prospects of the economy, especially the sustainability of public and external debt; (v) Identify possible external and internal economic risks and vulnerabilities to economic growth, and; (vi) identify policies to address them.

Macroeconomic Forecasting and Analysis

Delivered (FY23): Sep. 05–16, 2022 (English/ French/Portuguese)

Expected (FY24) Mar. 25-Apr. 05, 2024

Language: English/French/Portuguese **Target Audience:** Government officials involved in developing macroeconometric models and forecasting for the analysis, design, and implementation of macroeconomic policy.

Qualifications: Participants are expected to have an advanced degree in economics or equivalent experience and a background in econometrics. They should also be comfortable using EViews for econometric applications. It is strongly recommended that applicants have completed the online Macroeconometric Forecasting (MFx) course.

Course Description: This course, presented by the Institute for Capacity Development, gives government officials a rigorous foundation in the estimation of macroeconometric models and their application for forecasting and policy analysis in central banks, ministries, and public research institutions. Participants work in groups on hands-on estimation and forecasting exercises. **Course Objectives:** Upon completion of this course, participants should be able to: (i) Identify the bases for a number of model specifications; (ii) Use EViews software to apply modeling techniques to country data and replicate results from important published research papers; (iii) Apply the techniques learned to country cases from their region to forecast and analyze a policy issue; and (iv) Apply appropriate tools available in the EViews econometric package to their own work or research and that of other countries.

Debt Sustainability Framework for Low-Income Countries

Delivered (FY23): Sep. 26-30, 2022 (French)

Expected (FY24) Sep. 11-15, 2023

Language: English/French/Portuguese **Target Audience:** All government officials are welcome to register. This course is particularly useful for officials from ministries of finance, debt agencies, central banks, and other government agencies responsible for providing advice or implementing macroeconomic and debt policies.

Qualifications: Some knowledge of economics is helpful. Basic Microsoft Excel skills and access to a computer with a reliable internet connection and a Google Chrome web browser are essential.

Course Description: This online course, presented jointly by the Institute for Capacity Development and the Strategy, Policy, and Review Department, in collaboration with the World Bank, provides an overview of the World Bank–IMF Debt Sustainability Framework for Low Income Countries (LIC DSF). The LIC DSF was developed by the IMF and the World Bank (WB) to help low-income countries achieve their development goals while minimizing the risk of debt distress. This onemodule course will allow participants to understand the LIC DSF, and thus interpret the LIC DSF outputs presented in WB and IMF reports. The course walks through the steps involved in applying the LIC DSF. First, we identify data requirements and the "realism tools" used for assessing the plausibility of macroeconomic projections. Next, the course addresses how the LIC DSF computes a country's debt-carrying capacity, which is used for determining thresholds for the debt-burden indicators. When a debt-burden indicator breaches its threshold under either the baseline or stress test scenarios, this signals risk of debt distress. The course concludes by exploring how judgment can be used to arrive at a final risk rating.

Course Objectives: Upon completion of this course, participants should be able to: (i) Identify data requirements for the use of the LIC DSF template; (ii) Identify the steps in the production of risk ratings for low-income countries; (iii) Understand the LIC DSF realism tools; (iv) Interpret the LIC DSF stress test scenarios; (v) Identify how the LIC DSF computes thresholds for debt-burden indicators; (vi) Understand the LIC DSF risk ratings; (vii) Interpret the outputs of the debt sustainability analysis for low income countries, as presented in WB and IMF reports.

Delivered (FY23):

Oct. 03-07, 2022 (English/Portuguese) Oct. 10-14, 2022 (English/French)

Expected (FY24) Oct. 09-20, 2023

Language: English/French/Portuguese **Target Audience:** Junior to senior government officials engaged in setting policy for the financial sector, particularly the staff of central banks, financial regulators, and any other agencies involved in micro or macro prudential oversight.

Qualifications: Participants should have an advanced degree in economics or finance or equivalent work experience; a basic understanding of econometrics; and the ability to interpret econometric results. It is strongly recommended that applicants first complete the FMAx course and have a working knowledge of Excel. It is also preferable for participants to take the Financial Sector Surveillance (FSS) course because understanding and assessing financial sector risks is important to the design of mitigating policies.

Course Description: This course, presented by the IMF Institute for Capacity Development, begins with an overview of how risks are transmitted within and between the financial and real sectors. Participants then examine the design and impact of financial sector policies for mitigating vulnerabilities by starting with the rationale for both microprudential and macroprudential policies. The interactions between macroeconomic and prudential policies are also discussed. Although the emphasis will be on preventive strategies, the course will discuss policies to deal with distress situations. The combination of lectures, case studies, and hands-on workshops allows participants to discuss and experiment with various policies to gauge their outcomes, intended and unintended. Those who are primarily interested in risk assessment are referred to the Financial Sector Surveillance course, where that is the focus.

Course Objectives: Upon completion of this course, participants should be able to: (i) Identify channels through which shocks are transmitted between the financial sector and the real economy, and within and between financial systems; (ii) Analyze relevant micro- and macroprudential policies, how they are likely to interact with other policies, and any possible unintended consequences; (iii0 Recommend macroprudential tools to prevent and mitigate systemic risk and identify likely specific implementation challenges, and; (iv) Assess the effectiveness of microprudential and macroprudential policies.

Economic Issues in Regional Integration

Delivered (FY23): Oct. 31–Nov. 11, 2022

(English/French/Portuguese)

Expected (FY24) Oct. 09-20, 2023

Language: English/French/Portuguese **Target Audience:** Mid-level to senior officials in central banks, ministries of finance, and other interested ministries and agencies in countries that are part of a regional integration arrangement or are exploring or planning the organization of such an arrangement. Staff from intergovernmental or supranational regional organizations are also invited.

Qualifications: Participants are expected to have an advanced degree in economics or equivalent experience and be proficient in the use of spreadsheets.

Course Description: The main objective of this course, presented by the Institute for Capacity Development, is to broaden participants' understanding of economic, monetary, and financial integration. Drawing on theory and on case studies from experiences in several regions, the course covers requirements for economic and monetary integration; trade, financial, and monetary integration; costs and benefits of the integration process; and political economy aspects of integration. Workshops are designed to deepen participants' knowledge of specific issues that may emerge in economic and monetary integration. Participants use case studies with country data to make assessments and are required to deliver their conclusions in short presentations.

Course Objectives: Upon completion of this course, participants should be able to: (i) Analyze the various types of regional integration and cooperation, as well as the dynamics of the integration process; (ii) Analyze the costs and benefits of various integration schemes for their countries; (iii) Assess the degrees of convergence in various macroeconomic variables in the run-up to deeper integration, and the degree of convergence afterward, and; (iv) Summarize economic and political arguments regarding integration that may affect their own country.

Workshop on ODP Datasets in African Countries

Delivered (FY23): Oct. 31–Nov. 04, 2022 (French)

Not planned to be delivered in FY24

Target Audience: This course is intended for mid- to senior-level staff within the National Institute of Statistics, the Central Bank or the Ministry of Finance who are or will be responsible for the maintenance of an Open Data Platform (ODP) site ("administrators" in language of the ODP). These individuals normally work in a department responsible for computing or databases, data dissemination or statistical data production.

Qualifications: Participants should have a degree in IT, economics, statistics, or the equivalent experience.

Course Description: This course will be presented by the Statistics Department of the IMF and the AfDB and will cover advanced aspects of maintaining and updating the data of an ODP site. The ODP sites are a data dissemination tool on the "Cloud" and are used to present national data on a National Data Summary Page (NSDP). These datasets are an integral part of countries' participation in the IMF's Enhanced General Data Dissemination System (GDDS-a). The course will explain how the ODP tool fits into the data dissemination strategy of e-GDDS participating countries by allowing countries to use the latest data dissemination techniques, including SDMX standards (Statistical Data and Metadata exchange). The course will look at the steps for creating an ODP dataset, data updating, and data visualization options (interactive charts and graphs). The course will also cover the management of the NSDP via the ODP and how to use the ODP sites to automate the transmission of data to the IMF and other international organizations. Finally, the course will discuss all aspects related to the management of ODP sites, including the governance of the various ODP sites of a country and the management of ODP user accounts and data access rights.

Course Objectives: Upon completion of this course, participants should be able to: (i) Create an ODP data set and share it with other ODP users; (ii) Build interactive visualizations to showcase ODP data; (iii) Establish and maintain a National Data Summary Page (NSDP) that contains links to all datasets and visualizations from a country's ODP sites; (iv) Manage the access rights of various contributors to the ODP site; and (v) Use ODP datasets for reporting data to the IMF and other international agencies.

Monetary Policy

Delivered (FY23): Nov. 07–18., 2022 (English/French/Portuguese)

Expected (FY24) Jul. 31-Aug. 11, 2023

Language: English/French/Portuguese **Target Audience:** Junior to mid-level officials from emerging markets and lowincome countries interested in understanding and analyzing the conduct of monetary policy and its interaction with the rest of the economy.

Qualifications: Participants are expected to have an advanced degree in economics or equivalent experience and be comfortable using Microsoft Excel and Excel-based applications. This is an overview course. It is strongly recommended that applicants have completed a few general macroeconomic courses, such as Financial Programming and Policies (FPP) and the classroom or online Macroeconomic Diagnostics (MDS/MDSx) course.

Course Description: This course, presented by the Institute for Capacity Development, gives a comprehensive overview of monetary policy regimes, monetary transmission mechanisms, and the role of monetary policy in macroeconomic stabilization. The course bridges the gap between theory, empirical evidence, and operational experience by illustrating the optimization problems and tradeoffs involved in monetary policy decisions. The learning process moves from lectures introducing the basic concepts to hands-on workshops. Case studies are used to reinforce participant understanding and to help them compare and assess a variety of experiences.

Course Objectives: Upon completion of this course, participants should be able to: (i) Analyze how monetary policy decisions are made under various regimes to deliver price stability; (ii) Identify how these decisions are transmitted to the real economy; (iii) Evaluate how the economy and monetary policy respond to macroeconomic shocks under various monetary policy frameworks, demonstrated through a group presentation to their peers; and (iv) Central bank practitioners should also be able to design a sound monetary policy framework and prescribe policies consistent with the framework chosen.

Monetary and Fiscal Policy Analysis with DSGE Models

Delivered (FY23):	Target Audience: Mid-level to senior officials who use Dynamic Stochastic General
Nov. 14–25., 2022	Equilibrium (DSGE) models in the macroeconomic analysis of monetary and fiscal
(English/French/Portuguese)	policy issues.
Not planned to be delivered in FY24	Qualifications: Participants are expected to have an advanced degree in economics or equivalent experience, solid quantitative skills, and a basic knowledge of MATLAB/Octave and Dynare/Iris. It is strongly recommended that applicants have
	completed the online Macroeconometric Forecasting (MFx) course.

Course Description: This course, presented by the Institute for Capacity Development, deals with building, using, and interpreting DSGE models. It introduces participants to the models and techniques that policy makers commonly use in analyzing monetary and fiscal issues. The course devotes a large number of lectures to model design and implementation issues and uses case studies relevant to the region to illustrate how these models are applied and how they can contribute to the policymaking process. The course discusses the advantages and limitations of the models when they are used for policy analysis and advice.

Course Objectives: Upon completion of this course, participants should be able to: (i) Describe the models and techniques (computation and estimation) that policy makers use in analyzing monetary, fiscal, and structural issues; (ii) Build a basic DSGE model from first principles using data for a country case in the region; (iii) Augment or modify the model structure to address an economic policy question; (iv) Apply the DSGE models developed in the course to various policy questions and interpret their results; (v) Identify the advantages and limitations of the models when used for policy analysis and advice; and (vi) Start building a model based on their own country's data.

Macroeconomics of Climate Change

Delivered (FY23): Nov. 28-Dec. 09, 2022 (English/French/ Portuguese)

Expected (FY24) Jul. 24-Aug 04, 2023

Language: English/French/Portuguese **Target Audience:** Officials from ministries of finance, economy, and planning and central banks who advise on or help implement macroeconomic and financial policies.

Qualifications: Participants are expected to have a degree in economics or equivalent experience, good quantitative skills, and be comfortable using Microsoft Excel and Excel-based applications. It is strongly recommended that applicants have completed the Financial Programming and Policies and Macroeconomic Diagnostics courses.

Course Description: This course will provide participants with models and analytic tools in-use or developed at the IMF to study the effects of climate change on the macroeconomy and assess economic policies to address challenges related to climate change. It aims at developing sub-Saharan African government officials' capacity to assess: (i) the impact of climate change on the macroeconomy; and (ii) the effectiveness of policies to adapt to climate change and to mitigate its impact.

Course Objectives: Upon completion of this course, participants should be able to: (i) Master the use of models and tools to assess the impact of climate change on the macroeconomy; and (ii) Discuss and assess different climate adaptation and mitigation policies.

Delivered (FY23):

Nov. 14-18, 2022 (English/French/Portuguese)

Expected (FY24) Oct. 16-20, 2023

Language: English/French/Portuguese **Target Audience:** Senior country officials, who will conduct peer reviews of other SADC countries' economic policies, and key counterparts of the country being reviewed.

Course Description and Objectives: The workshop took place in the context of the peer-review monitoring and surveillance of the SADC Macroeconomic Convergence (MEC) program. The workshop is a collaborative effort by the IMF Resident Representative's office, the South African Reserve Bank (SARB) and the SADC Secretariat. The goal is to discuss the IMF approach to surveillance during the review meetings, with a focus on a special topic every year. Participants learn about the main tools and analytical frameworks used by IMF economists to do surveillance.

Monetary and Financial Statistics - Advanced

Delivered (FY23):

Dec. 05-16, 2022 (French) Feb. 13-17, 2023 (English/Portuguese)

Expected (FY24) Apr. 08-19, 2024

Language: English/French/Portuguese Target Audience: Officials responsible for the compilation of monetary statistics.

Qualifications: Participants should come from a central bank or financial regulatory authority and work on issues related to balance sheets of financial corporations, such as central banks, commercial banks or other deposit-taking institutions, pension funds, insurance companies, investment funds, or other financial intermediaries and ideally have a degree in economics, statistics, or equivalent experience.

Course Description: The course discusses the principles of economic sectorization, the characteristics and classification of financial instruments, valuation, and other accounting issues that are relevant to the compilation of analytical accounts for the depository corporations' sector, comprising the central bank and other depository corporations. Participants will become familiar with the defining characteristics of depository corporations, notably their role as money issuers, and with the main principles on which the analysis of monetary and credit aggregates is based. The course consists of lectures, workshops, and case studies that familiarize participants with practical aspects of MFS compilation; especially the use of financial statements to compile data in the updated set of Standardized Report Forms (SRFs 1SR and 2SR) and the derivation of a depository corporations survey.

Course Objectives: This course, with twelve hours of material presented over four days by the IMF Statistics Department, is designed to assist officials in the compilation of monetary and financial statistics (MFS) in accordance with international best practices. The course material is based on the 2016 *Monetary and Financial Statistics Manual and Compilation Guide (MFSMCG),* which expands on the definitions, classifications, and valuation principles for monetary and financial macroeconomic analysis within the framework of the 2008 *System of National Accounts.*

Delivered (FY23): Jan. 9–27, 2023 (English/French)

Expected (FY24) Feb. 19-Mar 01, 2024

Language: English/French/Portuguese **Target Audience:** Mid-level to senior officials from central banks and government agencies dealing with regulation of the financial sector. Preference is given to applicants working on issues directly related to financial development and inclusion.

Qualifications: Participants are expected to have a basic knowledge of economics or finance, or equivalent work experience. Knowledge of econometrics is helpful but not required. It is strongly recommended that applicants have completed the online Financial Development and Financial Inclusion (FDFIx) course.

Course Description: This course, presented by the Institute for Capacity Development, explains the macroeconomic relevance of financial development and inclusion. Beginning with an analysis that defines the role of finance in the economy, the course reviews the theoretical and empirical literature on the impact of finance on macroeconomic performance and growth. It also addresses policies to encourage financial development (market-enabling policies) and limit its potentially destabilizing effects (market-harnessing policies). The course introduces financial inclusion as an integral dimension of financial development—a perspective that has only recently received proper attention because for many years the discussion instead centered on the concept and measurement of financial depth. The course reviews the indicators currently used to measure financial inclusion, its distinct macroeconomic impact, and the main policy strategies usually pursued.

Course Objectives: Upon completion of this course, participants should be able to: (i) Measure the degree of financial development and inclusion for a country or countries using a wide range of standard indicators; (ii) Identify the shortcomings of various indicators and recognize the possible need to collect more detailed microeconomic data; (iii) Use a simple analytical model to predict the likely outcomes of different policies on financial inclusion; (iv) Assess policy options and strategies for financial development and inclusion from a macroeconomic perspective by identifying potential tradeoffs and possible impediments; and (v) Formulate a strategy for policies to support financial development in a country, taking into account initial conditions and links between the financial sector and the macroeconomy. Delivered (FY23): Jan. 09-20, 2023 (English/French/Portuguese)

Expected (FY24) Mar. 11-22, 2024

Language: English/French/Portuguese Target Audience: Bank supervisors.

Qualifications: Participants should be familiar with basic banking regulation and supervisory procedures.

Course Description: This course, presented by the Monetary and Capital Markets Department, provides a comprehensive view of conceptual and operational issues related to bank regulation and supervision. The course covers elements of microand macroprudential supervision, including the Basel core principles, banking regulation developments, liquidity requirements, and stress testing. The course also offers discussions and exercises on concrete applications and approaches often used by supervisors. Exercises simulating supervisory routines and analysis complement the lectures. Participants are expected to provide their own perspectives on, and experience with, the issues covered in the course.

Course Objectives: Upon completion of this course, participants should be able to: (i) Identify and explain the main components of the prudential regulatory framework; (ii) Describe effective supervisory approaches and tools, and; (iii) Extract lessons from previous financial stability threats to prevent their recurrence.

Public Debt Sustainability and Debt Restructuring

Delivered (FY23):

Jan. 17–20, 2023 (English/French/Portuguese)

Expected (FY24) Jan. 29-Feb 02, 2024

Language: English/French/Portuguese **Target Audience:** The audience targeted consists of mid- to senior-level officials from Ministries of Finance, Central Banks, debt management units, and other interested government institutions.

Qualifications: Degree in economics. Participants should install necessary software ahead of the course to participate in the hands-on sessions.

Course Description: Provide an overview of the support available on the continent for countries embarking on sovereign debt restructuring operations. This would include a presentation of the African Development Banks, African Legal Support Facility (ALSF) and World Bank technical assistance.

Course Objectives: The capacity development service proposed will provide sub-Saharan African government officials with: an overview of tools for debt sustainability analysis; practices in sovereign debt management and the principles and frameworks for sovereign debt restructuring, including past country experiences and the role and mandate of the IMF as it relates to sovereign debt restructuring. The course also encourages peer learning.

Nowcasting

Delivered (FY23): Jan. 23-27, 2023 (English/French/ Portuguese)

Expected (FY24) Apr. 08-19, 2024

Language: English/French/Portuguese Target Audience: Bank supervisors.

Qualifications: Participants should be familiar with basic banking regulation and supervisory procedures.

Course Description: This course, presented by the Monetary and Capital Markets Department, provides a comprehensive view of conceptual and operational issues related to bank regulation and supervision. The course covers elements of microand macroprudential supervision, including the Basel core principles, banking regulation developments, liquidity requirements, and stress testing. The course also offers discussions and exercises on concrete applications and approaches often used by supervisors. Exercises simulating supervisory routines and analysis complement the lectures. Participants are expected to provide their own perspectives on, and experience with, the issues covered in the course.

Course Objectives: Upon completion of this course, participants should be able to: (i) Identify and explain the main components of the prudential regulatory framework; (ii) Describe effective supervisory approaches and tools, and; (iii) Extract lessons from previous financial stability threats to prevent their recurrence.

Gender Inequality and Macroeconomics

Delivered (FY23):

Jan. 30-Feb. 03, 2023 (English/French/Portuguese)

Expected (FY24) Jan 29-Feb 02, 2024

Language: English/French/ Portuguese **Target Audience:** Mid-level to senior officials from central banks, ministries of finance, and other government agencies tasked with the design and execution of gender-responsive policies.

Qualifications: Participants are expected to have a degree in economics or social sciences, or equivalent experience, and to be proficient in the use of Microsoft Excel. Applications from officials currently engaged in gender-responsive policy formulation and implementation, or those with a past background in these areas, will be given preference.

Course Description: This course provides an overview of the linkages between gender equality and macroeconomic variables; highlights the gender-unequal impact of COVID-19 and its possible macroeconomic consequences; stresses the importance of closing gender gaps for an inclusive, sustainable recovery; and discusses policies (including measures related to taxes, government expenditures, public financial management, and structural issues such as financial access) to address gender inequality. The delivery emphasizes active learning through a mix of facilitated break-out sessions, homework assignments, and presentations by participants. The goal is to help participants apply the knowledge and skills they have acquired to analyze the key gender-related challenges in their own country and formulate prioritized reform programs.

Course Objectives: Upon completion of this course, participants should be able to: (i) understand the links between gender equality and macroeconomics, including in terms of growth, inclusiveness, diversification, and sustainability; (ii)use key sources of gender-disaggregated data and relevant toolkits to assess countries' progress towards gender equality, including how this has been affected by the COVID-19 pandemic, and the impact of gender equality on macroeconomic performance; (iii) discuss key policies and measures to address gender inequality, including appropriate gender-budgeting practices; (iv) formulate prioritized reform programs to address gender inequality in their own country.

Monetary Policy Frameworks and Operations

Delivered (FY23):

Jan. 30-Feb. 03, 2023 Feb. 13-17, 2023 (English/French/Portuguese)

Expected (FY24) Jan. 22-Feb.09, 2024

Language: English/French/Portuguese **Target Audience:** officials from central banks who advise on or assist in implementing macroeconomic and financial policies.

Qualifications: Participants must have a degree (diploma) in economics or social sciences, or compatible professional experience, as well as familiarity with the Excel software program.

Course Description: This course on modernizing Monetary Policy Frameworks and Operations is presented by experts and policy practitioners from the International Monetary Fund (IMF). The program includes lectures on policy objectives and the role of monetary and exchange rate policy in economic policy making; monetary policy formulation and strategy; monetary policy implementation, including money market operations, liquidity forecasting, and liquidity management frameworks; money and financial market development; foreign exchange markets and intervention strategies; inflation analysis, and forecasting and the role and design of forecasting and policy analysis systems in policy making studies.

Course Objectives: After completing the course, delegates will be able to: (i) explain the objectives of monetary policy; (ii) understand the process of monetary policy formulation and strategy; (iii) describe the process of monetary policy implementation, including money market operations, liquidity forecasting, and liquidity management frameworks; and (iv) discuss the role and design of forecasting and policy analysis in monetary policymaking.

Inclusive Growth

Delivered (FY23): Feb. 06–17, 2023 (English/French/ Portuguese)

Expected (FY24) Jun. 26-Jul. 07, 2023

Language: English/French/Portuguese **Target Audience:** Mid-level to senior officials involved in economic and strategic planning; monitoring and evaluating policy strategies for reducing poverty and inequality; and promoting job creation.

Qualifications: Participants are expected to have a degree in economics or social sciences or equivalent experience.

Course Description: This course, presented by the IMF Institute for Capacity Development, is designed to increase participant's understanding of the concepts of

inclusive growth and give them analytical and operational tools to evaluate, measure, and monitor how macroeconomic policies can affect growth, poverty, inequality, and job creation. Lectures introduce the basic concepts of inclusive growth, with a special focus on long-term sustainability, and workshops offer participants an opportunity to apply the concepts and think about the design of inclusive growth strategies, drawing from country case studies.

Course Objectives: Upon completion of this course, participants should be able to: (i) Interpret measures of poverty and inequality; (ii) Analyze the role of macroeconomic policies in promoting growth and equality and reducing poverty; (iii) Identify obstacles to inclusive growth and prioritize reforms; and (iv) Design an inclusive growth strategy for their own country.

Financial Soundness Indicators

Delivered (FY23): Feb. 20-24, 2023 (English/French/Portuguese)

Expected (FY24) Mar. 18-22, 2024

Language: English/French/Portuguese **Target Audience:** officials at central banks and supervisory agencies for the financial sector who are involved in the collection, compilation, and analysis of financial soundness indicators.

Qualifications: Participants are expected to have a degree in economics or statistics, or equivalent experience.

Course Description: This course, presented by the Statistics Department, acquaints participants with the fundamentals of compiling and using financial soundness indicators (FSIs) in support of macroprudential analysis. The course covers methodological and technical issues in the construction of FSIs, as discussed in the 2019 Financial Soundness Indicators Compilation Guide (2019 FSI Guide). The course includes lectures and workshops on: institutional sectors; consolidation bases and adjustments for FSIs; regulatory framework for deposit takers; accounting principles and sectoral financial statements for FSIs; core and additional FSIs for deposit takers, other financial corporations, and other sectors; financial sector surveillance and FSIs; macroprudential analysis and FSIs. Lectures are complemented by handson exercises, where participants work in groups to resolve practical questions of classification of financial institutional units, construction of different reporting populations for FSIs according to different consolidation bases, calculation of Basel solvency and liquidity ratios, production of sectoral financial statements and FSIs for deposit takers and the use of FSIs for financial sector surveillance. The course introduces templates for use in the regular reporting of FSI data and metadata to the IMF and provides guidance in accessing and using the IMF database for FSI data and metadata.

Course Objectives: Upon completion of this course, participants should be able to: (i) Compile FSIs in accordance with the methodology of the 2019 FSI Guide, using source data obtained from sectoral financial statements and supervisory report forms; (ii) Calculate FSIs using different consolidation bases and interpret the different results obtained; (iii) Prepare or update FSI metadata, including information about key aspects of the conceptual framework used to prepare source data and the FSI compilation practices; and (iv) Analyze and interpret FSIs compiled for the financial sector and their use in financial sector supervision and macroprudential policy.

Safeguards Assessments of Central Banks

Delivered (FY23): Feb. 20-24, 2023 (English/French/Portuguese)

Expected (FY24) Feb. 19-23, 2024

Language: English/French/Portuguese **Target Audience:** Central Bank officials serving on governance and oversight bodies, and/or senior central bank staff responsible for accounting, financial reporting, auditing, risk management, internal control, legal, or reserve management operations.

Qualifications: University or postgraduate degree in accounting, business, economics, finance, or law, or have earned professional certifications in auditing (chartered or certified public accountants, internal auditors, information systems auditors) or finance (certified financial analysts).

Course Description: Designed to give central bank officials interactive exposure to the IMF safeguards assessment methodology. It has a special focus on central bank governance and highlights the importance of independent oversight, transparency and accountability for improving financial safeguards. It also provides a forum for central bank staff to exchange views on their experiences in reinforcing safeguards and governance frameworks and dealing with emerging issues. The course incorporates interactive lectures and discussions, workshops, and case studies addressing crucial assessment areas, especially external and internal audit mechanisms, financial reporting, the system of internal controls, management of international reserves, and reporting of monetary data to the IMF. The course also reviews the concepts underlying autonomy and good governance in central bank legislation.

Course Objectives: Upon completion of this course, participants should be able to: (i) Assess the strengths and vulnerabilities of their central banks' safeguards and governance frameworks; (ii) Identify specific steps to improve financial safeguards; (iii) Use leading practices for central banks in the areas of good governance, central bank autonomy, accountability, and transparency; and (iv) Describe and explain the requirements of the IMF safeguards policy and the importance of implementing safeguards recommendations

Thinking through Central Bank Digital Currency

Delivered (FY23):

Feb. 21-23, 2023(English/French /Portuguese) Apr. 17-21, 2023 (English/French /Portuguese)

Expected (FY24)

Jun. 26-30, 2023 Feb. 12-16, 2024 **Target Audience:** Mid- to senior-level officials working in the payment, legal, technology, monetary policy, and financial stability departments at the central bank and in positions with similar responsibilities.

Qualifications: Participants should have experience in the operations and/or oversight in one or more of the following areas: payments, legal, technology, monetary policy, and financial stability.

Language: English/French /Portuguese **Course Description:** This course, presented by the IMF's Monetary and Capital Markets Department, aims to provide a framework for balancing pros and cons of CBDC issuance and guiding design options. This course focuses on the high-level CBDC decision-making and project management process. The course is designed to be interactive by using a combination of lectures, case studies/simulations, and panel discussions. Lectures focus on the CBDC decision-making process that should be viewed as dynamic and iterative with multiple feedback loops to gradually evaluate the relevance of CBDC. The self-assessment exercises are based on systematic procedures and cover use cases, pain points, requirements, solution, feasibility, proof of concepts, and pilots. Participants, after gaining a basic understanding of the decision-making process, apply them to a hypothetical country to understand thoroughly the problem to be solved and the full array of solutions. After the hands-on self-assessment experience, results are discussed through group presentations and de-briefings. (Note: The course may be subject to further changes to accommodate remote delivery).

Course Objectives: Discuss whether to issue retail CBDC and, if so, incorporate design features that support public policy objectives and ensure an efficient, resilient, and competitive payment system.

Fintech Market Development and Policy Implications

Delivered (FY23):

Feb. 27-Mar. 03, 2023(English/French /Portuguese)

Expected (FY24) Dec. 04-08, 2023

Language: English/French /Portuguese **Target Audience:** Mid-level to senior officials from the central bank and other government agencies dealing with regulation of the financial sector. Preference is given to applicants working on issues directly related to financial development and inclusion, as well as supervision and regulation of new financial technologies.

Qualifications: Participants are expected to have an advanced degree in economics or finance or equivalent work experience. It is strongly recommended that applicants first complete the Financial Sector Policies (FSP) course.

Course Description: This course, presented by the IMF Institute for Capacity Development (ICD), is designed to give participants a foundation in understanding new financial technologies (Fintech) and the associated supervisory and regulatory issues. After an overview of the source and nature of Fintech as well as general regulatory principles, the course will focus on three Fintech areas that are rapidly developing in recent years: Fintech payments, Fintech funding, cryptocurrencies and decentralized finance, discuss risks and concerns arising from Fintech developments in these areas, and explore possible regulatory responses. Participants are expected to prepare final presentations on Fintech developments and regulations in their home countries.

Course Objectives: Upon completion of this course, participants should be able to: (i) Define and understand fundamental Fintech concepts; (ii) Explain the economic rationale for various Fintech tools and their implications for financial service industry; (iii) Identify key risks and regulatory concerns over financial stability, financial integrity, security, consumer protection, and other aspects; and (iv) Recognize international regulatory responses to Fintech developments. Delivered (FY23): Feb. 27-Mar 10, 2023 (English/French/Portuguese)

Expected (FY24) Feb 12-23, 2024

Language: English/French /Portuguese **Target Audience:** Mid-level to senior officials from central banks, ministries of finance, and other government agencies tasked with the design and execution of policies in resource-rich countries (RRCs).

Qualifications: Participants are expected to have an advanced degree in economics or equivalent experience and be proficient in the use of Microsoft Excel. It is strongly recommended that applicants have completed the online Macroeconomic Management in Resource-Rich Countries (MRCx) course.

Course Description: This course, presented by the Institute for Capacity Development, discusses macroeconomic policy issues and challenges faced by RRCs. The course provides participants with (i) an understanding of the macroeconomics of growth and diversification; (ii) managing fiscal policy; (iii) macroeconomic policy coordination; and (iv) managing public-sector assets in RRCs. The course incorporates lectures, hands-on workshops, debates, and case studies.

Course Objectives: Upon completion of this course, participants should be able to: (i) Analyze economic performance in resource-rich countries, including in terms of growth, inclusiveness, diversification, and sustainability; (ii) Design appropriate fiscal frameworks, applying suitable fiscal benchmarks to determine whether to consume, save, or invest the proceeds from the sale of natural resources; (iii) Identify the appropriate macroeconomic policy responses to commodity price shocks, and;(iv) Design policies to promote greater transparency in the management of natural resources, including in terms of the appropriate institutional structures for sovereign wealth funds.

Building Institutions to fight Corruption in Sub Saharan Africa

Delivered (FY23):

Mar. 13-20, 2023 (English/French/Portuguese)

Expected (FY24) Mar. 11-15, 2024

Language: English/French/Portuguese **Target Audience:** Mid-to senior level qualified professionals with several years of experience of policy making and/or working on addressing vulnerabilities to corruption in the public financial management (PFM) cycle.

Course Description and objectives: The training presented a detailed road map to identify and address vulnerabilities to corruption in the PFM cycle (including systems and processes for revenue and expenditure management) as well as indicators and red flags to alert policy makers and oversight agencies of possible challenges and weaknesses, and the macro-fiscal implications. The course included case studies from the SSA region and propose potential reforms. In particular, it will promote an understanding of the legal instruments, mechanisms, and strategies that need to be in place to both prevent and prosecute corruption. Participants will learned about the need for strong rule of law and how it relates to corruption. Finally, the training provided insights on anti-money laundering mechanisms to support the detection, tracing, confiscation and return, where appropriate, of corruption proceeds, and discuss the mechanisms of international cooperation designed to fight corruption and illicit financial flows.

Delivered (FY23): Mar. 20-24, 2023 (English/French/Portuguese)

Expected (FY24) Mar. 11-15, 2024

Language: English/French/Portuguese **Target Audience:** Mid- to senior-level officials working in the payment systems policy, oversight/supervision or operations departments of central banks and in positions with similar responsibilities.

Qualifications: Participants should have experience in the operations and/or oversight of financial market infrastructures (FMI), such as payment systems, securities settlement systems, and central securities depositories.

Course Description: This course, presented by the IMF's Monetary and Capital Markets Department, focuses on the Principles for Financial Market Infrastructures (PFMI), which aim to enhance safety and efficiency in payments, clearing, settlement, and recording arrangements, and more broadly, to limit systemic risk and foster transparency and financial stability. The course is designed to be interactive by using a combination of lectures, case studies, self-assessment exercises, and group discussions. Lectures focus on the 24 principles and 5 responsibilities for authorities under the PFMI, the Disclosure Framework, and Assessment Methodology, and emerging issues on cyber resiliency, distributed ledger technology, stablecoin arrangements, and digital innovations. Mini-case studies and polls on compliance levels of FMIs and authorities' responsibilities would be used after each lecture to reinforce participants' understanding of the standards. These case studies and self-assessment exercises would be able to exchange views during the sessions.

Course Objectives: Upon completion of this course, participants should be able to: (i) Establish the required level of proficiency of the PFMI; (ii) Apply hands-on experience with self-assessments of FMIs against international standards; (iii) Identify issues of concern, gaps, or shortcomings in compliance, and the recommended actions; and (iv) Recognize recent developments, particularly from cyber risk, distributed ledger technologies, stable coin arrangements, and their impact on FMIs, regulation, and financial stability.

Bank Restructuring and Resolution

Delivered (FY23): Mar. 27- 31, 2023 (English/French/Portuguese)

Not planned to be delivered in FY24

Target Audience: Mid-level to senior officials in central banks, regulators, supervisory authorities, ministries of finance, deposit insurance funds, and other agencies with responsibility for bank supervision, bank resolution, and the operation of financial safety nets. Participants should have a degree in economics, finance, accounting, or equivalent experience.

Qualifications: Participants are expected to have experience in bank supervision, bank resolution (policy issues or operational experience) and/or depositor protection.

Course Description: This one-week virtual course, presented by the Monetary and Capital Markets Department, provides a comprehensive overview of conceptual and operational issues related to restructuring and resolution of weak banks. Among the topics discussed during the course are: identification and supervision of weak banks: common causes of banking problems and how to identify them, supervisory approaches for dealing with weak banks, and techniques for quantifying systemic banking problems (asset quality reviews and stress tests); crisis preparedness: building blocks of effective resolution regimes, guided by the Financial Stability Board's Key Attributes of Effective Resolution Regimes; recovery and resolution planning; initiatives to test operational readiness; and the role of deposit insurance and depositor preference; crisis containment: actions to contain emerging crises and reestablish public confidence, such as emergency liquidity support, asset and liability guarantees, and exceptional administrative measures to stop persistent liquidity outflows; bank restructuring and resolution: early intervention measures; diagnosis, triage, and loss recognition; winding down nonviable banks; stabilization options to achieve continuity of systemically important functions; policy considerations and instruments for public capital support; governance of the restructuring process; dealing with impaired assets: supervisory policies and strategies for the reduction of nonperforming loans; role of asset management companies.

Course Objectives: Upon completion of this course, participants should be able to: (i) Explain the building blocks of crisis preparedness and management; (ii) Identify weak banks and devise strategies for dealing with them; (iii) Assess their national bank resolution frameworks against international good practice; and (iv) Design credible strategies for systemic bank restructuring and resolution. Identify and compare options for dealing with distressed assets.

Legal Aspects of International Financial Institutions

Delivered (FY23):

Apr. 10-14, 2023 (English/French/Portuguese)

Expected (FY24) Feb. 26-Mar 01, 2024

Language: English/French/Portuguese **Target Audience:** Mid- to senior-level officials working in the payment systems policy, oversight/supervision or operations departments of central banks and in positions with similar responsibilities.

Qualifications: Participants should have experience in the operations and/or oversight of financial market infrastructures (FMI), such as payment systems, securities settlement systems, and central securities depositories.

Course Description: This course, presented by the IMF's Monetary and Capital Markets Department, focuses on the Principles for Financial Market Infrastructures (PFMI), which aim to enhance safety and efficiency in payments, clearing, settlement, and recording arrangements, and more broadly, to limit systemic risk and foster transparency and financial stability. The course is designed to be interactive by using a combination of lectures, case studies, self-assessment exercises, and group discussions. Lectures focus on the 24 principles and 5 responsibilities for authorities under the PFMI, the Disclosure Framework, and Assessment Methodology, and emerging issues on cyber resiliency, distributed ledger technology, stablecoin arrangements, and digital innovations. Mini-case

studies and polls on compliance levels of FMIs and authorities' responsibilities would be used after each lecture to reinforce participants' understanding of the standards. These case studies and self-assessment exercises would be based on targeted principles and responsibilities, and participants would be able to exchange views during the sessions.

Course Objectives: Upon completion of this course, participants should be able to: (i) Establish the required level of proficiency of the PFMI; (ii) Apply hands-on experience with self-assessments of FMIs against international standards; (iii) Identify issues of concern, gaps, or shortcomings in compliance, and the recommended actions; and (iv) Recognize recent developments, particularly from cyber risk, distributed ledger technologies, stable coin arrangements, and their impact on FMIs, regulation, and financial stability.

Fiscal Sustainability

Delivered (FY23): Apr. 24-May 05, 2023 (English/French/Portuguese)

Expected (FY24) Feb. 19-Mar 01, 2024

Language: English/French/Portuguese **Target Audience:** Junior to senior officials with some intermediate fiscal background who are interested in understanding and applying fiscal sustainability analysis and how it may relate to the country-specific macro-fiscal environment.

Qualifications: Participants are expected to have a degree in economics or equivalent work experience and some familiarity with using spreadsheets.

Course Description: This course, presented by the Institute for Capacity Development, looks at fiscal sustainability as a requirement for macroeconomic stability and sustainable and inclusive long-term growth. It provides a thorough overview of how to assess fiscal sustainability from a policy and tools perspective. The course also discusses long-term fiscal pressures as well as fiscal risks and the early warning indicators used by the IMF and covers debt management strategies. Special attention is given to fiscal crises and the subsequent fiscal adjustments.

Course Objectives: Upon completion of this course, participants should be able to: (i) Describe why fiscal sustainability is central to macroeconomic stability and sustainable growth; (ii) Apply effective concepts, definitions, and techniques for analyzing fiscal sustainability; (iii) Identify fiscal vulnerabilities, distinguishing between near-term risks and long-term pressures; (iv) Analyze crisis and fiscal adjustment cases; (v) Differentiate between various debt sustainability analysis (DSA) frameworks, and; (vi) Prepare a DSA for a country with access to financial markets or for a low-income country.

Balance Sheet Approach

Delivered (FY23): Apr. 24-28, 2023(English/French)

Expected (FY24) Mar. 04-08, 2024

Language: English/French/Portuguese **Target Audience:** Officials at central banks, ministry of finance and other agencies in charge of: compiling monetary and financial statistics, government finance/debt statistics, and external sector statistics; and/or overseeing macro-financial analysis.

Qualifications: Participants should have a degree in economics or statistics, or equivalent experience.

Course Description: IMF Statistics Department (STA) has developed a user-friendly tool to automatically combine monetary, government and balance of payment data reported to STA to create a distribution of claims and liabilities on a from-whom-to-whom basis. Once the matrix is generated, country officials would be able to use the Balance Sheet Approach (BSA) analysis to focus on overall balance sheet linkages and identify specific exposures and vulnerabilities such as excessive reliance in external funding, leverage buildup in the corporate sector, and overreliance on the banking sector for sovereign debt placement—an extremely useful tool for macro-financial analysis.

Course Objectives: Upon completion of this course, participants should be able to: Learn how to use the BSA matrix information for the identification of balance sheets imbalances, exposures, and risks to shocks such as sudden capital outflows or sharp exchange rate depreciation. Review the source data used for preparing the BSA matrix and identify critical data gaps for their respective countries.

High-Frequency Indicators of Economic Activity/ QNA Introductory course

Delivered (FY23): Apr. 24-28, 2023(English)

Expected (FY24) Nov. 27-Dec. 01, 2023

Language: English/French/Portuguese **Course Description:** This course prepares participants to compile QNA and/or HFIEAs by providing them with a thorough understanding of the concepts, source data, and compilation techniques used for producing these datasets. The course covers both theoretical and practical compilation issues. It introduces participants to benchmarking, seasonal adjustment techniques, and explains the application of these techniques to time series data. Participants will learn how to identify and assess available data sources for compiling QNA and HFIEAs; use related real-time series databases to assess the quality of QNA and HFIEAs; and implement a suitable revisions policy. Participants are expected to have a degree in economics or statistics or equivalent experience.

Course Objectives: The course will be conducted under the project on Addressing Data Needs and Quality Concerns – Real Sector Statistics financed by the <u>Data for</u> <u>Decisions (D4D) Fund</u>. The D4D Fund is a multi-partner initiative focused on supporting beneficiary countries to tackle challenging data demands and which, among other things, aims to address data gaps and weaknesses in the compilation and dissemination of HFIs.

Selected Issues in Regulation and Supervision of Fintech

Delivered (FY23): Dec. 05-09, 2022 (English/French/Portuguese)

Expected (FY24) Oct. 30-Nov 02, 2023

Language: English/French/Portuguese **Target Audience:** This course, presented by the Monetary and Capital Markets Department, explains selected issues related to regulation and supervision of fintech activities and entities. The course covers recent developments of relevant international standards as well as other international best practices. The presentations are also built on case studies to enhance the effectiveness of the course. Participants are invited (and should be prepared) to share their own experiences and views on this topic.

Qualifications: Financial regulators and supervisors responsible for monitoring, regulating and supervising fintech activities and entities.

Course Description: Participants are expected to have regulatory and supervisory experience at least in one financial sector (such as banking, securities or insurance).

Course Objectives: Upon completion of this course, participants should be able to: (i) Monitor relevant fintech development in its own jurisdiction and abroad; and (ii) Identify and handle regulatory and supervisory challenges related to fintech activities and entities.

Strengthening Fiscal Institutions and Managing Fiscal Risks

Not delivered in FY23

Expected (FY24) Sep. 04-08, 2023

Language: English/French/Portuguese **Target Audience:** Mid-level to senior officials in ministries of finance, treasuries, debt management offices, ministries of economy, general accounting offices, and financial planning divisions in line ministries.

Qualifications: Participants should have significant experience in fiscal policy, macroeconomics, management of fiscal risks, treasury management, or budgeting.

Course Description: This course, presented by the IMF Fiscal Affairs Department, examines the role of fiscal institutions in identification and management of fiscal risks. It discusses key institutions that help governments better understand the types, scale, and probability that the risks confronting them will materialize and explores how governments can make the necessary institutional arrangements to mitigate many of the risks. It also examines the extent to which identification and quantification of risks can help promote fiscal transparency. The course will also discuss the Fiscal Transparency Code, Fiscal Transparency Evaluation, and Fiscal Transparency Manual and recent IMF research on identification and management of fiscal risks. The course will also present the Public-Private-Partnerships Fiscal Risk Assessment Model (PFRAM 2.0) develop by IMF-WB to help countries to understand, assess, and quantify the costs and risks arising from PPP projects.

Course Objectives: Upon completion of this course, participants should be able to: (i) Describe, explain, and illustrate the main fiscal risks and contingent liabilities related to formulation of fiscal policies; (ii) Describe the role of the main fiscal institutions in managing fiscal risks; (iii) Identify the main fiscal risks a country may face; (iv) Prioritize and assess the relevance of each type of fiscal risk; (v)Calculate the impact of the main macroeconomic and other fiscal risks; and (vi)Prepare a statement of the main fiscal risks. Not delivered in FY23 as it is a new course.

Expected (FY24) Jul. 10-14, 2023

Language: English/French/Portuguese **Target Audience:** Mid-level to senior officials at ministries of finance, other ministries, and government agencies involved in setting fuel prices or fuel subsidy policy.

Qualifications: Participants are expected to have a degree in economics or a related field.

Course Description: This course, presented by the Fiscal Affairs Department, explores recent developments in subsidy spending on fuel products, their macroeconomic impact, and their social implications. Building on country-specific case studies, the course elaborates on key elements of successful reforms, such as measures to protect low-income groups adversely affected by lower subsidies, implementing an automatic pricing mechanism, and designing an effective communication strategy. Participants may be asked to make presentations on their own country's experience in setting fuel prices and reforming subsidies.

Course Objectives: Upon completion of this course, participants should be able to: (i) Explain the different rationales for energy subsidies and identify possible barriers to the reform of fuel subsidies; (ii) Estimate the magnitude of fuel subsidies; (iii) Evaluate the distributional implication of fuel subsidies and their reform; and (iv) Design an effective reform strategy drawing on lessons from country experiences with reform.

Fiscal Policy Analysis

Not delivered in FY23

Expected (FY24) Jul. 31-Aug 11, 2023

Language: English/French/Portuguese **Target Audience:** Junior to senior officials interested in understanding fiscal policy and its macroeconomic implications.

Qualifications: Participants are expected to have taken undergraduate courses in macroeconomics or have equivalent experience and have a basic background in microeconomics and econometrics. It is strongly recommended that applicants have completed the Financial Programming and Policies (FPP) course.

Course Description: This course, presented by the Institute for Capacity Development, provides an overview of the concepts and techniques used to analyze how fiscal policy can help ensure macroeconomic stability and sustainable long-term growth. This hands-on course is built around the core macrofiscal topics needed to analyze fiscal policy. The learning units include general empirical findings, Microsoft Excel-based workshops, case studies, and selected topics of regional interest. The course will be of interest to officials who wish to better understand how fiscal policy can affect the economy and the related tools of analysis.

Course Objectives: Upon completion of this course, participants should be able to: (i) Use fiscal policy to attain key government objectives: macro-stability, equity and efficiency, and sustainable long-term growth; (ii) Use the tools and techniques acquired to assess the country's fiscal stance, fiscal multipliers, and debt sustainability; and (iii) Assess the key elements of tax and expenditure policy. Macro-relevant Environment and Climate Change Statistics (Introductory)

Not delivered in FY23 as it is a new course.

Expected (FY24) Oct. 02-06, 2023

Language: English/French/Portuguese **Target Audience:** Officials from National Statistics Agencies, Ministries of Finance, Planning and Environment, Central Banks and other agencies, who are responsible for compiling environment and/or climate change related indicators.

Qualifications: Participants are expected to have a degree in economics or statistics; with experience in the compilation of environment and climate change statistics.

Course Description: This in-person, two-week course, conducted by the IMF Statistics Department, will familiarize participants with the sources and methods to develop macroeconomic relevant climate change-related indicators that can inform economic and financial policies. The participants gain an understanding of a) environmental accounting concepts; b) how to assess global/open-source datasets that can be used for the compilation; and c) the different approaches and methodologies used to estimate the indicators. The course consists of a series of lectures, workshops, and plenary discussions on country practices describing the methods for compiling environmental and climate change statistics, including data sources. Participants will have the opportunity to discuss compilation challenges they have encountered and gain insights into the analytical uses of the environmental and climate change statistics. The statistics covered include Environmental revenues and expenditures, Natural Resource Accounts, Physical and Transition risk indicators, Air Emission Accounts and Sustainable Finance indicators.

Course Objectives: Upon completion of this course, participants should be able to: (i) Provide an overview of the concepts and classifications used in environmental accounting; (ii) Provide an overview of the data and type of indicators that can be used to help understand the economic and financial implications of climate change; (iii) Identify data sources and understand the compilation methods of key macroeconomic relevant environmental and climate change statistics; and (iv) Identify the ways in which these indicators can be used to develop economic policies aimed to mitigate and/or adapt to climate change.

Tax Policy and Administration: Theory and Practice

Not delivered in FY23.

Expected (FY24) Nov. 27-Dec. 01, 2023

Language: English/French/Portuguese **Target Audience:** Senior officials from ministries of finance and tax administrations whose responsibilities include advising ministers on tax policy issues or managing tax administration. Their duties are likely to include policy analysis and evaluation; drafting policy proposals; drafting tax laws; and in tax administrations managing organizational issues, strategic planning, information technology, and other major operational functions.

Qualifications: Participants involved in policy areas are expected to have a degree in economics, law, or a related field, and experience in producing analytical reports. Participants involved in tax administration areas are expected to be senior managers from the top two levels of their agency.

Course Description: This course, presented by the Fiscal Affairs Department, is designed to broaden participants' knowledge of the main challenges governments face in designing, administering, and monitoring of a modern tax system. It briefly outlines the theoretical underpinnings of tax policymaking and discusses in detail its practice and implementation with an emphasis on the region the course is directed to. Participants are encouraged to share their experiences in developing strategies to improve their tax systems and how they are implemented and administered. Through lectures, Q&A sessions and workshops, the course: Provides an overview of policy design principles and their implications for tax administration—establishing linkages between tax policy and administration and showing how functions feed into one another; Reviews design issues for major taxes that form modern tax systems (e.g., broad-based consumption and income taxes, property taxes, excises, and small business tax regimes) and discusses approaches to tax policymaking in specific economic and institutional settings, such as resource-rich countries, fragile countries, and countries in economic blocs/customs unions, international taxation (e.g., taxation of the digital economy); Discusses the organization and operations of tax administrations and the management of tax compliance, drawing on experiences within and beyond the region; Gives an overview of emerging and topical issues in tax policy and administration and their implications for tax systems in each region.

Course Objectives: Upon completion of this course, participants should be able to: (i) Summarize key tax policy design principles and their implications for tax administrations, such as how to link tax policy and tax administration; how functions feed into one another; and how design principles may differ in different economic settings; (ii) Identify the core elements of the major taxes in modern tax systems, such as broad-based consumption and income taxes, property taxes, or small business tax regimes; (iii) Recognize the impact and consequences of specific policies usually in place in some countries (reduced rates, exemptions, tax incentives, delay in refund tax credits and restrictions to input tax deductions in the VAT or expenses in the CIT, etc.); (iv) Identify the main problems affecting international taxation and the tools to reduce them (transfer pricing regulations, exchange of information among countries, etc.); (v) Describe and analyze the organization and core functions of modern tax administrations, and the key challenges and approaches to managing tax compliance; (vi) Summarize common barriers and approaches to tax system reform, including the formulation of a Medium-Term Revenue Strategy (MTRS); (vii) Explain new tools for the assessment and analyses of a tax system, including the Tax Administration Diagnostic Assessment Tool (TADAT); and (viii) Revenue Administration Gap Analysis Program (RA-GAP), Tax Expenditure Assessment Tool, International Survey on Revenue Administration (ISORA), etc.

Not delivered in FY23 as it is a new
course.Target Audience: Mid-level to senior officials at supervisory agencies and central
banks.Expected (FY24)
Dec. 11-15, 2023Qualifications: Participants are expected to have a degree in economics or a related
field and experience supervising financial institutionsLanguage:
English/French/PortugueseCourse Description: The course discusses the latest developments and emerging
practices on climate related risks supervision. The primary focus is on the Basel

How to incorporate Climate Risk into the Regulatory and Supervisory Framework

Committee for Banking Supervision (BCBS) standards which are complemented by country examples and case studies. The final goal is to provide guidance on concrete steps to incorporate climate related risks into the prudential framework. The course also covers the guides issued by the Network for Greening the Financial System (NGFS) and the disclosure standards developed by the International Sustainability Standards Board (ISSB) to comprehensively examine the issues which need to be reflected upon by supervisors when developing their expectations toward banks and supervisory processes and tools. Participants may be asked to present the approach towards climate risk that have been adopted in their countries.

Course Objectives: Upon completion of this course, participants should be able to: (i) Understand how climate change impacts financial institutions and the main channels of financial risks; (ii) Explain essential areas of climate related risk regulation, including governance, risk management and disclosure requirements; (iii) Prepare data surveys to banks and establish reporting frameworks; (iv) Lead discussions with banks on climate related risks and reflect these discussions in the supervisory process; and (v) Adjust supervisory tools and approaches to cover climate related risks, including the frameworks for risk-based supervision.

Compilation of Balance of Payments Statistics

Not delivered in FY23.

Expected (FY24) Feb. 05-09, 2024

Language: English/French/Portuguese **Target Audience:** Officials whose main responsibility is to compile source data and to produce balance of payments statistics.

Qualifications: Participants should have a degree in economics, statistics, or equivalent experience.

Course Description: This course, presented by the IMF's Statistics Department, provides practical advice on the compilation and dissemination of balance of payments statistics based on the 2014 BPM6 Compilation Guide. The purpose of the course is to discuss the specifics of implementation of the BPM6 conceptual framework. The course consists of a series of discussions on the various compilation methods for the preparation of the international accounts. Lectures, class discussions, and workshop exercises focus on the complex methodological and compilation issues related to specific components and on issues that cut across several macroeconomic accounts. Participants will have the opportunity to discuss problems encountered in their work in compiling external sector statistics in their countries.

Course Objectives: Upon completion of this course, participants should be able to: (i) improve their knowledge on compilation and dissemination of balance of payments data according to the best international practices; (ii)identify potential new data sources to be used to improve compilation ; (iii) apply appropriate statistical techniques to deal with complex methodological and compilation issues; (iv) learn best regional practices via exchange of experiences; and (v) discuss analytical use of the balance of payments statistics.

Exchange Rate Policy

Not delivered in FY23.

Expected (FY24) Mar. 18-29, 2024

Language: English/French/Portuguese **Target Audience:** Junior to mid-level officials who work with exchange rate policy and analysis.

Qualifications: Participants are expected to have an advanced degree in economics or equivalent professional experience and be comfortable with Microsoft Excel and Excel-based applications. Before taking this course, it is recommended that applicants take either the Financial Programming and Policies (FPP) or the Macroeconomic Diagnostics (MDS) course. Participants are expected to also have a working knowledge of Word, Excel, PowerPoint, and EViews.

Course Description: This course, presented by the Institute for Capacity Development, gives a comprehensive overview of exchange rate analysis and policy. Topics covered include: Key exchange rate concepts (real, nominal, bilateral, multilateral, spot, forward). Arbitrage and exchange rate conditions (uncovered interest rate parity, law of one price, purchasing power parity (PPP), relative PPP). Real exchange rate equilibrium; role of the (real) exchange rate in achieving internal and external balance; adjustment to overall equilibrium under floating and fixed exchange rate regimes. Link between the real exchange rate and growth; exchange rate growth strategies (undervaluation, Washington Consensus); the Balassa-Samuelson effect. Exchange rate regimes (taxonomy, choice of regime; benefits and costs of floating; the policy mix: impossible trinity; exchange rate regimes in historical context). Exchange rate policy and the policy mix (monetary policy independence; overvaluation; external adjustment; exchange rate volatility and financial stability; exchange rate regime and trade integration; nominal anchor; fiscal policy; capital controls). Practical Problems of Exchange Rate Policy in Developing and Emerging Market Economies (e.g., concerns of excessive exchange rate volatility; de jure vs. de facto regimes; competitiveness, price stability; exchangerate pass-through; dollarization and currency mismatches; political economy of exchange rates; implementation of exchange rate policies; targets and instruments). Presentation of country cases. Transitions from rigid to flexible exchange rates regimes (motives; speed of transition; supporting elements: deep and liquid domestic FX markets, setting and regulation of derivatives markets, coherent intervention policy, choice of nominal anchor; transition sequence). FX interventions (sterilized and non-sterilized FX interventions; impact on monetary policy; motives for intervention; instruments used for intervention; channels and effectiveness of FX interventions; tactics of FX interventions; foreign exchange intervention communication policy, rules vs. discretion). Currency crisis (causes, role of macroeconomic and prudential policies). International reserve adequacy (ARA) metric. External Balance Assessment (EBA). Early warning system.

Course Objectives: Upon completion of this course, participants should be able to: (i) Assess whether FX reserves are adequate using standard and new indicators of reserve adequacy; (ii) Assess the effectiveness of interventions in the FX market, using case studies of interventions; (iii) Measure the degree of real exchange rate misalignment using different models and methods, including the EBA; (iv) Construct systems for early warning of currency crises using data on nominal exchange rates and international reserves; (v) Estimate the probability of experiencing a currency crisis using panel data econometric techniques; (vi) Describe the exchange rate regime choice and how country-specific features could influence the choice; (vii) Identify policy inconsistencies that may lead to currency crises; and (viii) Identify policy measures to prevent them.

Projecting Public Debt and Fiscal Adjustment Paths

Not delivered in FY23.	Target Audience: Officials from AfDB
Expected (FY24)	Qualifications: It is strongly recommended that participants have some knowledge
Apr. 01-12, 2024	of economics and basic Excel skills. It is essential that a participant has access to a computer running the Google Chrome web browser, Excel and a reliable Internet
Language:	
English/French/Portuguese	connection (ideally with a data rate of at least 5Mbps).
	Course Description: This course is to understand how public debt is expected to
	change over time and assess fiscal adjustment paths to achieve a public debt target.
	Course Objectives: Upon completion of this course, participants should be able to:
	(i) Compute public debt dynamics (i.e., the evolution of public debt over time) under
	a baseline and alternative scenarios; (ii) Identify the main drivers of public debt
	changes; and (iii) Compute and assess fiscal adjustment measures to achieve a public
	debt target.